SabMag/VFR List Microfiche & Manuals Electronic Reader Project

The microfiche and manuals contained herein are provided as a service to the Internet mailing-list community for non-commercial use only. No warranties, express or implied, are given for the accuracy of this material. All materials contained on this CD are in Adobe Portable Document Format (PDF). You may freely copy this information provided it is used in its entirety and includes this message. The free Adobe Acrobat Reader® for each of the supported computer platforms is included to allow reading. Separate license agreements are provided for this software by Adobe and included in the installation package.

Back to Index

Continue To next page

HONDA

PARTS CATALOG

VF750F '83 V45 Interceptor VF750F '84 750 Interceptor

11:620

AMERICAN HONDA MOTOR CO., INC.

IC AMPRICAN HOT DA MOTOR LO INT 1491

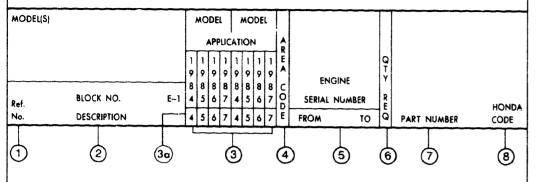
TABLE OF CONTENTS		
HOW TO USE THIS CATALOG	1-A 2	11
SERIAL NUMBERS	1-A 3	١V
CONSTRUCTION OF VEHICLE IDENTIFICATION NUMBER (V.I.N)	1-A 3	۷
COLOR TABLES	1-A 4	VI
MANUALS	1-A 6	X
SPECIFICATIONS	l-A 7	Xil
BULK HOSE	1 A 9	XVI
COMMONLY REQUIRED REPLACEMENT PARTS	1 A 10	XVIII
CONTENTS BY PAGE NO. SEQUENCE	1-A 11	XX
PART GROUPS		
ENGINE GROUP	1-B 1	2
FRAME GROUP	1-D 1	50
INDEX		
PART NUMBER INDEX	1-H 1	128
DESCRIPTION INDEX	1-1 1	140

GRID

HOW TO USE THIS CATALOG

This parts catalog is to be used when ordering replacement parts for the model (s) specified on the microfiche title strip.

CATALOG PAGE BREAKDOWN



 Ref No.- Reterence number corresponding with the reterence numbers on the illustrations. *

- All illustrations are representative only and do not nescessarily correspond exactly to the actual part "NI" signifies the part is not illustrated.
- 2. DESCRIPTION-Describes the part for the related part number

Abbrevia	r.ons
ASSY	Assemb

ASSY	Assembiy	MPH	Milles Per Hou
COMP	Complete	L (100L)	- Link (100 Links)
R.	Right	A.C	- Alternating
			Current
l.	Left	DC	- Direct Current
STD	Standard	IN	- Inlet
MM	M Simeter	EX	- Exhaust
G	Gram	FR	 Front
1 '221'	Tooth	RR	- Rear
Ċ.	Ampere	HEX	- Hexagonal
¥	Volt	A.M.	- Attaching Mark
W	- Watt	TM	Transcript Mark
K PH	Kiometer Per	C.D.I	- Capacitive
	Hour		Discharge
			Ignition

Decision for 'R' or 'L'.

 $^{\circ}R^{\circ}$ or $^{\circ}L$ in the description of a part stands for the Right hand side on the left hand side which is decided by the farward direction of travel of the vehicle.

 Model Application-Model application for the various models listed within the catalog. Single model applications will not require this section. **Model Ynar Guide** – A guide to the part application (prior to 1976 the guide reference is the model designation i.e. K0, K1 etc.. For 1976 and above the guide reference is the last digit of the model year i.e. 1976 = 6; 1977 = 7; 1985 = 5 etc..). Other unique designations may be used in catalogs listing different models.

- 4. AREA CODE-Area codes for parts that are unique to a particular area. Area codes are defined in the Serial Number application chart when applicable. This column will not be used in catalogs which do not include unique area codes.
- 5. SERIAL NUMBER-Applies to Engine or Frame serial numbers depending on the section.

The serial number of the vehicle (frame, engine, carburetor) should be checked prior to orderine, parts for a specific unit. In cases where a part has been modified, the serial number of the vehicle bearing the modification is listed in the 'SERIAL NUMBER' column.

The modification parts are controlled by each pertinent serial number below:

Engine serial number - Engine group parts (Block numbers beginning with "E").

Carburetor identification number - Carburetor compone.* ports.

Frame serial numbers - Frame group parts (Block numbers beginning with 'F').

HOW TO USE THIS CATALOG

Serial number application chart and Serial number locations are provided.

Note: Sume models may be controlled by one serial number only.

- 6. QTY REQ-Quantity required per unit as specified.
- A. 'AR' in place of the quantity indicates AS RE-QUIRED
- B. () Parenthesis in the quantity required column indicates 'optional', (only the open parenthe is will appear if the quantity required is over \$).
- 7. PART NUMBER-Part number corresponding to the reference numbers and application. Several part numbers may be listed under one {1} reference number. For your convenience the current supersode chain, as of print date, has been listed for you. Supersede chains are subject to change without notice.

MAKE-UP OF PART NUMBERS

All parts are classified into two group; consisting of 'GENERAL PARTS' and 'STANDARD PARTS'. All parts are numbered in accordance with system described below:

General Parts

- .

Example:	
Fork comp. Fr. Part No	
Function No	51
Component No	
Parts Classification No .	GR1-
Classification No	
* Color Code	

Standard Parts

Example:	
Screw, Pan 4 x 20 Part No.	93500-04020-1A
Function No	
Type No	500
Dimensions.	04020-
ISO Standard Designation	
Chemical Surface Treatment	

¹ The color code at the end of a General Part's pc-t number indicate the color. However, color code-s such as ZA, ZB, ZC onward except ZZ, do not indicate the color directly but refer to the notes ¹¹ • • • • in the Description Column of this Parts Catalog Microfiche. If the color description is not indicated in the description, refer to the color table.

- 8. H/C-The Honda Code is listed to the right of each Part Number.
- A. Additional Information—The table of contents located at the right of each microfiche grid lists sectioned titles in alphabetical order. Some microfiche will require separate tables of contents for the Engine and frame sections which will be noted in a subheading.

NOTE:

- The Block No. listed in the upper right hand corner of the Description heading refers to a complete illustration page and it's text, and should not be confused with the GRID NO, when using microfiche.
- 2. Rear view mirrors are standard equipment on all street legal models.

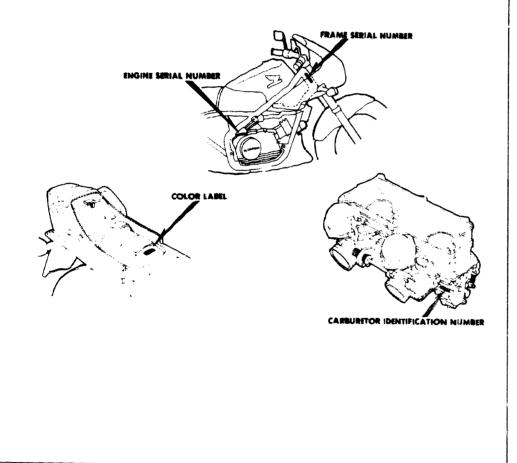
111

SERIAL NUMBERS

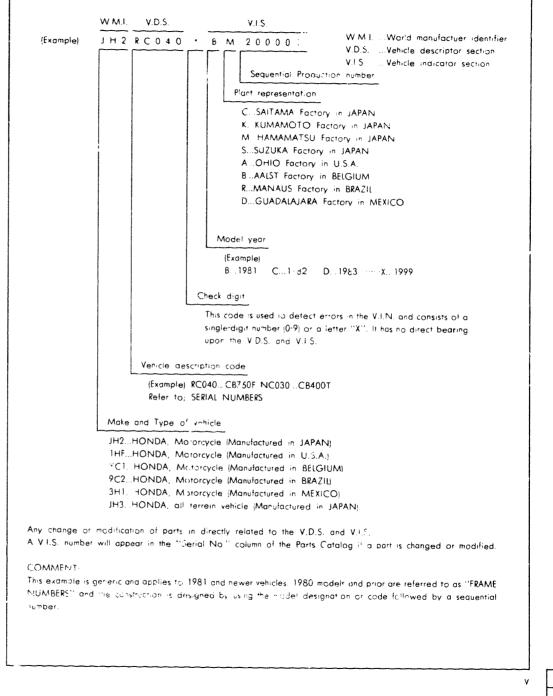
Models and applicable serial numbers

Models and applicable serial Nos, given in this parts catalog can be identified as follows,

Model	Area Code	Unique Area	Applicable Engine Serial No.	Applicable Frame Serial No.	Applicable Carbureto r Identification No.
v=750F 183	A		RC15E- 2000022 To 2008111	RC150 · DM000017 To DM008120	VD52A
VF750F 84	A	EXCEPT CALIFORNIA	RC 5E- 2100012 To 2103474	RC150+ EM100906 To EM103270	VD52C A
VF750F 84	AC	CALIFORNIA	RC 15:- 2102802 To 2103712	RC151+ EM100002 To EM100437	VD05A



CONSTRUCTION OF VEHICLE IDENTIFICATION NUMBER (V.I.N)



COLOR TABLES

Color chart

VI.

- (WI) = Stripes and labels other than caution labels are included in parts whose part name end in (WI).
- (WOI) = Stripes and ubels are not included in parts whose part name end in (WOI).

COLOR CODE TABLE (Color descriptions critited from the main text of the catalog)

TYPE OF PARTS	COLOR CODE	COLOR DESCRIPTION
PAINTED PARTS	A	WHITE
	8	BLACK
	С	SCARLET
	E	ROYAL BLUE
	N	DARK BLUE
	Q	MARUEM BLUE
	R	IVORY YELLOW
	S	DARK SILVER
	L.	METALLIC SILVER
	XW	CHROME
	2	PRIMER
	22	PRIMER
VINYL PARTS	A	BLACK
	В	BLUE
	D	LIGHT BLUE
	E	SCARLET
	G	DARK ROSE
	N	ELEPHANT GRAY & IVORY
	G	WHITE
	V	IVORY

COLOR TABLES

Color application chart

- When ordering a part of a particular color or type refer to the chart below for the model color and color label application.
- (WL) =: Stripes and labels other than caution labels are included in parts whose part name end in (WL).
- (WOL) = Stripes and labels are not included in parts whose part name end in (WOL).

MODEL	VF750	VF750Fp '83		
COLOR	Candy Aleutian Blue	Candy Bourgogne Red		
COLOR CODE	PB-127C-U	R-107C-U		
TANK SET, FUEL	PB127CU	R107CU		
COVER COMP., R. SIDE	PB127CU	R107CU		
COVER COMP. L. SIDE	PB127CU	F107CU		
COWL COMP., RR. SEAT	PB127CU	R107CU		
COWL COMP., FR.	PB127CU	R107CU		
FENDER COMP., FR.	NH121PA	NH121PA		
COWL COMP., UNDER	NH121PA	NH121PA		
SEAT ASSY DOUBLE	NH1	NHI		
SUB FRAME COMP.	NH104MU	NHIOMU		
BODY COMP., FRAME	NH104MU	NHIOMU		
STRIPE, FUEL TANK	TYPE 1	TYPE 2		
MARK, R. FUEL TANK	TYPE 1	TYPE 2		
MARK, L. FUEL TANK	T⊻PE 1	TYPE 2		
STRIPE, RR. COWL	TYPE 1	TYPE 2		
STRIPE, R. SIDE COVER	TYPE I	TYPE 2		
STRIPE, L. SIDE COVER	TYPE 1	TYPE 2		
STRIPE, R. FR. COWL	TYPE 1	TYPE 2		
STRIPE, L. FR. COWL	TYPE 1	TYPE 2		
MARK, WIND SCREEN	TYPE 1	TYPE 1		
MARK, UNDER COWL	TYPE 1	TYPE 1		
MARK, RR COWL	TYPE 1	TYPE I		
EMBLEM, SIDE COVER	TYPE 1	TYPE 2		
LABEL FR. FORK CAUTION	AC3	A03		
MARK, DRIVE CAUTION	A03	A03		

Note — When appulicable from and Translawed by a Serial Number in the Description column indicates the application range when present; "A Craftolwed by a code indicates the Area Code

VII

COLOR TABLES

Color application chart

- Secondering a part of a particular color of type, refer to the chart below for the model color label application.
- (WI) = Stripes and labe's other than caution labels are included in parts whose part name end in (WI)
- (WOL) = Stripes and labels are not included in parts whose part name end in (WOL)

MODEL	VF750	VF750F _E '84		
COLOR	Candy Aleutian Blue	Candy Bourgogne Red		
COLOR CODE	PB-127C-U	R-107C-U		
TANK SET, FUEL A/C: A	PB127CU	RIOTCU		
TANK SET FUEL A/C: AC	PB127CU	RI07CU		
COVER COMP. SIDE	PB127CU	R107CU		
COVER COMP. L SIDE	PB127CU	R107CU		
COWL COMP., RR SEAT	PB127CU	R107CU		
COWL COMP., FR A/C: A	PB127CU	R107CU		
COWL COMP - FR A C: AC	PB127CU	R107CU		
FENDER COMP. FR	NH121PA	NH121PA		
COWL COMP UNDER	NH121PA	NH121PA		
SEAT ASSY DOUBLE	NHI	NHI		
SUB FRAME COMP	NH104MU	NH104MU		
BODY COMP. FRAME	NH104MU	NH 104MU		
STRIPE, FUEL TANK	TYPE 1	TYPE 2		
MARK R FUEL TANK	TYPE 1	TYPE 2		
MARK L FUEL TANK	TYPE I	TYPE 2		
STRIPE RR COWL	TYPE '	TYPE 2		
STRIPE FR. COWL A-C: A	TYPE 1	TYPE 2		
STRIPE FR. COWE A.C. AC	TrPF 1	TYPE 2		
STRIPE, R. SIDE COVER	TYPE 1	TYPE 2		
STRIPE L SIDE COVER	TN PE 1	TYPE 2		
STRIPE R FR COWL A C- A	~ • P[]	TYPE 2		
STRIPE L FR COWL	TYPE 1	iver 2		

COLOR TABLES

Color application chart

- When ordering a particular color or type, refer to the chart below for the model color and color label application.
- (WL) = Stripes and labels other than caution labels are included in parts whose part name end in (WL).
- (WOL) = Stripes and labels are not included in parts whose part name end in (WOL).

MODEL	√F750F _E '84		
COLOR	Candy Aleutian Blue	Candy Bourgogne F.ed	
COLOR CODE	PB-127C U	R-107C-U	
MARK, WIND SCREEN	TYPE 1	TYPE 1	
MARK, UNDER COWL	FYPE 1	TYPE 1	
MARK, RR. COWL	TYPE -	TYPE 1	
EMBLEM, SIDE COVER	TYPE 1	TYPE :	
LABEL, FR. FORK CAUTION	A03	A03	
MARK, DRIVE CAUTION	A03	A03	

Note. When appplicable, 'From' and 'To,' followed by a Serial Number in the Description column, indicates the opplication range when present, 'A C,' followed by a cade indicates the Area Code

VI::

١X

DESCRIPTION /F7.50F '83-'84 SERVIC' MANUAL /F7.50F '83 OWNER'S MANUAL /F7.50F '84 OWNER'S MANUAL	MANUAL NUMBER 6 1MB203 3 1MB2600	H/C 1844497 1377001	
F750F '83 OWNER'S MANUAL			
	31MB2600	1377001	
F750F '84 OWNER'S MANUAL		1377001	
	31MB2610	1708585	


GRID

Xi


.

MODEL ID PHOTO

Υ., '



VF750F'83 V45 INTERCEPTOR



		······································
SECTION/SUBJECT	VF750F'83	VF750F'84
ENGINE		
Cylinder Strokes	Four Cylinders 4-Stroke Liauid Cooled OHV 4	Four Cylinders 4-Stroke Lauid Cooled OHV 4
Displacement	748cc	748cc
Lubrication system	Wet Sump	Wet Sump
Carburetor Main jet Slow jet	C V.:VD52B.32 30mm Pri # 128.Sec # 128 # 38	C.V.:VD52C 49st: # 112, # 110-CAL # 128 CA # 38 (49st. # 38)
TRANSMISSION		
Transmission type	Manyat 5 Speed Manyat 1-N-2:3-4-5	Manuai 5 Speed Manuai 1-N:2-3-4-5
CHASSIS	■ = = = = = = = = = = = = = = = = = = =	
Fuel tank capacity (Std) Fuel tank capacity (Res)	5.8gal 1.1ga	5 8ga: 1 1gal
Air filter type	Paper	Paper
Countershaft sprocket	17T 44T	17 T 44 T
Drive chain	50-1101	50-110
Front Brake	Double Disc	Double Disc
Rear Brake	Single Disc	Singia Disc
Front tire	120 80 X 16 32PSI	120 80 X 16 32PSI
Rear tire	130 80 X 18 40PSI	130 80 X 8 40PSI
SERVICE/TUNING		······································
Valve clearance: Intake Exhaust Ignition type	0 12mm (0 005'; 0 12mm (0 005') CD1	0 12mm (0 005') 0 12mm (0 005') CDI
Spark plug gap	0.8-0.9mm (0.031-0.035)	0 8-0 9mm (0 031-0 035')
LUBRICATION	· · · · · · · · · · · · · · · · · · ·	-I
Recommended fuel		86+ Octane


(Continued)

XIII

GRID

MODEL ID PHOTO

×γ



VF750F'83 V45 INTERCEPTOR



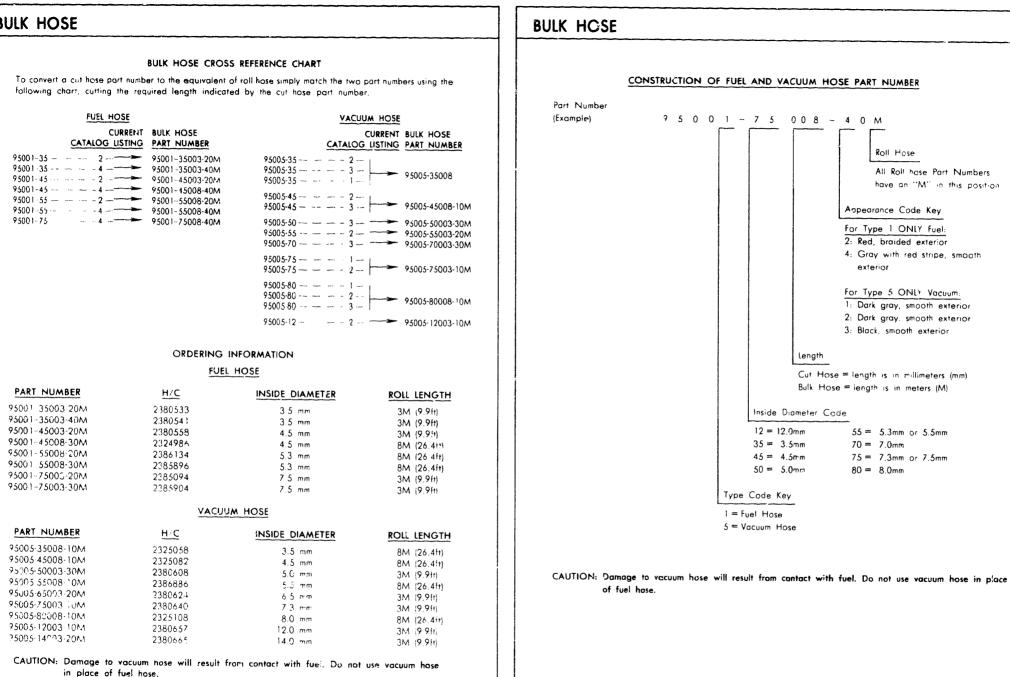
SPECIFICATIONS

SECTION, SUBJECT	VF750F`83	VF7:50F'84
LUBRICATION (continued)		
Engine oil - Pro Honda: GN4 10W40 GN4 20W50 Engine oil capacity.	P N 08206-0001 2 N 08206-0002	P N 08206-0031 P N 08206-0002
After draining	3. lats 3. 2ats	3. lats 3 2ats
Coolant type Coolant ratio	P N CUO8730 50 50	P N CUO8730 50 50
Chain lubricant Pro Honda chain lube	P. N. 08209-0002	P N 08209-0002
Fork pil Pro Honda	P N: 08208-0010 10W R H 360cc. L H-380cc	P N: 08208-0010 10W R H:360cc: L H:380cc
Brake fluid - Pro Honda DOT 4	P N: 08203-0004	P N: 08203-0004

хv

GRID

BULK HOSE



GRID

A-9

COMMONLY REQUIRED REPLACEMENT PARTS

/F750F'83	v	v						
/F750F'84	F	F						
	7	7	A					
	5	5	R					
	0	0	E			۵		
	F	F	Ā			т		
	ł		<u> </u>			Ŷ		
	8	8	с					
	3	4	ŏ			R		
REF			Ď	SERIAL	NUMBER	E		HONDA
NO DESCRIPTION	3	4	E	FROM	то	ā	PART NUMBER	CODE
BATTERY (12V 14AH YUASA)	3	4				1	31500-MB1-672	3046406
BULB, HEADLIGHT								
(H4 JA12V60/55W)	3	4				1	34901-MC7-601	1288612
BULB, TURN SIGNAL (12V23/9W)	3	4				2	34905-425-671	0824326
BULB, TURN SIGNAL (12V23W)	3	4				2	34905-268-671	0145318
CAB'LE COMP CHOKE	3	-				1	17950-MB2-000	1427723
CABLE COMP. CHOKE	_	4				1	17950-MB2-700	1698463
CABLE, SPEEDOMETER INNER	~]	4				1	44831-KJ9-000	2522969
CABLE, SPEEDOMETER INNER	3	_				1	44831-371-000	1435270
CYLINDER ASSY FR BRAKE	Ŭ							1400270
MASTER	3	4				1	45500-MB4- 573	1666874
DISK CLUTCH FRICTION	3	4				7	22201-MB0-003	1242551
	Ť					ľ		124200
FILTER, OIL	3	4			~~~	1	15410-MJ0-004	3481355
FLOAT SET	3	4				4	16013-MB0-671	1241751
FUSE B (10A)	3	4				2	98200-21000	0562793
FUSE B (15A)	3	4				5	98200-21500	0252387
FUSE F (30A)	3	4				•	98200-53000	0412676
GASKET KIT A	_						0.000	
GASKET KIT B	3 3	4					061A1-MB2-000	1431758
GASKET SET	3	4				1	061B1-MB2-010 16010-MB0-871	1708015
GASKET SET	3	-						3516416
GASKET SET	-		AC			4	16010-MB0-871	3516416
GASKET SET	~	4	A			4	16010-MB6-681	2076362
GASKET, EX PIPE	3	4				4	18291-216-000	0028241
GASKET HEAD COVER	3	4				2	12391-MB2-010	2094035
GRIP L HANDLEBAR	3	4				1	53166-390-780	0483438
GRIP R HANDLEBAR	3	4	1			1	53165-390-780	0483420
HEADLIGHT ASSY (12V 60.55W)	3	4				1	33100-MB2-671	1432236
HEADLIGHT UNIT	3	4				1	33120-MB0-771	1437144
KEY SET	3	1	l				35010-MB2-030	2660629
KEY SET	-	4	A			1	35010-MB2-700	1700335
KEY SET	_	4	AC			1	35010-MB2-880	1700335
			140			1 1	100010-002-000	1/00343

COMMONLY REQUIRED REPLACEMENT PARTS

(Continued)

VF750F'83 VF750F'84	V F 7 5 0	V F 7 5 0	A R					
	F	F	E A			Q T Y		
REF	8	8	C O D	SERIAL	NUMBER	R		HONDA
NO DESCRIPTION	3	4	E	FROM	TO	a	PART NUMBER	CODE
LEVER COMP., R. HANDLEBAR	3						53175-MJ6-006	1776590
MIRROR, L.	3						88120-MB2-003	
MIRROR, R PAD COMP., RR. (ASK)	3	4				1	68110-MB2-003	1431022
(KIT P/N. 43!40-%84-307)	3	4				2	43105-MB4-007	1387745
PLUG, SPARK (DPR7EA-9 NGK)	3	4				(2)	98069-57916	1103076
PLUG, SPARK (DPR8EA-9 NGK)	3	4				2	98069-58916	1103084
PLUG SPARK (DPR9EA-9 NGK)	3	4					98069-59916	1103092
PLUG SPARK (X22EPR-U9 ND)	3	4	1			121	92089-57926	1096817
PLUG. SPARK (X24EPR-U9 ND)	3	4				2	98069-58926	1096825
PLUG, SPARK (X27EPR-U9 ND)	3	4				(2)	98069-59926	1096833
RUBBER, SHIFT PEDAL	3	4				1	24725-KE8-000	1405536
SPROCKET, DRIVE (17T)		4				1	23801-438-000	1051838
TIRE ASSY FR. (BS)	3	4					44710-MB2-671	1435049
TIRE ASSY FR. (DUNLOP)	3						44710-MB2-672	1435064
TIRE ASSY RR (BS)	3	4				1	42710-MB2-671	1435072
TIRE ASSY RR (DUNLOP)	3	4				1	42710-MB2-672	1435080
WEIGHT, BALANCE (20G)	3					N	42705-MB0-000	1247881
WEIGHT, BALANCE (30G)	3		1			N	42706-MB0-000	1247899

(Continued)

XIX

CONTENTS BY PAGE	NO. SEQ	UENCE		CONTENTS BY	PAGE NO. SEQUE	NCE	
PAGE TITLE	PAGE GRI	PAGE TITLE	PAGE GRID	PAGE TITLE	PAGE GRID	PAGE TITLE	PAGE GRID
Cylinder head cover	2 1-B	TOP BRIDGE	60 ;- D 6	LABELS			
CYLINDER HEAD, FR.		STEERING STEM					
CYLINDER HEAD RR.							
CAMSHAFT							
VALVE	8 1-B 4	FRONT THOCK ABSORBER					
CAM CHAIN	10 1-В 3						
TENSIONER	. 10 1-B .		1				
CRANKCASE COVER, R							
CIUTCH							
FULSE GENERATOR							
STARTING CLUTCH							
ALTERNATOR							
CRANKCASE COVER L							
WATER PUMP							
STARTER MOTOR	22 1-B						
OIL FILTER	23 I-B						
OIL PAN	23 1-8						
OIL PUMP	. 23 I-B				:		
CYLINDER BLOCK	26 I-C						
CRANKSHAFT	28 I-C						
PISTON	28 I-C						
TRANSMISSION							
GEARSHIFT DRUN	36 1-C						
WATER PIPE							
THERMOSTAT	. 38 1·C						
CARBURETOR LASSY LINK	40 1-C						
CARBURETOR COMPONENTS	43 1-C						
GASKIT KIT A	46 1-C	1					
GASKET KIT B	47 I-C						
HEADLIGHT	50 1-D						
INSTRUMENTS	51 1 D						
CONTPOL LEVERS		TOCLS					
-WITCHS	-24 . 11 1.2.						
TABIES	54 ID						
BRAKE MASTER CYL FR		CANISTER					
CLUTCH MASIFR CYLINDER			121 1812				
HANDLEBAR							
THE STREET STREET	. 50 FD (5 EMBLEMS	124 1-G 2	1			

Ľ

XХ

XXI

GRID

	1							CYL
/F750F`83 /F750F`84	¥ F750F 83	VF750F84	A R E A C D		G T Y R	G39-BW82 1	BLOCK NO E-1	VF750F 8 VF750F 8
DESCRIPTION	3	4	DE	SERIAL NUMBER FROM TO	E	PART NUMBER	HONDA CODE	REF
1 COVER A. CYLINDER HEAD 2 CASKET, HEAD COVER GASKET, HEAD COVER 3 BOLT. SPECIAL 6X29 4 WASHER, MOUNTING RUBBER 5 RUBBER, MOUNTING	3 3 3 3 3 3 3	44444			2 2 8 8 8	12311-MB0-000 12391-MB0-000 12391-MB0-010 90017-MB0-000 90541-MB0-000 90542-MB0-000	1240985 1241017 2094035 1243427 1243690 1243708	1 GUIDE 2 HEAD HEAD HEAD HEAD HEAD HEAD HEAD 3 HOLDE HOLDE
								HOLDE 4 HOLDE HOLDE 5 PIPE PIPE
								6 PIPE

YLINDER HEAD (FRO)						CONTENTS
			4				18	TITLE AIR CLEANER AITCRNATOR BATERY BARKE CALIPER FR BRAKE CALIPER RR BRAKE MASTER CYL FR BRAKE MASTER CYL RR CABLES CAM CHAIN CANSHAFT CANISTER CARBURETOR (ASSY LINK) CARBURETOR COMPONENTS CLUTCH MASTER CYLINDER CONL AR CONTROL LEVERS COWL CUTCH MASTER CYLINDER CONL RR CRANKCASE COVER L CRANKCASE COVER L CRANKCASE COVER R CRANKCASE COVER R CYLINDER HEAD FR CYLINDER HEAD FR CYLINDER HEAD FR CYLINDER HEAD FR CYLINDER HEAD FR CYLINDER HEAD FR
DF : 83 DF : 84	V F 7 5 0 F	V F 7 5 0 F	AREA		19 0 T Y	G39-BM92-2	BLOCK NO E-2	FRAME BODY FROME SHOCK ABSORBER FUEL PUMP FUEL TANK GASKET KIT B GASKIT KIT A GEARSHIFT DRUM HANDLEBAR HE.DLIGHT HORN IGNITION COIL
DESCRIPTION	83	8 4 4	CODE	SERIAL NUMBER FROM TO	R E Q	PART NUMBER	HONDA CODE	INSTRUMENTS LABELS MUFFLER EXHAUST DIL FILTER DIL PAN DIL PUMP
JIDE, VALVE (OS.)	3	4			8	12204-MB0-405	1390087	PEDAL BRAKE PEDAL GEARSHIFT
AD COMP., FR. CYLINDER AD COMP., CAMSHAFT	3 3	- 4 4 4 4 4 4			1 1 1 1 1 2 2	12210-MB2-000 12210-MB2-305 12210-MB2-010 12210-MB2-020 12210-MB2-030 12210-MB2-040 12210-MB2-050 12211-MB0-771 12211-MB0-772	1426469 2079135 1708031 1853472 2006336 2134310 2134328 1455831 1853480	PISTON PULSE GENERATOR PURGE CONTROL VALVE RADIATOR SEAT SHOCK ABSORBER RR SIDE COVER STARTER MOTOR STARTER MOTOR STARTER MOTOR STARTER MOTOR STERING CLUTCH STEPIS STRIPES STRIPES SWINGARM SWITCHS TAILLIGHT


AC15E ENGINE NO 2000022 TO 2008111 RC15E ENGINE NO. 2:00012 TO 2103474 RC15E ENGINE NO. 2102302 TO 2103712 GRID NO.

3

1-B 1

.

• ,



BLOCK NO E-2 CONTENTS TITLE GRID AIR CLEANER 1-69 1-86 1-01 1-04 1-05 1-04 1-05 1-04 1-05 1 ALTERNATOR BATTERY BRAKE CALIPER FR HONDA CODE BRAKE CALIPER RR BRAKE MASTER CYL FR BRAKE MASTER CYL RR PART NUMBER 6 94301-12200 0165324 CABLES CAN CHAIN (2) 98069-57916 1103076 CANISTER (2) 98069-57926 1096817 CARBURETOR LASSY LINK 2 98069-58916 1103084 CARBURETOR COMPONENTS CLUTCH MASTER CYLINDER CLUTCH MASTER CYLINDER CONTROL LEYERS 2 98069-58926 1096825 21 98069-59916 COWL COWL RR 1103092 - (2) 98069-59926 1096833 CRANKCASE COVER R CRANKSHAF CYLINDER BLOCK CYLINDER HEAD COVER CYLINDER HEAD FR CYLINDER HEAD RR ENBLENS FENDER FR FENDER RR FRAME BODY FRONT SHOCK ABSORBER FUE: PUME FILE TANK GASNET KIT B GASKIT KIT A GEARSHIFT DRUM HANDI FRAR HEADLIGHT HORN IGNITION COIL LABELS MUFFLER EXHAUST OIL FILTER OIL PAN OIL PUMP PEDAL BRAKE PEDAL GEARSHIFT PISTON $\begin{array}{c} 1-E_{11}\\ -E_{11}\\ -E_{12}\\ 1-B_{12}\\ 1-F_{12}\\ 1-F_{12}\\ 1-F_{12}\\ 1-F_{12}\\ 1-F_{12}\\ 1-F_{12}\\ 1-F_{12}\\ 1-F_{13}\\ 1$ PULSE GENERATOR PURGE CONTROL VALVE RADIATOR SEAT SHOCK ABSORBER RR SIDE COVER STAND STARTER MOTOR STARTING CLUTCH CTEP STRIPES SWITCHS TAILLIGHT THERMOSTA TOOLS TOP BRIDGE TRANSM! SSICH TURN SIGNAL VALVE WATER PIPE WATER PIME WHEEL FR WHEEL HA WIRE HARNESS

S

Q

v

ñ

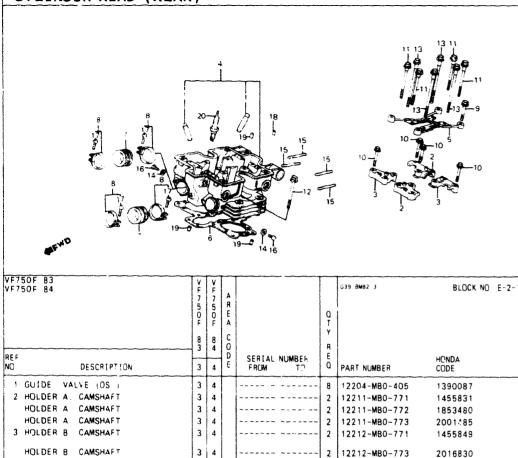
F

0

0

RC15E ENGINE ND 2100012 TO 2103474 RC15E ENGINE NO 2102802 TO 2103712 GRID NO.

CYLINDER HEAD (REAR)



	740F-83 7-0F-84	VF750F	V F 7 5 0 F	A R E A		Q		BLOCK NO E-2-1	
REF	DESCRIPTION	8 3 3	8 4 4	CODE	SERIAL NUMBER FROM TO	Y R E Q	PART NUMBER	HONDA CODE	AIR CLEANER Alternatop Battery Brake Caliper Fr Brake Caliper Rr Brake Master Cyl Fr
12	BOLT. UBS, 9X91 BOLT. UBS, 9X177 WASHER THRUST, 5MM BOLT. STUD, 6X45 BOLT. STUD, 6X45	3 3 3 3 3 3	4 4 - -			4 4 2 4 4	90011-MB0-770 90012-MB0-003 90452-323-000 92700-06045 92700-06045-08	1292085 1243385 0255224 0156943 1296987	BRAKE MASTER CYL RR CABLES CAM CHAIN CAMSHAAT CANSHEAT CARBURETOR (ASSY LINK) CARBURETOR COMPONENTS CLUTCH CLUTCH MASTER CYLINDER
16	BOL", STUD, 6X45 BOLT, STUD, 6X45 BOLT, STUD, 6X45 BOLT, STUD, 6X50 BOLT, STUD, 6X45 SCREW, PAN, 5X8	3 - 3	- 4 4 4			4 4 4 2	92900-06032-08 9290C-06032-0E 90063-235-000 92700-06045-0E 93500-05008-0G	2601912 2532687 0171454 0167163 0331363	CONTROL LEVERS COMI RR CRANKCASE COVER L CRANKCASE COVER R CRANKCASE COVER, R CRANKCASE COVER, R CRANKCASE COVER, R CYLINDER BLOCK CYLINDER HEAD CFVER CYLINDER HEAD FR
1 1 8 1 9	SCREW, PAN, 5X25 SCREW PAN, 5X28 PIN, DOWEL, 8X14 PIN, DOWEL, 12X20 PLUG, SPARK (DPR7EA-9 NGK)	3 - 3 3 3	- 4 4 4 4			4 4 6 (2)	93500-05025-0G 93500-05028-00 94301-08140 94301-12200 98069-57916	0477471 0923821 0069310 0165324 1103076	CYLINDER HEAC BR EMBLEMS FENDER FR FENDER BR FRAME BODY FRONT SHOCK ABSORBER FUEL TOX: FUEL TANK GASET KIT B
	PLUG. SPARK (X22EPR-U9 ND) PLUG SPARK (DPR8EA-9 NGK) PLUG. SPARK (X24EPR-U9 ND) PLUG. SPARK (DPR9EA-9 NGK) PLUG. SPARK (X27EPR-U9 ND)	3 3 3 3 3	4 4 4 4			2 2 (2)	98069-57926 98069-58916 98069-58926 98069-59916 98069-59926	1096817 1103084 1096825 1103092 1096833	GASLIT KIT A GEARSHIFT DRUM MANDLEBAR HEADLIGHT HORN IGNITION COIL INSTRUMENTS LABELS MUFFLER EXHAUST
									WOFFER EARADSI Oli, Filter Cil Pan PEDAL BRAKE PEDAL GEARSHIFT PISTON PULSE GENERATOR PURGE CONTROL VALVE
									RADIATOR SEAT SMCCN ABSORBET RR SIDE COVER STAND STARTER MOTOR STARTING CLUTCH STEERING STEM
									STEP STRIPES SWINCARM SWITCHS TAJILIGHT TENSIONER THERMOSTAT TOOLS TOP BRIDGE
									TRANSWISSION Turn Signal Valve Water Pipe Water Pump Wheei Er Wheel Ra Wire Harness
								7	GRID NO.

 RC15E ENGINE NO
 2000022 TO 2008111

 RC15E ENGINE NO
 2100012 TO 2103474

 RC15E ENGINE NO
 2102802 TO 2103712

RR CYLINDER

RR CYLINDER

HEAD COMP RR CYLINDER

HEAD COMP RR CYLINDER

3 4

3 4

3 4

3 4

3 4

3 4

3 4

3 4

3 4

3 4

- 4

3

.

4

3

12220-MB2-010

12220-MB2-020

12220-MB2-030

12220-MB2-040

12230-MB0-000

12230-MB0-010

12251-MB0-003

16211-MB0-000

2 16212-MB0-770

4 16219-MB0-770

4 90001-MB0-000

4 90003-MB0-770

4 90006-MB0-000

4 90006-MB0-010

1853506

2006344

2107639

2107647

1240951

2016863

1240977

1290089

1242106

1312701

1243336

1292077

1243351

1762137

4 HEAD COMP

HEAD COMP

5 PIPE A OIL PATH

8 BAND INSULATOR

9 BOLT FLANGE 6X52

BOLT UBS 8X151

10 BOLT FLANGE 6X54

11 BOLT UBS 8X151

6

PIPE A DIL PATH

6 GASKET CYLINDER HEAD

7 INSULATOR B CARBURETOR

INSULATOR CARBURETOR

1 · · B 3

CAMSHAFT . VALVE

Status Status<		VF750F 84	V V F F A 5 5 R 0 0 E		BLOCK NO E-3	CONTENTS
19 0-11Mc 21 51 4	5	NO DESCRIPTION	F F A 8 8 C 3 4 D 3 4 E	T Y SERIAL NUMBER FROM TO Q	PART NUMBER CODE	AIR CLEANER 1-E ALTERMATOR 1-B BATTERY 1-E BRAKE CALIPER 1-D BRAKE CALIPER 1-E BRAKE MASTER CYL FR 1-D BRAKE MASTER CYL FR 1-D
770 1289420 000 1416932	HONDA CODE -005 0688887 -000 2521409 -020 1696954 -000 2521417 -020 1538974 -000 2521425 -020 1696954 -000 2521433 -020 1538974 -000 2521433 -020 153906 -000 1241595 -000 1241595 -000 1241595 -000 1426915 -000 1426949 -003 1431766 -003 1431774 -000 1386374	18 WASHER, WAVE, 12MM	3 4	8	90206-590-000 0347815 90402-428-000 0684878	BRAKE MASTER CYL RR 1-61 CABLES 1-61 CAM CHAIN 1-65 CAMORAFT 1-86 CANSTER 1-71 CANSTER 1-71 CANSTER 1-71 CANSTER 1-71 CANSTER 1-71 CANSTER 1-71 CANUETOR CANDURETS CABURETOR CANDURETS CONTROL 1-75 CONTROL 1-75 CONTROL 1-75 CONTROL 1-75 CONTROL 1-75 CANKASE COVER 1-88 CRANKCASE COVER 1-88 CRANKASE 1-72 CYLINDER HEAD, RR 1-88 CYLINDER HEAD, RR 1-81 CYLINDER HEAD, RR 1-73 FRAME BODY 1-62 FAME BODY 1-64 GASKET KIT B 1-70 FORDER FR 1-99 FUEL TANK 1-64 GASKET KIT B 1-70 HEADLIGHT
	-000 1416932					

1-B 4

	50F 83 50F 84	V F 7 5 0 F	VF750F	AREA		Q	G39-B₩80 4	BLOC
		8	8			Ŷ		
ref ND	DESCRIPTION	3		Đ	SERIAL NUMBER FROM TO	E Q	PART NUMBER	HONDA CODE
1	SEAL VALVE STEM	3	4			16	12209-422-005	0688887
2	CAMSHAFT COMP FR IN	3	4			1	04101-MB2-000	2521409
	CAMSHAFT COMP FR IN	3	4			1	14111-MB2-020	1696954
3	CAMSHAFT COMP RR IN	3	4			1	04102-MB2-000	2521417
	CAMSHAFT COMP . RR IN	3	4			1	14121-MB2-020	1538974
4	CAMSHAFT COMP FR EX	3	4			1	04103-MB2-000	2521425
	CAMSHAFT COMP FR EX	3	4			1	14131-MB2-020	1696962
5	CAMSHAFT COMP RR EX	3	4	i		1	04104-MB2-000	2521433
	CAMSHAFT COMP RR EX	13	4			1	14141-MB2-020	1539006
6	ARM VALVE ROCKER	3	4			8	14611-MB0-000	1241595
7	SHAFT, VALVE ROCKER ARM	3	4			8	14631-KE8-000	1289271
8	VALVE, IN	3	4	1		8	14711-MB2-000	1426915
9	VALVE EX	3	4			8	14721-MB2-000	1426949
10	SPRING VALVE OUTER	3	4			16	14751-MB2-003	1431766
11	SPRING VALVE INNER	3	4			16	14761-MB2-003	1431774
12	RETAINER VALVE SPRING	3	4			16	14771-MB4-000	1386374
13	SEAT VALVE SPRING	3	4			16	14775-422-000	0689018
14	SEAT VALVE SPRING INNER	3	4			16	14776-MB0-770	289420
15	COTTER VALVE	3	4			32	14781-MB4-000	1416932
16	SCREW TAPPET ADJUSTING	3	4			16	90012 414-000	1117803

RC15E ENGINE NO 2000022 TO 2008111 RC15E ENGINE NO 2100012 TO 2103474

RC15E ENGINE NO 2102802 TO 2103712

CAM CHAIN . TENSIC	JNC	1					
		18 2		2 2 2 2 2 2 2 2 2 2 2 2 2 2 2 2 2 2 2			
F750F 83 F750F 84	V F 7 5 0 F	VF750F	A R E A		Q	G39 BMB2 4	BLOCK NO E-
	8	8	c		Y R		
EF	3	4	D E	SERIAL NUMBER FROM TO	E	PART NUMBER	HONDA CODE
D DESCRIPTION							
	3	4	+		4 2	14321-MB0-000 14401-MB0-003	1241405 1241413
DESCRIPTION 1 SPROCKET CAM 2 CHAIN, CAM	3	1					
DESCRIPTION 1 SPROCKET CAM 2 CHAIN CAM 3 BRACKET ASSY CAM CHAIN TENSIONER BRACKET ASSY CAM CHAIN TENSIONER BRACKET ASJY CAM CHAIN TENSIONER	3 3 3	4			2	14401-MB0-003 14510-MB0-000	1241413 1241421
DESCRIPTION 1 SPROCKET CAM 2 CHAIN CAM 3 BRACKET ASSY CAM CHAIN TENSIONER BRACKET ASSY CAM CHAIN TENSIONER BRACKET ASJY CAM CHAIN	3 3 3 3	4			2 2 2	14401-MB0-003 14510-MB0-000 14510-MB0-870	1241413 1241421 1708049
DESCRIPTION 1 SPROCKET CAM 2 CHAIN CAM 3 BRACKET ASSY CAM CHAIN TENSIONER BRACKET ASSY CAM CHAIN TENSIONER BRACKET ASSY CAM CHAIN TENSIONER BRACKET ASSY CAM CHAIN TENSIONER	3 3 3 3 3 3	4			2 2 2 2	14401-MB0-003 14510-MB0-000 14510-MB0-870 14510-MB0-871	1241413 1241421 1708049 1961861
DESCRIPTION 1 SPROCKET CAM 2 CHAIN CAM 3 BRACKET ASSY CAM CHAIN TENSIONER BRACKET ASSY CAM CHAIN	3 3 3 3 3 3 3 3 3	4 4 4			2 2 2 2 2 2 2 2 2	14401-MB0-003 14510-MB0-870 14510-MB0-871 14510-MB0-872 14510-MB0-873 14510-MB0-873	1241413 1241421 1708049 1961861 2246999 2737831 2585347
DESCRIPTION 1 SPROCKET CAM 2 CHAIN CAM 3 BRACKET ASSY CAM CHAIN TENSIONER BRACKET ASSY CAM CHAIN TENSIONER	3 3 3 3 3 3 3 3 3	4 4 4			2 2 2 2 2 2 2 2 2	14401-MB0-003 14510-MB0-870 14510-MB0-871 14510-MB0-872 14510-MB0-873 14510-MB0-874 14510-MB0-874	1241413 1241421 1708049 1961861 2246999 2737831

DESCRIPTION NER, CAM CHAIN COMP. A. CAM CHAIN CAM CHAIN GUIDE A A. CAM CHAIN TENSIONER SPRING TENSIONER SPRING X43.2	50F 83 3 3 3 3 3 3 3	5 0 F 8 4 4 4 4 4	REA CODE	SERIAL NUMBE FROM TO			HONDA CODE	TITLE AIR CLEANER ALTERNATOR BATTERY BRAKE CALIPER FR BRAKE CALIPER FR	GR1E 1-E9 1-88 1-E6 1-D1
NER, CAM CHAIN COMP. A, CAM CHAIN CAM CHAIN GUIDE A A, CAM CHAIN TENSIONER SPRING TENSIONER SPRING	33333	4 4 4 4 4		FROM TO	RE			ALTERNATOR BATTERY BRAKE CALIPER FR	1-88 1-86 1-D1
NER, CAM CHAIN COMP. A, CAM CHAIN CAM CHAIN GUIDE A A, CAM CHAIN TENSIONER SPRING TENSIONER SPRING	3 3 3 3	4		FROM TO	- 1 C			BRAKE CALIPER FR	1-D1
COMP. A, CAM CHAIN CAM CHAIN GUIDE A A, CAM CHAIN TENSIONER SPRING TENSIONER SPRING	3 3 3	4					CODE	BRAKE MASTER CYL FR	1-E2 1-D4
CAM CHAIN GUIDE A A. CAM CHAIN TENSIONER SPRING TENSIONER SPRING	3 3			1	2	14515-MB0-010	2247005	BRAKE MASTER CYL RR CABLES	1-E* 1-D3
A, CAM CHAIN TENSIONER SPRING TENSIONER SPRING	3	4			1	1-4520-MB2-000	1426873	CAM CHAIN CAMSHAFT	1-85 1-64
TENSIONER SPRING					1	14521-MB0-000	1241496	CANISTER CARBURFTOR LASSY LINK:	1-F1 1-C8
TENSIONER SPRING	12	4			1	14522-MB0003	1241504	CARBURETOR COMPONENTS	1-09
	13	-			2	14525-MB0-000	1241512	CLUTCH MASTER CYLINDER	1-50 1-05
X43.2	3	ł	1		2	14525-MB0-010	1707785	CONTROL LEVERS	1-03 1-f1
ASSY. A, CAM CHAIN	3	4			2	14526-MB0-000	1241520	COWL RR CRANKCASE COVER L CRANKCASE COVER R	1-65 1-89 1-86
NER	3	4			1	14530-MB2-000	1426881	CRANKSHAFT CYLINDER BLOCK	1-C2 1-C1
TENSIONER ARM	3	4			2	14533-MB0-000	1241546	CYLINDER HEAD COVER CYLINDER HEAD FR CYLINDER HEAD RR CYLINDER HEAD RR	1-81 1-81 1-83
	3	4			1	14540-MP2-000	1426909	FEGDER, FR	1-G2 1-D8
								FENDER RR FRAME BODY	1-F3 1-F8
		1						FRONT SHOCK ABSORBER	1-D9
	-	4	A		1 -		1241579	FUEL TANK GASKET KIT B	1-E7 1-E4 1-C1
MP , CAM CHAIN TENSIONER	-	4	AC		2	14550-MB0-870	1708056	GASKIT KIT A GEARSHIFT DRUM	1-C1 1-C6
MP., CAM CHAIN TENSIONER T COMP , CAM CHAIN	-	4	AC		2		2247021	HANDLEBAR HEADLIGHT HORN	1 - D6 1 - D1 1 - D8
NER HOLDER	3	-			2	14560-MB0-000	1241587	IGNITION COIL INSTRUMENTS	1-F6 1-D1
	-	4	A				1241587	LABELS MUFFLER EXHAUST	1-G2 1-E1
T COMP CAM CHAIN NER HOLDER	-	4	AC		2	14560-MB0~b70	1780956	OIL PAN DIL PUMP	1-81 1-81 1-81 1-81
T COMP , CAM CHAIN						14560 100 971	2011245	PEDAL GEARSHIFT PISTON	1-E1 1-C2
T COMP., CAM CHAIN								PURGE CONTROL VALVE RADIATOR	1-87 1-F1 1-F7
		`	AC		-			SHOCK ABSORBER RR	1-E5 1-F2 1-E6
		1		1	1 ~			STAND	1-E1
		1						STARTINC CLUTCH	1-81 1-87
	1	1					1		:-D8 1-E1
		1			1		1	STRIPES	1-G2 1-F1
								SWITCHS	1-D3 1-F5
	1	1		1	1			TENSIONER	1-85
· · · · · · · · · · · · · · · · · · ·	1			1	1 -		0115527	THERMOSTAT	i-C7 1-F1
	1	ł.		1	1 *		0496653	TOP BRIDGE	1-06
	1	ł.	ļ	1	1 -		2410892	TURN SIGNAL	1-C5 1-F4
FLANGE 6X14	3	4			6	96000-06014-00	0782854	WATER PIPE	1-84 1-07
FLANGE 6X40	3	4			6	96001-06014-00	2154672	WHEEL FR WHEEL RR	1-89 1-01 1-E3 1-F6
	NER B. CAM CHAIN TENSIONER MP., CAM CHAIN TENSIONER MP., CAM CHAIN TENSIONER MP., CAM CHAIN TENSIONER T COMP., CAM CHAIN NER HOLDER T COMP. CAM CHAIN NER HOLDER T COMP. CAM CHAIN NER HOLDER T COMP. CAM CHAIN NER HOLDER T COMP., CAM CHAIN NER HOLDER T COMP., CAM CHAIN NER HOLDER T COMP., CAM CHAIN NER HOLDER T COMP., CAM CHAIN NER HOLDER DES, 7X15 , 8MM , 6MM , 7MM DECIAL LOCK, 6MM DCK, 6MM DCK, 8MM FLANGE, 6X16 FLANGE, 6X14	NER 3 B, CAM CHAIN 3 MP., CAM CHAIN TENSIONER 3 MP., CAM CHAIN TENSIONER - MP., CAM CHAIN TENSIONER - MP., CAM CHAIN TENSIONER - T COMP, CAM CHAIN TENSIONER - T COMP, CAM CHAIN - NER HOLDER - T COMP, CAM CHAIN - VER HOLDER - JBS, 7X15 3 , 6MM 3 , 7MM 3 PECIAL LOCK, 6MM 3 DCK, 6MM 3 DCK, 8MM 3 FLANGE, 6X16 3 FLANGE, 6X16 3	NER 3 4 B, CAM CHAIN 3 4 MP., CAM CHAIN TENSIONER 3 - MP., CAM CHAIN TENSIONER - 4 T COMP, CAM CHAIN - 4 VER HOLDER - 4 T COMP, CAM CHAIN - 4 VER HOLDER - 4 T COMP, CAM CHAIN - 4 VER HOLDER - 4 JBS, 7X15 3 4 , 6MM 3 4 , 7MM 3 4 PECIAL LOCK, 6MM 3 4 OCK, 6MM 3 4 FLANGE, 6X16 3 4 FLANGE, 6X16 3 4	NER 3 4 B, CAM CHAIN 3 4 MP., CAM CHAIN TENSIONER 3 - - 4 A MP., CAM CHAIN TENSIONER - 4 T COMP., CAM CHAIN - 4 NER HOLDER - 4 AC T COMP., CAM CHAIN - 4 AC JBS, 7X15 3 4 AC JBS, 7X15 3 4 AC JBS, 7X15 3 4 AC CCK, 6MM 3 4 AC DCK, 6MM 3 4 AC DCK, 6MM 3 4	NER 3 4	NER 3 4 1 B, CAM CHAIN 3 4 2 MP., CAM CHAIN TENSIONER 3 - 2 MP., CAM CHAIN TENSIONER - 4 A	NER 3 4 1 14540-M82-000 B, CAM CHAIN 3 4 2 14541-MB0-000 MP., CAM CHAIN TENSIDNER - 4 A 2 14550-MB0-870 MP., CAM CHAIN TENSIDNER - 4 AC 2 14550-MB0-870 MP., CAM CHAIN TENSIDNER - 4 AC 2 14560-MB0-870 MP., CAM CHAIN TENSIDNER - 4 AC 2 14560-MB0-870 MP., CAM CHAIN TENSIDNER - 4 AC 2 14560-MB0-870 MP., CAM CHAIN - 4 AC 2 14560-MB0-870 TCOMP, CAM CHAIN - 4 AC 2 14560-MB0-871 TCOMP, CAM CHAIN - 4 AC 2 14560-MB0-872 TCOMP, CAM CHAIN - 4 AC 2 14560-MB0-872 JBS, 7X15 3 4 2 14560-MB0-872 34560-MB	NER 3 4	NER 3 4

 RC15E ENGINE NO
 2000022 TO 2008111

 RC15E ENGINE NO
 2100012 TO 2103474

 RC15E ENGINE NO
 2102802 TO 2103712

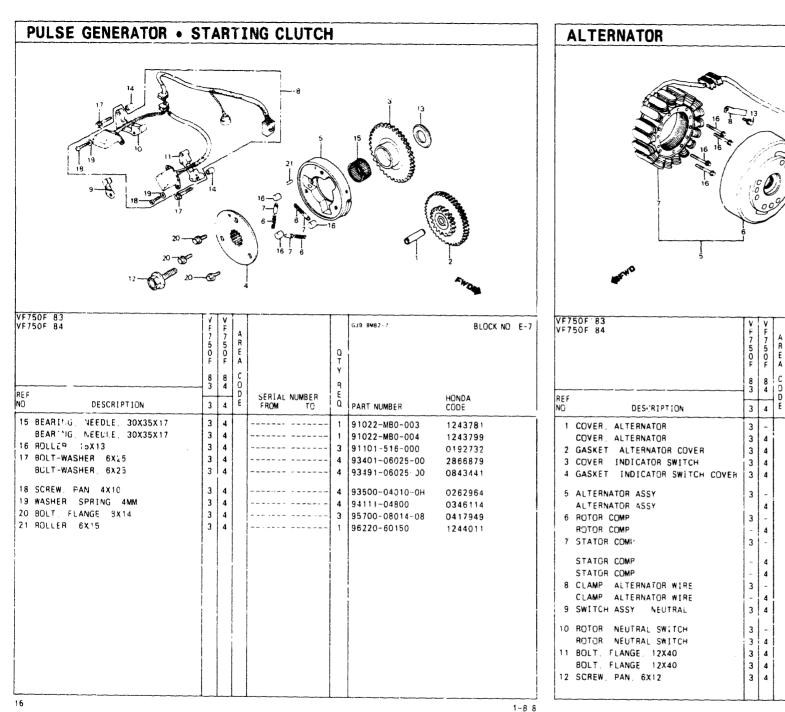
RIGHT CRANKCASE COVER	CLUTCH	CONTENTS
		TITLE GRID AIR CLEANER :-E9 ALTERWATOR 1-B8 BATTERY 1-66 BRAKE CALIPER FR 1-D11 BRAKE CALIPER RR 1-E2 BRAKE CALIPER RR 1-D21 BRAKE CALIPER RR 1-D22 BRAKE MASTER CYL FF 1-D4 BRAKE MASTER CYL RF 1-D3 CAM CHAIN 1-B5 CAMGHAT 1-B4 CANSTER CYL RF 1-F12 CARBURETOR ASSY LINKI 1-08 CAUTON WASTER COVINDER 1-B6 1-D3 COWINGL LIVERS 1-D3 COWIL COUNTONE RIS 1-20 1-B6 CAUTON WASTER COVINE R 1-B5 CAME CASS COVIR L 1-E5 CORNUL LIVER SCOVIR L 1-B6 COWIL RR 1-E5 CANKKASS COVIR L 1-B6 CANKORASE COVIR L 1-B6 CANKHAFT 1-22 CVILINDER HEAD TOR 1-B1 CVILINDER HEAD FR 1-B1 CVILINDER HEAD FR 1-B1 CVILINDER HEAD
VF750F 83 V </td <td>VF750F 83 VF750F 84 V</td> <td>POEL FUNP 1-E/ FUEL TANA 1-E/ CASKET KIT B 1-C:11 GASKIT KIT A GASKET KIT B 1-C:11 GASKIT KIT A 1-C:11 GASKIT KIT A 1-C:11 GASKIT KIT A HADDLEBAF 1-D06 HEADLICHT 1-D1 HORN 1-D28 IGNITIDA COLL 1-D6 HORN HORN 1-D28 IGNITIDA COLL 1-F6 INSTRUM-NTS 1-D1 LAFELS 1-G2 MUFFLET; EXHAUST 1-E10 DIL FJ.TER OIL FJ.TER 1-B11 OIL F.MP 1-B11 DIL F.MP 1-B11 DIL F.MP 1-B11 DIL F.MP PUJ.SE GEARSHIFT 1-E11 PIJ.GE GEARSHIFT 1-E11 PIJ.GE GEARSHIFT 1-E11 PIJ.GE GEARSHIFT PUJ.GE CONTROL VALVE 1-F5 STATOR 1-E5 STAND 1-E5 STARTER MOTOR 1-B7 STEF STEF NG STEM 1-D6 STEF 1-E6 STARTER MOTOR 1-E11 STRIFES 1-G2 SWINGARM 1-F10 STAILLIGHT STREF NG STEM 1-D6 STAILLIGHT 1-F5 TRNS STAF 1-D12 WATER PIPES 1-G2 SWINGARM THEMISSTAT 1-C7 TOOLS 1-F10 STAILLIGHT 1-F5 TRNS STAF 1-G7 TOULSTATER PUMP 1-38 WATER PIPE 1-C7 1-G7 WATER PIPE 1-C7 1-00 STREF 1-B7 WATE</td>	VF750F 83 VF750F 84 V	POEL FUNP 1-E/ FUEL TANA 1-E/ CASKET KIT B 1-C:11 GASKIT KIT A GASKET KIT B 1-C:11 GASKIT KIT A 1-C:11 GASKIT KIT A 1-C:11 GASKIT KIT A HADDLEBAF 1-D06 HEADLICHT 1-D1 HORN 1-D28 IGNITIDA COLL 1-D6 HORN HORN 1-D28 IGNITIDA COLL 1-F6 INSTRUM-NTS 1-D1 LAFELS 1-G2 MUFFLET; EXHAUST 1-E10 DIL FJ.TER OIL FJ.TER 1-B11 OIL F.MP 1-B11 DIL F.MP 1-B11 DIL F.MP 1-B11 DIL F.MP PUJ.SE GEARSHIFT 1-E11 PIJ.GE GEARSHIFT 1-E11 PIJ.GE GEARSHIFT 1-E11 PIJ.GE GEARSHIFT PUJ.GE CONTROL VALVE 1-F5 STATOR 1-E5 STAND 1-E5 STARTER MOTOR 1-B7 STEF STEF NG STEM 1-D6 STEF 1-E6 STARTER MOTOR 1-E11 STRIFES 1-G2 SWINGARM 1-F10 STAILLIGHT STREF NG STEM 1-D6 STAILLIGHT 1-F5 TRNS STAF 1-D12 WATER PIPES 1-G2 SWINGARM THEMISSTAT 1-C7 TOOLS 1-F10 STAILLIGHT 1-F5 TRNS STAF 1-G7 TOULSTATER PUMP 1-38 WATER PIPE 1-C7 1-G7 WATER PIPE 1-C7 1-00 STREF 1-B7 WATE
12 1-B 6 RC15E ENGINE NO. 2000022 TO 2008111 RC15E ENGINE NO. 2100012 TO 2103474 RC15E ENGINE NO. 2102802 TO 2103712	13	GRID MO. 1-B 6

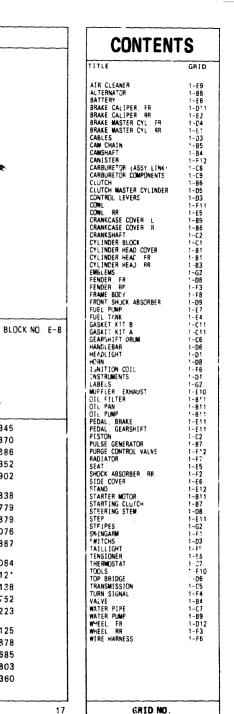
	PULSE GENERATOR • STARTING CLUTCH	
	$ \begin{array}{c} 17 \\ 17 \\ 17 \\ 19 \\ 19 \\ 19 \\ 19 \\ 10 \\ 10 \\ 10 \\ 10 \\ 10 \\ 10 \\ 10 \\ 10$	CONTENTS AIR CLEANER 1-89 AIR CLEANER 1-89 ALTERNATOR 1-88 BATTERNATOR 1-88 BATTERNATOR 1-88 BATTERNY 1 E6 BRAKE CALIPER FR 1-21 BRAKE CALIPER RR 1-22 BRAKE MASTER CYL FR 1-104 BRAKE MASTER CYL FR 1-21 CAM CHAIN 1-85 CAMSTER CYL FR 1-12 CAMSTER CYL FR 1-12 CAMSTER CYL FR 1-12 CAMSTER CYL FR 1-12 CAMBURETOR COMPONENTS 1-03 CUTCH MASTER CYLINDER 1-03 CONTAL LEVERS 1-03 CONTAL LEVERS 1-03 CONTAL LEVERS 1-03 CONTAL EVERS 1-03 CONTAL LEVERS 1-03 CONTAL LEVERS
VF750F 83 V	VF750F 83 VF750F 84 V V V V V V V A Composition Composit	FRAME BODY 1-58 FROMT SUCK ABSORBER 1-00 FUEL PUMP 1-E7 GASKET KIT B 1-C11 GASKET KIT B 1-C11 GASKET FT DRUM 1-C6 HADULEBAR 1-01 HGNIT KIT A 1-101 HGNIT KIT A 1-01 HADLIGHT 1-01 HGNI 1-C6 HADLIGHT 1-01 HGNITION COLL 1-F6 INSTRUMENTS 1-01 LABELS 1-G2 MUFFIER EXHAUST 1-B11 DIL PAN 1-B11 DIL PAN 1-B11 PEDJL BGAKE 1-C11 PEDJL GASKIFT 1-B11 PUNP 1-B11 SCAT 1-C2 PURGE CONTADL VALVE 1-72 STARTEN MOTOR

RC15E ENCINE NO 2000022 TO 2:08111 RC15E ENGINE ND 2100012 TO 2103474

RC15E ENGINE NO 2102802 TO 2103712

1-B 7





339 - BMB2 - 8

PART NUMBER

11631-MB2-000

11631-MB2-010

11636-MB0-000

31100-MB2-004

1 11641-MB2-000

1 11642-MB0-000

1 31100-MB2-691

1 31110-MB2-004

1 31110-MB2-690

1 31120-MB2-690

1 31120-MB2-691

1 31130-MB4-000

1 35610-MB2-003

1 35753-MB2-010

1 90023-HA7-670

1 90023-428-000

2 93500-06012-0A

31130-MBC-000

35753-MB2-000

31120-MB2-004

IONDA

1426345

1791870

1240886

1426352

1240902

1428838

1853779

1428879

1792076

1428887

1792084

184112*

1243138

1434752

1439223

1429125

1853878

2104685

0684803

0182360

CODE

0

Û.

1

1

SERIAL NUMBER

TO

.....

----- 2003114

FROM

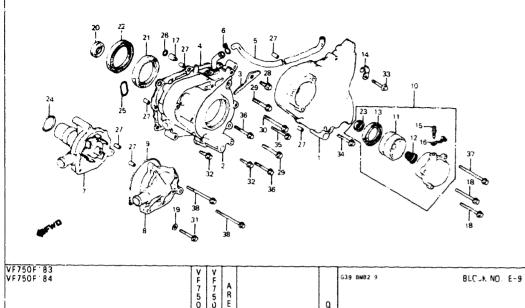
.....

RC15E ENGINE NO 2000022 TO 2008111 RC15E ENGINE NO 2100012 TO 2103474 RC15E ENGINE NO 2102802 TO 2103712

--B 8

		CONTENTS		
	$\begin{array}{c} \begin{array}{c} \begin{array}{c} \begin{array}{c} \begin{array}{c} \end{array}{} \end{array}{} \end{array}{} \end{array}{} \end{array}{} \end{array}{} \end{array}{} \end{array}{} \end{array}{} \end{array}{$	TITLE G AIR CLEANER I ALTERNATOR I BATTERY BRAKE CALIPER FR I BRAKE CALIPER FR I BRAKE MASTER CYL FR I BRAKE MASTER CYL RR I CABLES CALIPER F CABURETOR (ASSY LINK) I CABURETOR COMPONENTS I CLUTCH ASSTER CYLINDER I CONTCH ASSTER CYLINDER I COWIL CYLINDER I COWL RR I		
7 7 A 5 5 R 0 0 E F F A 8 8 C 3 4 0 R	BLOCK NO E-8 VF750F'83 VF750F'84 VF750F'84 VF750F'84 S 8 C S 8 8 C S 7 7 S 8 C S 8 8 C S 7 S 7 S 7 S 8 S 8 C S 7 S 7 S 7 S 7 S 7 S 7 S 7 S 7 S 7 S 7	CRANKCASE COVER L I CRANKCASE COVER R CRANKSASE COVER R CRANKSHAFT CYLINDER HEAD COVER CYLINDER HEAD COVER CYLINDER HEAD FR CYLINDER HEAD FR CYLINDER HEAD RR I EMBLEMS FENDER FR FENDER FR FROMT SHOCK ABSORBER FUEL TANK GASKET KIT B GASKIT KIT A GASKET KIT B GASKIT KIT A GASKET KIT B GASKIT KIT A GASKET KIT B GASKIT KIT A GASKIT SI CIL TANK HORN CIL PUMP CIL PAN OIL FLITER CIL PAN OIL FLITER CIL FAN FISTON FISTON		
DESCRIPTION 3 4 E SERIAL NUMBER FROM E HONDA Q BOLT FLANGE 6X12 3 4 1 96000-06012-00 08236	NO DESCRIPTION 3 4 E FROM TO Q PART NUMBER CODE	OL FILTER DIL PAN OIL PUMP PEDAL BRAKE		
BOLT FLANGE 6X12 3 4 1 96000-06012-00 08236 BOLT FLANGE 6X12 3 4 1 96001-06012-00 21059 BOLT FLANGE 6X18 3 4	300 2 COVER COMP., L INNER 3 4 1 11661-MB2-000 1426378 105 3 GUIDE, DRIVE CHAIN 3 4 1 11663-MB2-000 1426378 757 4 GASKET, L. INNER COVER 3 4 1 11666-MB2-000 1426394	PURGE CONTROL VALVE 1 RADIATOR 1 SEAT 1		
BOLT FLANGE 6X30 3 4 1 96001-06020-00 25291 BOLT FLANGE 6X35 3 4 10 96000-06035-00 07990 BOLT FLANGE 6X35 3 4 10 96001-06035-00 21122	080 7 PUMP COMP, WATER 3 4 1 19200-MB2-000 1427962	SHOCK ABSORBER RR 1 SIDE COVER 1 STARTER MOTOR 1 STARTER MOTOR 1 STARTER MOTOR 1 STARTER STEM 1 STERING CLUTCH 1 STERING STEM 1 SWINGARM 1 SWITCHS 1 TAILLIGHT 1 TENSIONER 1 THERMOSTAT 1 TOOLS 1 TOP BRIDGE 1 TRANSWISSION 1 TURN SIGNAL 1 VALVE 1 WATER PIPE 1		
	10 CYLINDER ASSY. CLUTCH SLAVE 3 4 1 22860-MB2-003 1428242 11 PISTON, SLAVE CYLINDER 3 4 1 22863-M80-003 1242627 12 SPRING, SLAVE CYLINDER 3 4 1 22864-M80-003 1242635 13 CUP. PISTON 3 4 1 22856-MB0-G03 1242635 14 CLAMP, WIRE 3 4 1 32922-M82-000 1424928	TATLELOND TENSIONER THERMOSTAT TOOLS TOP BRIDGE TRANSWISSION TURN SIGNAL VALVE WALER PIPE		
	15 SCREW. BLEEDER 3 4	WATER PUMP 1 WHEEL, FR 1 WHEEL, FR 1 WHEEL, RR 1 WIRE HARNESS 1		
	1-B 9	GRID NO.		

LEFT CRANKCASE COVER . WATER PUMP

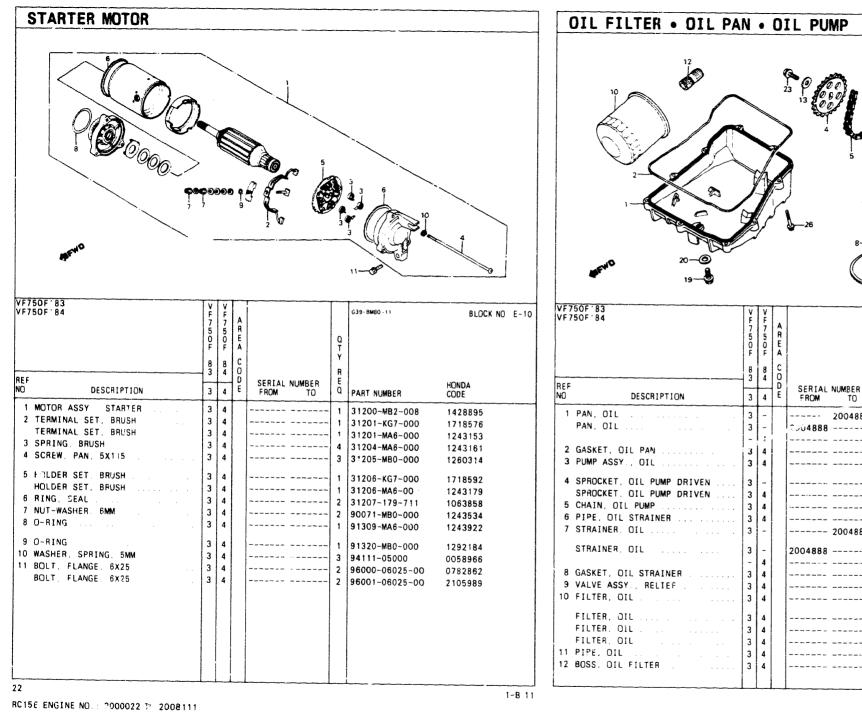


I THE REAL PROPERTY AND ADDRESS OF THE REAL PROPERTY AD

R E Q	PART NUMBER 91204-MB0-003	HONDA CODE
Q 1 1		
1	01204 MPO 002	
1	31204-003	1331099
	91204-MB0-013	2952943
1	91206-MB2-000	1477769
1	91206-MB2-003	1431360
1	91206-MB2-004	170 85 69
1	91207-MB2-003	1431378
1	91207-MB2-004	1477777
1	91209-MB0-003	1243872
1	91302-MB0-013	1435114
1	91303-MB2-003	1431402
1	91303-MB2-004	1494939
1	91308-MB0-003	1260835
6	94301-08140	0069310
1	95700-08020-00	0477463
1	95701-08020-00	2552552
2	95700-08035-08	0673442
2	95701-08035-08	2563260
1	95700-08068-08	0252361
1	95700-08070-08	0525519
1	96000-06025-07	1251941
	1 6 1 1 2	

VF750F'84	F	V F 7	A				BLOCK NO E-9	CONTENTS
EF DESCRIPTION 32 BOLT. FLANGE. 6X28 BOLT. FLANGE. 6X28 33 BOLT. FLANGE. 6X28 34 BOLT. FLANGE. 6X32 35 BOLT. FLANGE. 6X32 36 BOLT. FLANGE. 6X35 37 BOLT. FLANGE. 6X35 38 BOLT. FLANGE. 6X40 39 BOLT. FLANGE. 6X40 30 BOLT. FLANGE. 6X40 36 BOLT. FLANGE. 6X45 37 BOLT. FLANGE. 6X45 37 BOLT. FLANGE. 6X60 38 BOLT. FLANGE. 6X60	F750F8333333333333333333333333333333333333	F	A R E A C U D E	SERIAL NUMBER FROM TO	QTY REQ 221111122 11122	PART NUME ER 96000-06028-00 96001-06028-30 96000-06032-07 96001-06032-07 96001-06035-07 96000-06040-00 96001-06045-00 96001-06045-00 96001-0605-07 96001-0605-07 96001-0605-07	HONDA CCDE 0799072 2106003 1292242 2458766 0807362 2423891 3682870 2106037 0807370 2106045 1244003 2831659 1417815 2479665	AIR CLEANER I-EG AIR CLEANER I-EG AITERNATOR I-BB BATTERN I-EG BATTERN I-EG BAAKE CALIPER FR I-EG BRAKE MASTER CYL FR I-EZ CAM CHAIN I-BS CAMSHAFT I-BA CAMSURETOR (ASSY LINK) I-CG CABURETOR (ASSY LINK) I-GE CANBURETOR COMPONENTS I-CO CUITCH MASTER CYLINDER I-DS CONT I-ES CANUCH READ FR I-BS CANKSHAFT I-C2 CVINDER BLOCK I-C1 CUTCH MASTER COVER I-BS CANICH HEAD FR I-BS
								OIL PAN 1-811
							21	WHEEL RR 1-E3 WIRE HARNESS 1-F6

RC15E ENGINE NO 2000022 TO 2008111 RC15E ENGINE NO. : 2100012 TO 2103474 RC15E ENGINE NO. : 2102802 TO 2103712



				CONTEN	TS
				TITLE	GF
				AIR CLEANER ALTERNATOR	1-
				BATTERY	1-
	-			BRAKE CALIPER FR	1-
	0-14			BRAKE CALIPER RR BRAKE MASTER CYL FR	1- 1-:
	220			BRAKE MASTER CYL RR	1-
	a Pa			CABLES CAM CHAIN	1-
(10 - 20 ·	-		CANSHAFT	1-
	SHAT	3		CANISTER CARBURETOR (ASSY LINK)	1- 3-1
		15-0		CARBURETOR COMPONENTS	1-1
	all log	/ "A		CLUTCH MASTER CYLINDER	1-: 1-:
e,		M		CONTROL LEVERS	1-1
10				COWL RP.	1-
				CRANKCASE COVER L CRANKCASE COVER R	1-1
	25	~ −15//		CRANKCASE COVER R CRANKSHAFT	1-
	24-0-17			CYLINDER BLOCK CYLINDER HEAD COVER	1-
	A ¹	P/1		CYLINDER HEAD FR	1 - 1 -
1		\bigcirc "		CYLINDER HEAD RR EMBLEMS	1-1
)}, Ŭ∪			FENDER FR	1-(
Í				FENDER, RR FRAME BODY	1-
				FRONT SHOCK ABSORBER	1-1
_				FUEL TANK	1-1
39	- 3MB 2 - 10	BLOCK NO	F [1]	GASKET KIT B	1-(
		BLOCK NO	· · ·	GASKIT KIT A GEARSHIFT DRUM	1-(}-(
				HANDLEBAR	1-6
				HEADLIGHT HORN	1-(1-[
				IGNITION COIL	1-1
				INSTRUMENTS	1-1 1-(
				MUFFLER EXHAUST	1-1
	RTNUMBER	HONDA		OIL FILTER DIL PAN	1-
		CODE		OIL PUMP	1-1
1	210-MB2-000	1426279		PEDAL BRAKE PEDAL GEARSHIFT	1-1 1-1
í	210-MB2-010	1541259		PISTON	1-1
12	210-MB2-010	1541259		PULSE GENERATOR PURGE CONTROL VALVE	1-1 1-1
1:	315-MBO-010	1441724		RADIATOR	1-1
5	100-MB2-000	1427038		SHOCK ABSORBER RR	1- 1-
				SIDE COVER STAND	1-
5	134-MBO-000	1241652		STARTER MOTOR	. 1-1
•	134-MB0-010	1780964	1	STARTING CLUTCH STEERING STEM	1- 1-
	136-MBO-003	1241660		STEP	1-
5	151-MB2-000	1427046		STRIPES SWINGARM	1-(1-f
5 5				SWITCHS	1-[
5 5 5	153-MB0-000	1241686		TAILLIGHT	1-8 1-8
5 5 5 5				TENSIONER	
5 5 5 5 5	153-MB2-000	1441740		TENSIONER THERMOSTAT	
5 5 5 5 5	153-MB2-000			THERMOSTAT TOOLS	1-1
5555555	153-MB2-000 153-MB2-000	1441740		THERMOSTAT TOOLS TOP BRIDGE TRANSMISSION	1-1 1-(1-(
55555555	153-MB2-000 153-MB2-000 154-425-000	1441740 1441740		THERMOSTAT TOOLS TOP BRIDGE	1-0 1-6 1-0 1-0 1-6
5 5 5 5 5 5 5 5 5	153-MB2-000 153-MB2-000 154-425-000 220-MB0-010	1441740 1441740 0716191		THERMOSTAT TOOLS TOP BRIDGE TRANSMISSION TURN SIGNAL VALVE WATER PIPE	1- 1-(1-(1- 1-[1-[
555555555	153-MB2-000 153-MB2-000 154-425-000 220-MB0-010 410-MB0-003	1441740 1441740 0716191 1416064 1241702		THERMOSTAT TODUS TOD BAIDGE TRANSMISSION TURN SIGNAL VALVE WATER PIPE WATER PIPE WHTEL FR	1- 1-(1- 1- 1- 1-(1-
5555 55555 5	153-MB2-000 153-MB2-000 154-425-000 220-MB0-010 410-MB0-003 410-MB3-003	1441740 1441740 0716191 1416064 1241702 1811058		THERMOSTAT TODLS TOD BAIDGE TRANSMISSION TURN SIGNAL VALVE WATER PIPE WATER PIPE WHEEL FR WHEEL FR	1-1 1-0 1-0 1-6 1-6 1-6 1-6 1-6
5555 55555 55	153-MB2-000 153-MB2-000 154-425-000 220-MB0-010 410-MB0-003 410-MB3-003 410-MB3-003 410-MJ0-003	1441740 1441740 0716191 1416064 1241702		THERMOSTAT TODUS TOD BAIDGE TRANSMISSION TURN SIGNAL VALVE WATER PIPE WATER PIPE WHTEL FR	1-1 1-0 1-0 1-6 1-6 1-6 1-6 1-6
5555 55555 55	153-MB2-000 153-MB2-000 154-425-000 220-MB0-010 410-MB0-003 410-MB3-003 410-MB3-003 410-MJ0-003	1441740 1441740 0716191 1416064 1241702 1811058		THERMOSTAT TODLS TOD BAIDGE TRANSMISSION TURN SIGNAL VALVE WATER PIPE WATER PIPE WHEEL FR WHEEL FR	1-1 1-0 1-0 1-6 1-6 1-6 1-6 1-6
5555 55555 5555	153-MB0-000 153-MB2-000 153-MB2-000 154-425-000 220-MB0-010 410-MB0-003 410-MB3-003 410-MJ0-003 410-MJ0-003 410-MJ0-000	1441740 1441740 0716191 1416064 1241702 1811058 1639611		THERMOSTAT TODLS TOD BAIDGE TRANSMISSION TURN SIGNAL VALVE WATER PIPE WATER PIPE WHEEL FR WHEEL FR	1-1 1-0 1-0 1-6 1-6 1-6 1-6 1-6
5555 5555 5555	153-MB2-000 153-MB2-000 154-425-000 220-MB0-010 410-MB0-003 410-MB3-003 410-MB3-003 410-MJ0-003 410-MJ0-003	1441740 1441740 0716191 1416064 1241702 1811058 1639611 3481355		THERMOSTAT TODLS TOD BAIDGE TRANSMISSION TURN SIGNAL VALVE WATER PIPE WATER PIPE WHEEL FR WHEEL FR	1- 1-(1-(1- 1-[1-[

SERIAL NUMBER

----- 2004887

----- -----

----- 2004887

TO

FROM

RC15E ENGINE NO. : 2100012 TO 2103474 RC15E ENGINE NO : 2102802 TO 2103712

1-B 11

OIL FILTER • OIL PA	N • OIL PUMP	an a		VF750F'83 VF750F'84	V V F F 7 7 A			BLOCK NO E-11	CONTENTS
			-3 15-0 70-15 11	REF DESCRIPTION 24 BOLT, FLANGE 6X45 25 BOLT, FLANGE 6X70 BOLT, FLANGE, 6X70 26 BOLT, FLANGE, 6X28 BOLT, FLANGE, 6X28	5 0 0 F A F F 8 C O 3 4 E 3 4 3 4 3 4 3 4 3 4 3 4 3 4 3 4 3 4 3 4	2 9	PART NUMBER 95701-06045-07 95700-06070-00 95701-06070-00 96000-06028-00 96001-06028-00	HONDA CODE 2410967 0698720 2427284 0799072 2106003	TITLE GU AIR CLEANER I ALTERNATOR I BATTERY I BRAKE CALIPER FR I BRAKE CALIPER FR I BRAKE MASTER CYL, FR I BRAKE MASTER CYL, FR I BRAKE MASTER CYL, FR I CABLES I CANGHAFT I CANGHAFT I CANGHAFT I CANGHAFT I CANGHAFT I CANGHAFT I CUTCH MASTER CYLINDER I CONTROL LEVERS I CONL RR I COML RR I CRANKCASE COVER R I CRANKCASE COVER R I CRANKCASE COVER R I CHINDER BLOCA I CYLINDER BLOCA I CYLINDER HACA COVER I
F750F 83 F750F 84	V V F F 7 7 7 5 5 7 F F A 8 8 C 3 4 D 5 5 7 F F A 8 8 C 3 4 D	G39 BM82-10 Q T Y R E	BLOCK NO. E-11						CYLINDER HEAD FR 1-5 CYLINDER HEAD RR 1-C FENDER FR 1-C FENDER, RR 1-C FRONT SNOCK ABSORBER 1-C FUEL PUNP 1-F FUEL PAKE 1-C GASKET KIT B 1-C GASKET KIT B 1-C GASKET KIT B 1-C GASKET KIT A 1-C GASKET KIT A 1-C GASKET KIT A 1-C GASKET KIT B 1-C IGNATION COLL 1-C HEAD LIGHT 1-C HEAD LIGHT 1-C HORN 1-D IGNITION COLL 1-F INSTRUMENTS 1-C MUFFLER, EXHAUST 1-C
D DESCRIPTION 13 WASHER. SHIFT DRUM STOPPER WASHER. 6X2 3 14 PIN KNOCK, 8X14 15 O-RING 14 6X3 7 (ARAI) 16 O-RING, 18 5X2 4 (ARAI)	3 4 E SERIAL NUMBER FROM TO 3 -	C PART NUMBER 1 90487-MB0-000 1 90488-ME0-000 1 90701-MB4-000 2 91309-M30-003 1 91211-MB0-003	HONDA CODE 1243566 124354 1385509 1260843 1260850						DIL FILTER 1-E OIL PUMP 1-B DIL PUMP 1-B PEDAL BRAKE 1-E PISTOM 1-E PUISE GENERATOR 1-C PURGE CONTRAL VALVE 1-F RADIATUR 1-F SEAT 1-F
7 O-RING 14 7X2 2 O-RING 14 7X2 2 B O RING 7 8X2 2 O-RING 7 8X2 2 9 BOLT DRAIN PLUG 12MM	3 4 3 4 3 4 3 4	1 91313-MB0-003 1 91313-MG7-004 1 91308-283-000 1 91313-393-003 1 92800-12000	1260868 3353620 0076497 0446922 0053975						SIDE COVER 1-E STAND 1-E STARTER MOTOR 1-B STARTING CLUTCH 1-B STEEPING STEM 1-D STEP 1-C STRINGARM 1-F SWITCHS 1-F
0 GASKET DRAIN PLUG 1 PIN. SPLIT, 2 0X25 PIN. SPLIT 2 0X32 PIN. SPLIT 2 0X35 2 PIN DOWEL, 8X14 0 000 C 1000	3 4 3 4 3 4 3 4 3 4	1 94109-12000 1 94201-20250 1 94201-20320 1 94201-20350 1 94201-20350 1 94301-08140	0171868 0058370 0145607 0058388 0069310						TAILLIGHT 1-F TENSIONER 1-B THERNGSTAT 1-C TOD TOD TOP BRIDGE 1-D TRANSMISSION 1-C TURN SIGNAL 1-F VALYE 1-B WATER ;: JPE 1-C WATER JUNE 1-B
3 BOLT. FLANGE 6X14 BOLT FLANGE. 6X14 BOLT HEX 6X16 4 BOLT. FLANGE 6X45 BOLT. FLANGE. 6X45	3 - 3 - - 4 3 4 - - - -	1 957C0-06014-08 1 95701-06C14-08 1 90021-KE8-000 1 95700-06045-00 1 95701-06045-00	0840587 2374742 1768290 0687830 2529089						VAIVE 1-PE 1-B WATER / I-PE 1-C WATER POMP 1-B WHEEL, FR 1-D WHEEL, RR 1-E WIRE HARNESS 1-F
155 ENGINE NO 2000022 TO 2008111		LL	1-B 12	L			L	25	GRID NO.

1-B 12

	•						
2 26 -		9		\$ 21-4	21	16	
	3 10		J.	15	Ú		
22-9 6-12			-	6) J		SSEL C	
	Ś	7	D-1		S		
	D	Ţ		18-1		12 9	12
		6		18-1	>	24 9 0	.13
	Ĵ,	(M)		Pre I Fer	€⁄,	9-1 - 4	
17	~ 4	V	7-	- III		14. 4.1	
▲_17			S.	-30 19 20 23 27			
						a a 1 a	
A A A A A A A A A A A A A A A A A A A						1.	
-						ě	6-6
750F 83 750F 84	Ý	V F	Γ			639 BM82 11	BLOCK NO E-12
	F 7	7	A				DEDCK NO E-12
	5	5	R E		Q		
	F	0 F	A		Ť		
	83	8	C				
	-13	4	D	SERIAL NUMBER	R		HONDA
DESCRIPTION	3	4	E	FROM TO	ē	PART NUMBER	HONDA CODF
BLOCK SET CYLINDER	3	-	Γ		1	11000-MB2-000	1401546
BLOCK SET, CYLINDER	3	-	İ		1	11000-MB2-010	1708023
DI OOK OFT ON THE	-	4		2103273	1	11000-MB2-010	1708023
BLOCK SET CYLINDER	3	4			1	11000-MB2-040	2395739
BLOCK SET, CYLINDER	-	4		2103274	1	11000-MB2-030	2395721
TUBE A. BREATHER	3	4			1	11105-MB2-000	1426261
PLATE, OIL SEPARATE	is	4			1	11140-MB0-000	1240761
CAP. MAIN GALLERY	3	1			1	11207-MB0-000	1240779
CLIP BREATHER TUBE	3	4	ĺ		1	17554-MB0-000	1260264
SWITCH ASSY . OIL PRESSURE	3	4			1	35500-MB9-004	1087204
	3	4			1	35500-MJ0-004	'734599
SWITCH ASSY . OIL PRESSURE	3	4			;	35500-MJ4-004	851955
SWITCH ASSY _ OIL PRESSURE SWITCH ASSY _ OIL PRESSURE		4			1	35500-MJ4-014	1876721
	3		£	, i i i i i i i i i i i i i i i i i i i		90014-MB0-000	12 43 393
SWITCH ASSY OIL PRESSURE SWITCH ASSY . OIL PRESSURE	3	-			5	1	·. •J /JJ
SWITCH ASSY OIL PRESSURE SWITCH ASSY . OIL PRESSURE		- 4			5 5	90014-MB0-010	1708536
SWITCH ASSY OIL PRESSURE SWITCH ASSY . OIL PRESSURE EOLT. UBS. 9X78 BCLT. UBS. 9X88	3	- 4			5	90014-MB0-010	1708536
SWITCH ASSY OIL PRESSURE SWITCH ASSY . OIL PRESSURE EOLT. UBS. 9X78 BCLT. UBS 9X88 BOLT. UBS 9X98	3 - 3	- 4 4			5 4	90015-MB0-000	1243401
SWITCH ASSY OIL PRESSURE SWITCH ASSY OIL PRESSURE EOLT, UBS, 9X78 BCLT, UBS 9X88 BOLT, UBS 9X98 BOLT, UBS 9X98	3 - 3 3	- 4			5 4 5	90015-MB0-000 90016-MB0-000	1243401 1243419
SWITCH ASSY OIL PRESSURE SWITCH ASSY OIL PRESSURE EOLT. UBS. 9X78 BCLT. UBS 9X88 BOLT. UBS 9X98 BOLT. UBS 9X108 WASHER. SEALING. BMM	3 - 3 3 3	- 4 4 -			5 4 5 2	90015-MB0-000 90016-MB0-000 90442-MB0-00'	1243401 1243419 1243617
SWITCH ASSY OIL PRESSURE SWITCH ASSY OIL PRESSURE EOLT. UBS. 9X78 BCLT. UBS 9X88 BOLT. UBS 9X98 BOLT. UBS. 9X108 WASHER. SEALING 8MM WASHER. SEALING 6MM	3 - 3 3 3 3	- 4 4 - 4			5 4 5 2 2	90015-MB0-000 90016-MB0-000 90442-MB0-00' 90461-357-300	1213401 1243419 1243617 0353215
SWITCH ASSY OIL PRESSURE SWITCH ASSY OIL PRESSURE EOLT. UBS. 9X78 BCLT. UBS 9X88 BOLT. UBS 9X98 BOLT. UBS 9X98 BOLT. UBS. 9X1C8 WASHER. SEALING. BMM	3 - 3 3 3	- 4 4 -			5 4 5 2 2	90015-MB0-000 90016-MB0-000 90442-MB0-00'	1243401 1243419 1243617

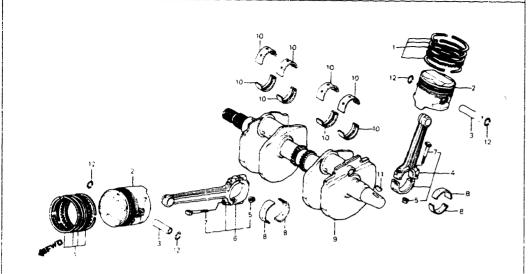
/+750F'84	F 7	F 7	A					BLOCK NO E-12	CONTENTS	j
	5 0 F	5 0 F	E			Q T			TITLE GR	GRID
	8	8 4			:	Y R			ALTERNATOR 1-	1-E9 1-88 1-E6
EF D DESCRIPTION	2	+	- p	SERIAL	L NUMBER TO	E Q	PART NJMBER	HONDA CUDE	BRAKE CALIPER FR 1- BRAKE CALIPER RR 1- BRAKE MASTER CYL FR 1-	1-D11 1-E2 1-D4
	3	1 1	Γ			- 1	91204-425-003	1027024	BRAKE MASTER CYL RR 1- CABLES 1-	1-E 1 1-D3
	3	4				- 1	91210-MB0-003	1260793	CAMSHAFT 1-	-85 -84
	3	4	1			- 1	91210-MBC-013	2248359	CANISTER 1-	-F12 -C8
	3	4	1			1	91314-MB0-003	1260876	CARBURETOR COMPONENTS 1-1	-C9
	3	4				- 1	94301-08140	0069317	CLUTCH MASTER CYLINDER 1-1	-86 -D5 -D3
	3	4				12	95700-06012-00	0487025	COWL 1-i	I-F11
	3	4				2	95701-06012-00	2105799	CRANKCASE COVER _ 1-	-E5 -89
	3	4			!	2	95700-06028-00	0483933	CRANKCASE COVER R 1-1 CRANKSHAFT 1-1	-86 -C2
	3	4				2	95701-06028-00	2105849	CYLINDER BLOCK 1-6	-61
	3	4	ĺ		·	2	95700-06032-00	0484477	CYLINDER HEAD FR 1-1	-81 -61 -83
	3	4				2	95701-06032-00	2105856	EMBLEMS 1-0	-G2
-	3	4		1		1	95700-06040-00	0483966	FENDER RA 1-1	-D8 -f3
	3	4				1	95701-06040-00	2410942	FRAME BODY 1-1	-F8 -D9
	3	4			!	2	95700-06045-00	0687830	FUEL PUMP 1-1	-67
	3	4				2	95701-06045-00	2529089	GASKET KIT B 1-0	-E4 -C11 -C11
	3	4	1			2	95701-06045-07	2410967	GEARSHIFT DRUM 1-0	-66
-	3	4				1	95700-06045-07	0799023	HEADLIGHT 1-E	-D6 -D1
	3	4				1	95700-06050-00	0483974	HORN 1-E	-D8 -F6
	3	4				1	95701-06050-00	2410975	INSTRUMENTS 1-1	-D1
	3	4				4	95700-06060-00	0687848	MUFFLER EXHAUST 1-1	-GZ -E10 -811
	3	4				4	95701-06060-00	2791119	OIL PAN 1-6	-811 -811
1	3	4				1	95700-06090-00	0484014		-811 -E11
	3	4				1	95701-06090-00	2533842	PEDAL GEARSHIFT 1-6	-E11
	3	4	1				95700-06100-07	1113612	PULSE GENERATOR 1-E	-C2 -B7
27 BOLT, FLANGE. 8X45	3	4				1	95700-08045-00	0496497	I RADIATOR 1-F	-F12 -F7
	3	4			!	1	95701-08045-00	2533859	SHOCK ABSORBER RR	-E5 -F2
	3	4			!	1	95700-08050-00	0687871	SIDE COVER 1-8	-E6 -E12
	3	4	1		!	1	95701-08050-00	2935740	STARTER MOTOR 1-E	-Bil
	3	4	1			1	95700-08080-00	0484048	STEERING STEM 1-D	-87 -D8
30 BOLT FLANGE, 6X12	3	4				3	96000-06012-00	0823666	STEP 1-6 STRIPES 1-0	-E11 -G2
BOLT, FLANGE, 6X12	3	4	1			3	96001-06012-00	2105930	SWITCHS 1-E	-F1 -D3
	3	4	1			1	96100-63040-00	G341644	TAILLIGHT 1-F	- F5 - B5
	. 1	1 '	1		I	1			THERMOSTAT 1-0	-C7
	. 1	1 '	1		1	1		:	TOP BRIDGE 1-E	- F 10 - D6
	. 1	1	1		1	1		:	TRANSMISSION 1-0	-C5 -F4
		1 1		ĺ	ļ	1		,	/ALVE 1-6	-B4
	. 1	1 '			1	1			WATER PUMP 1-E	-C7 -B9
2	. 1	1			1	1			WHEEL FR 1-D	-D12 -E3
	. 1	1 '			1	1	1			- F 6
1	ļ	1			1	1	1			
	1	1 1	1		1	1				
		1	ļ		ļ					
			L			L'	L	27	GFID NO.	
								4.1		
									1-C 1	

 RC15E ENGINE NO
 2100012 TO 2103474

 RC15E ENGINE NO
 2102802 TO 2103712

CRANKSHAFT . PISTON

CRANKSHAFT • PISTON



Crankshaft be iring selection (13300-MB0-010, ~2001586)

		i.	I clearance	mبر 52~28
	Cranishan 3 D 360	1		į
0.390		ರ ಎ.್.ಆಕ	າວ ຍະ ວ່າເ	0 0 16 2 0 24
4	- 0 008	D Grøøn	Brown	8
9	+ 5 508 + 0 016	-Brown	6 Bigcs	
	+0.016 +0.024	Busch	Bare .	A

Crankshaft bearing selection (13300-M80-020, 2001587~)

ini (Oif clearance 20~44 سبر

	Cranksheft G D 360	1	2	,
Crane . and - 2- 390		-6.00 8 0	3 0 00 6	0.008 0.016
•	0 • 0 008	f Y BROW	D Kurgeni	Brown
8	+ 0 008 + 0 016	D Green-	C Brawn.	- 8tat 1
· ·	+ 0 016 + 0 024	Brawn.	6 . Brar. 1	

Connecting rod bearing selection

(Oil clearance 28~-52 µm)

639 8480 '4*AB.E

1-C 2

	0 0 360 u		8	c
Lonnecting rod - D 398		0 0.006	0.008	0 016 0 024
	-0 008	E	D Greens	(Brown:
2	+ 0 008 + 0 016	0 Greeni	C (Brawn)	Buch,
3	-0016	C (Brown)	8 iBlack	A (Bhat

 RC15E ENGINE NO
 2000022 TO 2008111

 RC15E ENGINE NO
 2100012 TO 2103474

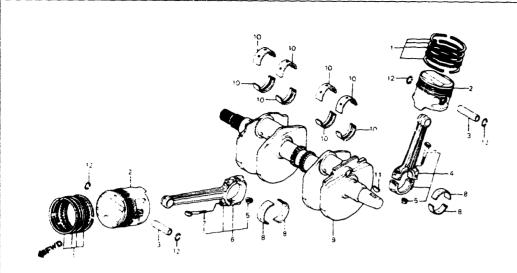
 RC15E ENGINE NO
 2102802 TO 2103712

28

CRANKSHAF															CONTENT
		c	on	nec	tin	g roc	selection	tabid							TITLE AIR CLEANER
	#1, #2 Cc	_	_				#3, #	·		ectin	ig re	ods	-	T	ALTERNATOR BATTERY BRAKE CALIPER FR
	#2 Rod code #1 Rod code	A	8	с	D	E	#4 Rod co #3 Rod code	\backslash	A	в	с	D	E		BRAKE CALIPER AR BRAKE WASTER CYL FR BRAKE WASTER CYL FR CABLES CAN CHAIN CANSHAFT CANISTER CARBURETOR (ASSY LINK) CARBURETOR (ASSY LINK) CARBURETOR (CMPONENTS CLUTCH CLUTCH MASTER CYLINDER
	A				•	•	A					•	•		CONTROL LEVERS COMIL COMIL RR
	B			•	ŀ	•	в				•	•	•		CRANKCASE COVER L CRANKCASE COVER R CRANKCHAFT
	C D	┝┤	•	•	•	+	C			•	•	•			CYLINDER BLOCK Cylinder Head Cover Cylinder Head Fr
	E		•	•	┢	+	D		•	•	•				CYLINDER HEAD RR EMBLEMS FENDER FR
			_	L	L	1	E		•	•					FENDER AR FRAME BODY FRONT SHOCK ABSORBER FUEL PLMP
750F 83 750F 84			F750F8	50F 84	A E A C			Q T Y R	C39	BWBC	·4CH	49*		BLOCK NO E-13	FUEL TANK GASKIT KIT B GASKIT KIT A GEARSHIFT NOLL HARDLEBAN HARDLEBAN HEADLIGHT HORN IGNITION COIL INSTRUMENTS LABELS MUFFLER EXHAUST
	IPTION		3		D E	SEP FRG	IAL NUMBEP M TC	E Q	PAR	IT NU	MBE	3		HONDA CODE	CIL FILTER DIL PAN DIL PUMP
RING SET. PISTO (NIPPON) RING SET. PISTO (TEIKOKU) RING SET. PISTO	N (STD)			4				4	130	D11-				1241025 1241033	PEDAL BRAKE PEDAL GEARSHIFT PISTON PULSE GENERATOR PURGE CONTROL VALVE RADIATOR SEAT SHOCK ABSORBER RP
(NIPPON) RING SET PISTO		:	3	4				4	130	011-	мво	-01	4	1513738	SIDE COVER STAND STARTER MOTOR STARTING CLUTCH
(NIPPON) RING SET PISTO		:	3	4	-			(4)	130	021-	MPG	-00	3	1244078	STARTING CLUTCH Steering Stew Step Stites Swingarw
(TEIKCKU) RING SET PISTO (TEIKOKU)	N (G 25)		3	4	-		2005051		130 130					1241041	SWITCHS TAILLIGHT TENSIONER THERMOSTAT
RING SET, PISTO (NIPPON) RING SET, PISTO			3	4	-			(4)	130	031-	мво	-00	3	1241058	TFOLS TOP BRIDGE TRAASMISSION TURN SIGNAL VALVE WATER PIPE
EIKOKU) RING SET PISTO				-	-		2005051	(4)	130	031-	мво	-00	4	1241066	WATER P:PE Water P:SMP WHEEL FR WHEEL BR WHEEL BR
(TEIKOKU) RING SET. PISTO (NIPPON)	N (O 75)		3	4	-			(4)	130)31-)41-				1513753	
								ĺ			-	-			

1-C 2

CRANKSHAFT . PISTON



Crankshaft bearing selection (13300-MB0-010,~2001586)

		(C	lil clearance	مر 28~52 م
\sim	Cranashan J D 36P			3
0.390		ი იკილი	006 د. פיע ט	0.016 2.124
•	0 • 0 008	0 .Green	C Brann:	6 0-0-1-
ŕ	+ J 308 + 3 316	(Brown	e Braca	8.4
	+ C 016 + U 074	B	-	A

Crankshaft bearing selection (13300-M80-020, 2001587~)

(Oil clearance 20~44 µm)

	Cranushert C C 360	,	2	د
0 190		900 0+ C	ି ସ ପର୍ବ	0.000 0.010
•	0 • 5 508	é Yanow	O Green.	é Bruwn
9	+ 5 508 - 6 016	D iúr ean	C (Brown.	ð Blart
	- 216	iBrown.	8 Bant	A Bur

Connecting rod bearing selection

100	beering	SELECTION		
	(Oil)	clearance	28~52	μmi
_				

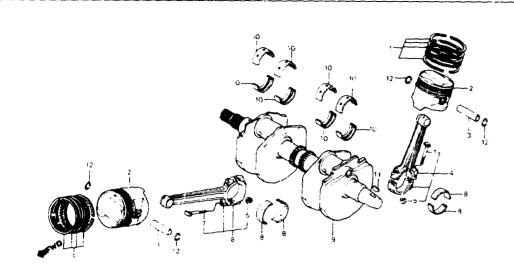
	Cranson 003660	*		c
Connecting		0 0 008	0.008	0.016 0.024
,	0 - 0 000	É	D Graan,	() ()
2	-0.004	0	(Brown)	-
3,	+0016 +0024	C (8/9wf))	8 iBlack	

RC15E ENGINE NO 2000022 10 2008111 RC15E ENGINE NO 2100012 TO 2103474 RC15E ENGINE NO 2102802 TO 2103712

30

VF750F 83 VF750F 84		V F 7	F 7	A				BLOCK NO E-13	CONTEN
		50	5		l	٥			TITLE
		ÌÈ	F	A		17			
		8	8	c		Y			ATH CLEANER ALTERNATOR
		- j 3	4	0		R			BATTERY
REF	DESCRIPTION	1	+	Ð	SERIAL NUMBER	E		HONDA	BRAKE CALIPER FR BRAKE CALIPER RR
	DESCRIPTION	3	4	Ľ	FROM TO	Ľ	PART NUMBER	CODE	BRAKE MASTER CYL FR
1 RING SI	T PISTON (0 75)								BRAKE MASTER CYL RR CABLES
(TEIKO	(U)	3	-		200505	1 (4)	13041-MB0-004	1241082	CAN CHAIN CANSHAFT
RING SI	T. PISTON (0 75)		i						CANISTER
(TEIKO)	(U)	3	4			-1:41	13041-MB0-014	1513761	CARBURETOR LASSY LINK: CARBURETOR COMPONENTS
RING SI	T. PISTON (1 00)					1			CLUTCH
(NIPPOP	4 3	3	4			-114:	13051-MB0-003	1239276	CLUTCH MASTER CYLINDER CONTROL LEVERS
						1		1205210	COWL
RING SE	T. PISTON (1.00)								COWL RR CRANKCASE COVER L
(TEIKO	(U)	3	-		200505	1 (4)	13051-MB0-004	1244086	CRANKCASE COVER R
RING SE	T, PISTON (1 00)								CRANKSHAFT CYLINDER BLOCK
(TEIKO	(U)	3	4			- (4)	13051-MB0-014	1513779	IV: INDER HEAD COVER
2 PISTON	(STD)	3	4			- 4	13101-MB0-010	1319300	LYLINDER HEAD FR CYLINDER HEAD RR
									ENBLEMS FENDER FR
PISTON		3	4			- 14 :	13102-MB0-010	1365071	FENDER AR
PISTON	(0 50)	3	4			- (4)	131C2-MB0-010	1365089	FRAME BODY
PISTON	(0 75)	3	4			- (4)	13:04-MB0-010	1365097	FRONT SHOCK ABSORBER
PISTON	(1 00)	3	4			- (4)	13105-MB0-010	1435122	FUEL TANK
3 PIN PI	STON	3	4			- 4	13111-480-000	1241140	GASKET KIT B GASKIT KIT A
4 000 40									GEARSHIFT DRUM HANDLEBAR
	Y A, CONNECTING	3	4			- 2	13201-MB0-010	1435130	HEADLIGHT
ROD ASS		3	4			- 2	13202-MB0-010	1437623	HORN IGNITION COIL
ROD ASS		3	4			- 2	13203-MB0-010	1437631	INSTRUMENTS
ROD ASS		3	4			- 2	13204-MB0-010	1437649	LABELS MUFFLER EXHAUST
ROD ASS	Y E CONNECTING	3	4			- 2	13205-MB0-010	1437656	DIL FILTER
E NUT CO	INNECTING ROD		4						GIL PAN GIL PUMP
1		3	1 1			- 8	13205-634-010	0549493	PEDAL BRAME
i	Y A CONNECTING	3	4			- 2	13206-MB0-010	1437664	PEDAL GEARSHIFT PISTON
ROD ASS		3	4			- 2	13207-MB0-010	1437672	PULSE GENERATOR PURGE CONTROL VALVE
ROD ASS		3	4			- 2	'3208-MB0-010	1435205	RADIATOR
ROD ASS	Y D. CONNECTING	3	4			- 2	13209-MB0-010	1435213	SEAT SHOCK ABSORBER AR
BOD ASS	Y E. CONNECTING	. 3	4			- 2	13210 VB0-010	1435331	SIDE COVER
	ONNECTING ROD		1 -			1	13210 400-010	1435221	STAND STARTER MOTOR
(NAGDYA		1,2	4				12204 680 004	0705.440	STARTING CLUTCH
	ONNECTING HOD	3	4			- 8	13204-689-004	0725416	STEERING STEN
(NAGOYA		3							STRIPES
1140017		3				- 8	13213-422-004	0690792	SWINGARM SWITCHS
8 BEARING	A, CONNECTING ROD	ł							TAILLIGHT
(BLUE)		. 3	4			- 8	13224-MB0-003	1260116	TENSIONER THERMOSTAT
1 .	A CONNECTING ROD					ľ	.5224 400 003	1200110	TOOLS
(BLUE)		3	4			- 8	13224-MB0-305	1352514	TOP BRIDGE TRANSMISSION
	A CONNECTING ROD	1					13224-100-305	1853514	TURN SIGNAL
(BLUE)		3	4			- 8	10004 100 004	2053000	WALVE WATER PIPE
10000		3	1 4			- •	13224-MB0-891	2053999	WATER PUMP WHEEL FR
BEARING	A CONNECTING HOD								WHEEL RR
(BLUE)		3	4			- 8	13224-MB0-892	3255692	WIRE HARNESS
	B CONNECTING ROD						· · · · · · · · · · · · · · · · · · ·	3233032	
(BLACK)		3	4			- 8	13225-MB0-003	1260124	
(befor)		3	1 1			0	13225-1100-003	1260124	
						1			
			1 1		1	1	1	1	1

CRANKSHAFT . PISTON



Crackshaft bearing selection (13300-M80-010, ~2001586) (Oil Clearance 28~52 µm)

		1	2	,
- 2 390		0 800 0	ಿ 306 ರೈಗಿಕ	u 516 2 324
	- 0 206	D Green		ð.
B	- 5 308 - 3 016	C Brown:	B. Biaci	a.
	· 0 0 · 6 · 0 014	8 1846 A 1	-	4

Crackshaft bearing selection (13300-M80-020, 2001587~)

ini clearance 20~44 (mi

	C-anashan 3.0.360	1	2)
C amage 0 390		-0 (×36 0	5 9 aos	0.0046 0.01m
•	0 • 0 00.6	é 7040m	D	Brann
9	-0000 -0015	D •Greens	. Brown:	e) •Beace
	+ 3 016 + 0 024	C Brown.	8 .0-a.s	4

Connecting rod bearing selection

(Ovt clearance	28~52	yarni)
----------------	-------	--------

	Creme pun 0 D 3642			С
Comering rod 0 390		ა ი იია	0 000 0 0 16	0 016 0 024
1	0 • C 000	E (Vallow)	C) (Grann)	(* o#^
1	+ 0 000 + 0 016	D (Green)	C Librown/	B IBlack
j	+ 0 016 + 0 024	C (Brown)	Bacs.	-

 RC15E
 ENGINE
 NO
 2000022
 TO
 2008111

 RC15E
 ENGINE
 NO
 2100012
 TO
 2103474

 RC15E
 ENGINE
 NO
 2102802
 TO
 2103712

32

1F750F 84	F ?	17	A				BLOCK NO E-13	CONTENT	IS
	101.211	404	Ë 4) 1 1 1	ļ			ITIT.E	GR
	3 3	5	10		i P			ALTERNATOR BATTERY	-
IEF IO DESCRIPTION	3	3	E D D	SERIAL NUMBER	G C	PART NUMBER	HONDA CODE	BRAKE CALIPER FR BRAVE CALIPER RR BRAKE MASTER CV: FR	1-1 1-1
P BEARING B CONNECTING BUD			•		1	1		BRAKE MASTER DYL RR CABLES	, !
(BLACK) BEARING B CONNECTING ROD	3	.1			i a	13225-MB0-291	2054005	CAN CHAIN CANSHAFT	
BLACK)	3	4		; 	8	13225-MB0-892	3045499	CANISTER CARBURETOR ASSY LINK CARBURETOR COMPONENTS	•-
BEARING C CONNECTING ROD		1						CLUTCH MASTER CYLINDER	•- 1-
(BROWN)	ذ	4			8	13226 MB2-003	260132	CONTROL LEVERS	
BEARING C, CONNECTING ROD (BROWN)	1		1					CONL AR CRANKCASE COVER L	1-
BEARING C. CONNECTING ROD	3	4	i i		8	13226 -MBU- 891	1054013	CRANKCASE COVER 9 CRANKSHAFT CYLINDER BLOCK	1-1 1-1 1-1
(BROWN)	3	4			8	13226-MB0-692	2926613	CYLINDER HEAD COVER	1- 1- 1-
BEARING D. CONNECTING ROD (GREEN)	3		Ì	l		1.2222 400 000		CYLINDER HEAD RR 1 1981 ENS	!- !-
	'	4			8	13227 MB0-003	1260140	FINDER FR FENDER BR	1-(1-(
BEARING D CONNECTING ROD (GREEN)	3	4			8	13227-MB0-891	2054021	FRAMT BODY FROMT SHOCK ABSORBER	1-
BEARING D CONNECTING ROD					0	3227 400-031	2054521	FUEL PAN FUEL TAN GASKET LI B	1.
GREEN)	3	4			8	13227-MB0-892	2956621	GASKIT KIT A GASKIT KIT A GEARSHIFT DA M	1-
BEARING E. CONNECTING ROD (YELLOW)	3	4			е	13228-MB0-003	1260157	HANDLEBAR HEADLIGHT	1-
BEAPING E CONNECTING ROD	-					1	,250-5	THORN TSNITION COIL	1- 1-
(YE'LLOW)	3	4			в	13228-MBC-891	2054039	INSTRUMENTS	1-
BEARING E CONNECTING ROD					1	1		MUFFLER EXHAUST UIL FTITER C'L PAN	1- 1- 1-
(YELLOW) 9 CRANKSHAFT COMP	3 3	4		2001586	3	13228-MB0-892 13300-MB0-010	2937829	DIL PUMP PEDAL BRAKE	1-
CRANKSHAFT COMP	3							PÉDAL GEARSHIFT PISTON	
CRANKSHAFT COMP	3	4				13300-NB0-020 3300-MB0-030	1506971 2317048	PULSE GENERATOR FURGE CONTROL VALVE	1-1 1-1
CRANKSHAFT COMP	3	4			1	13300-MB0-040	2424521	RADIATOR SEAT	1-
10 BEARING A CRANKSHAFT (BLUE) BEARING A. CRANKSHAFT (BLUE)	3	4			8	133 4-MB0-003	1260165	SHOCK ABSORBER RR SIDE COVER STAND	1-
· · · · · ·	3	4			8	1331MB0013	2016962	STARTER WOTOR STARTING CLUTCH	1- 1- 1-
BEARING B. CRANKSHAFT (BLACK) BEARING B. CRANKSHAFT (BLACK)	3	4			8	13315-190-003	1260173	STEERING STEM	1 - 1 -
BEARING C CRANKSHAFT (BEACK)	3	4			8	13315-ME7-013 13316-MBC 003	2016970 1260181	STRIPES SWINGARM	۱- (۱-
BEARING C. CRANKSHAFT (BROWN)	3	4			8	13316-MBC- 13	2016988	SWITCHS	1-
BEARING D CRANKSHAFT (GREEN)	3	4			8	13317-MBO-c-	1260199	TAILLIGHT TENSIONER THERMOSTAT	1- 1-
BEARING D CRANKSHAFT (GREEN)	3	4			8	13317-MB0-01_	2016996	TOOLS	1 - 1 -
BEARING E CRANKSHAFT (YELLOW)	3	4			8	13318-MB0-003	1250207	TRANEWISJION TURN LIGNAL	1-1
1 KEY, WOODRUFF	3	4			1	90741-413-000	0957571	VALVE WATER PIPE	1-1 1-1
2 CLIP PISTON PIN, 18MM	3	4	ļ		8	94601-18000	317305	WATER PLMP	1-
								WHEEL FR WHEEL FR WIRE HARNESS	1- 1- 1-
				1					
					l				
			L						
							33	GRID NO.	

G 19 - BMBO 14'48 F

1-C 4

1-C 4


							20 21
750F 83 750F 84	VF750F 83	1 22 7 7 7 7 7 7 7 7 7 7 7 7 7 7 8 4	AREA COD	SERIAL NUMBER	OTY RE	G28	BLOCK NO E-14
DESCRIPTION	3	4	Ē	FROM TO	ā	PART NUMBER	HONDA CODE
MAINSHAFT (15T) PLATE BEARING SETTING PLATE BEARING SETTING COUNTERSHAFT COMP COUNTERSHAFT COMP GEAR COUNTERSHAFT LOW (4:T) GEAR COUNTERSHAFT LOW (4:T) COLLAR 22X13 6 GEAR MAINSHAFT SECOND & THIRD (19T 22T) GEAR. COUNTERSHAFT SECOND (36T) GEAR COUNTERSHAFT SECOND	3 3 3 3 3 3 3 3 3 3 3 3 3 3 3 3 3 3 3	4 - 4 4 4 4 4 4 4 4	AAC	2103112	1 1 1 1 1 1 1 1 1 1 1 1 1 1 1 1 1 1 1 1	23211-MB2-000 23212-MB0-000 23212-MB0-010 23220-MB2-000 23220-MB2-000 23220-MB2-020 23220-MB2-020 23220-MB6-680 23421-MB2-000 23421-MB2-000 23422-MB2-000 23431 MB2-000 23441-MB2-000 23441-MB2-000	1428283 1242684 1781582 1428291 1428291 1850247 2499143 1428309 1428309 1698950 1428317 1428325 1428333 1428333
GEAR COUNTERSHAFT SECOND (36T) 3 GEAR: CCUNTERSHAFT THIRD (33T) 9 COLLAR: SPLINE, 28X15 5	3	1	AC		1	23441-MB6-000 23461-MB2-000 23462-MB2-010	1698984 1428341 2053486

F750F 83 F750F 84	V F 7	V F 7	A				BLOCK NO E-14	CONTEN	TS
	5 0 F	5	R E A		Q T Y			TITLE	GRID
EF	83	84	000	SERIAL NUMBER	RE		HONDA	AIR CLEANER ALTERNATOR BATTERY BRAKE CALIPER F:	69 1-E4 1-E6 1-D1
O DESCRIPTION	3	4	E	FROM TO	٥	PART NUMBER	CODE	BRAKE CALIPER RE BRAKE MASTER CYL FR	1-E2 1-D4
10 GEAR, MAINSHAFT FOUTH (25T) 11 COLLAR, 25X14 12 GEAR COUNTERSHAFT FOURTH	3 3	4			1	23471-MB2-000 23472-MB2-000	1428366 1428374	BRAKE MASTER CYL RR CABLES CAM CHAIN CAMSHAFT CANISTER	1-E1 1-D3 1-B5 1-B4 1-F12
(31T)	3	-			1	23481-MB2-000	1428382	CARBURFTUR LASSY LINK.	1-C8 1-C9
	-	4	A		1	23481-MB2-000	1428382	CLUTCH CLUTCH WASTER CYLINDER	1~86 1-D5
GEAR COUNTERSHAFT FOURTH	-	4	AC		1	23481-MB6-000	1698992	CONTROL LEVERS COWL COWL RR	1-D3 1-F11 1-E5
13 GEAR, MAINSHAFT FIFTH (27T)	3	4	1		•	23491-MB2-000	1428390	CRANKCASE COVER L CRANKCASE COVER R	1-89 1-86
14 COLLAR, SPLINE, 25X18 5	3	4			1	23492-MB2-000	1428408	CRANKSHAFT CYLINDER BLOCK	1-C2 1-C1
15 GEAR, COUNTERSHAFT FIFTH (291)	3	4			1	23501-MB2-000	÷428416	CYLINDER HEAD COVER CYLINDER HEAD FR CYLINDER HEAD RR	1-81 1-81 1-83
16 SPROCKET, DRIVE (17T)	3	4			1	23801-438-000	1051838	ENBLENS Fender fr	1-G2 1-D8
17 GUIDE, RING 18 RING, DAMPER	3	4			1	23820-438-003	1051846	FENDER RR FRAME BODY	1-F3 1-F8
19 PLATE A, THRUST 1 45MM	3	4	1		1	23821-MB2-000 23901-567-319	1441807 0768572	FRONT SHOCK ABSORBER	1-D9
20 BOLT, FLANGE 6X20	3	4	1		2	90020-438-000	0766493	FUEL PUMP FUEL TANK	1-E7 1-E4
21 BOLT. SPECIAL, 10MM	3	4				90037-422-003	1053032	GASKET KIT B GASKIT KIT A GEARSHIFT DRUM	1-C11 1-C11 1-C6
22 WASHER, THRUST, 25MM	3	4			1	90451-MB2-000	1431329	HANDLEBAR HEADLIGHT	1-D6 1-D1
23 WASHER, THRUST, 22MM	3	4			1	90453-704-000	0417238	HORN IGNITION COIL	1-D8
24 WASHER, THRUST, 20MM	3	4			1	90454-428-000	0684902	INSTRUMENTS	1-D1
WASHER THRUST, 20X0 90	3	4			1	90456-MB0-770	1312750	LABELS MUFFLER EXHAUST DIL FILTER	1-G2 1-E 10 1-B 1 1
25 WASHER, 10 2MM	3	4	1		1	90459 422-000	0691287	GIL PAN GIL PUNP	1-811 1-811
26 WASHER THRUST, 29MM	3	4			1	90461-MB2-000	1434612	PEDAL BRAKE	• E • 1
27 WASHER, LOCK, 28MM 28 ORIFICE, PLATE	3	4				90462-MB2-000	1434620	PEDAL, GEARSHIFT PISTON	1-E11 1-C2
29 CIRCLIP, 25MM	3	4			1	90558-MB0-000 90601-300-000	1251396 0193482	PULSE GENERATOR PURGE CONTROL VALVE RADIATOR	1-87 1-F12 1-F7
30 CIRCLIP, 28MM	3	4			2	90601-422-000	0691303	SEAT SHOCK ABSORBER RR	1-E5 1-F2
31 BEARING, NEEDLE, 20MM	3	4			1	91022-415-008	0670976	SIDE COVER STAND	1-E6 1-E12
32 O-RING, 9 8X2 4	3	4			1	91305-422-000	0688986	STARTER MOTOR STARTING CLUTCH	1-811 1-87
33 SCREW, FLAT, 6X16	3	4			1	93600-06016-0A	0805358	STEERING STEM	1-D8 1-E11
34 BOLT, FLANGE, 8X28	3	4			3	95700-08028-08	0412601	STRIPES SWINGARM	1-G2 1-F1
35 BOLT, FLANGE 6X16 BOLT, FLANGE, 6X16	3	4			2	96000-06018-00	1113687	SWITCHS TAILLIGHT	*-D3 1-F5
36 BEARING, RADIAL BALL, 6305	3	4			2	96001-06016-00 96100-63050-00	2105955 0674408	TENSIONER THERMOSTAT	1-85 1-67
	1	ľ					0074408	TOOLS TOP BRIDGE	1 F10 1-D6
	ļ							TRANSMISSION TURN SIGNAL	1-C5 1-F4
								VALVE WATER PIPE	1-B4
								WATER PUMP	1-C7 1-B9
								NHEEL FR NHEEL AR	1-D+2 1-E3
					Í			WIRE HAPVESS	1-F6
	1								
				l					-
							35	GRID NO.	
								1-C	5

,

 AC15E ENGINE NO
 2100012 TC 2103474

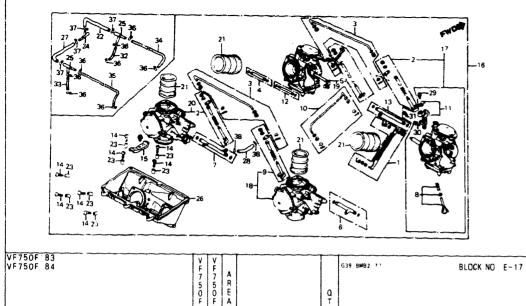
 RC15E ENGINE NO
 2102802 TO 2103712



750F 84	F T	V F 7	A				BLOCK NO E-15	CONTENTS
	5 0 F 8	5 0 F 8	R E A C		Q T Y			TITLE GR AIR CLEANER 1-1 A.TERNATOR 1-1
	3	4	0 D E	SERIAL NUMBER	RE		HONDA	BATTERY BRAKE CALIPER FR 1-
DESCRIPTION	3	4	Ľ.	FROM TO	Q	PART NUMBER	CODE	BRAKE CALIPER RA 1-6 Brake Master Cyl fr 1-0 Brake Master Cyl rr 1-0
ARM COMP , SHIFT DRUM STOPPER COLLAR, GEARSHIFT DRUM STOPPER SHAFT, SHIFT DRUM STOPPER	3 3	4			1 1	24430-MB0-000 24432-413-000	1242940 0494336	CABLES 1-C CABLES 1-C CAM CHAIN 1-E CAMSHAFT 1-E CANISTER 1-
PIVOT SPRING SHIFT DRUM STOPPER	3	4			1	24434-MB0-000 24435-MB0-000	1242957	CARBURETOR (ASSY LINK: 1-C CARBURETOR COMPONENTS 1-C CLUTCH 1-E
SPRING, NEUTRAL STOPPER	3	4			1			CUUTCH WASTER CYLINDER
SPINDLE COMP., GEARSHIFT	3	4			1	24436-MB0-000 24610-MB2-000	1242973	COWL 1-F COWL RR 1-E
SPRING GEARSHIFT ARM	3	-			1	24641-MB0-000	1242999	CRANKCASE COVER L 1-E CRANKCASE COVER R 1-E
SPRING, GEARSHIFT ARM	3	4			1	24641-MB0-010	1554047	CRANKSHAFT 1-C CYLINDER BLOCK 1-C
SPRING, GEARSHIFT RETURN	3	4			1	2-10-1-110-000	1243005	CYLINDER HEAD COVER 1-E CYLINDER HEAD FR 1-E
PIN. SHIFT RETURN SPRING	1:	4			1	24652-259-000	0039461	CYLINDER HEAD RR 1-E ENBLENS 1-G
BOLT, SPECIAL 7X18	3	4			1	90041-MB0-000	1243468	FENDER FR 1-D
WASHER, LOCK	3	4			1	90407-MB0-000	1243575	FENDER RH 1-F FRAME BODY 1-F
WASHER SHIFT DRUM STOPPER	3	4			1	90487-MB0-000	1243666	FRONT SHOCK ABSORBER 1-D FUEL PUNP 1-E
WASHER, 6X2 3	3	4			1	90488-MB0-000	1243674	FUEL TANY 1-E GISKET KIT 8 1-C
WASHER SPECIAL, 6MM	3	4			i	90489-MB0-000	1266097	ASKIT KIT A 1-C
BEARING, 16005	3	4			1	91051-719-003	1243823	HANDLEBAR 1-0
ROLLER, 4X13.8	3	4			5	91101-MB0-003	1243831	HEADLIGHT 1-D HORN 1-D
SCREW, FLAT 6X16	3	4			2	93600-06016-0A	0805358	IGNITION COIL 1-F INSTRUMENTS 1-D
NUT. HEX , 6MM	3	4			1	94002-06200	1317015	LABELS 1-G MUFFLER EXHAUST 1-E
BOLT. FLANGE, 8X32	3	4			1	95800-08032-00	0759970	OIL FILTER 1-B
BOLT, FLANGE, 6X16	3	4			1	96000-06016-00	0768879	OIL PUMP 1-B
BOLT, FLANGE, 6X16	3	4			1	96001-06016-00	2105955	PEDAL BRAKE 1-E PEDAL GEARSHIFT 1-E
								PJSTOM 1-C PJLSE GENERAT777 1-8 PURGE CONTROL VALVE 1-F RADIATOR 1-5 SEAT 1-E SMOCK ABSORBER RR 1-F SIDE COVER 1-2 STAND 1-2
								STARTER MOTOR 1-B STARTING CLUTCH 1-B
								STEERING STEM 1-D STEP 1-E
								STRIPES 1-G
								SWINGARM 1-F SWITCHS 1-D
								TAILLIGHT 1-F TENSIONER 1-B
								THERMOSTAT 1-C
								TOP SAIDLE 1 D
								TRANSHISSION 1-C TURN SIGMAL 1-F
								VALVE 1-B WATER PIPE 1-C
								WATER PUMP 1-8
								WHEEL FR 1-D WHEEL RR 1-E
								WIRE HARNESS 1-F
							37	GRID NO.
							•	
								1-C 6

WATER PIPE • THERMOSTAT	VF750F 83 VF750F 84	V V F F 7 5 5 0 E		BLOCK NO E-16	CONTENTS
$\begin{array}{c} 29 \\ 3 \\ 23 \\ 23 \\ 23 \\ 23 \\ 21 \\ 21 \\ 21 $	REF NO DESCRIPTION	F F A 8 8 C 3 4 D 3 4 E FROM T		HONDA CODE	ITTLE GRI 41R CLEANER E ALTERNATOR B BATTERY 1-E BATTERY 1-E BATERY 1-D BRAKE CALIPER RR BRAKE WASTER CYL FR BRAKE MASTER CYL RR
	19 CAP. BLEEDER 20 CLAMP. WATER HOSE 21 GASKET CONNECTING CAP 22 D-RING. 18 3X2 3 23 D-RING. 54X2	3 4 3 4 3 4 3 4 3 4 3 4 3 4	1 43353-461-771 2 50228-MB0-000 2 91301-MB0-000 2 91301-147-023 1 91307-MB0-003	0954230 1243328 1243880 1005453 1260827	CABLES 1-0: CAM CHAIN 1-8: CAMENART 1-8: CANISTER 1-2: CANISTER 1-2: CARBURETOR 1-2: CARBURETOR -COMPONENTS CLUTCH 1-8: CLUTCH 1-0:
	24 SEAL, WATER PIPE 25 O RING, 13X2 5 26 WASHER, FLAT, 6MM WASHER, PLAIN, 6MM WASHER, PLAIN, 6MM	3 4 3 4 3 4 3 4 3 4	4 91335-567-000 1 94101-06000 1 94101-06080	1435239 0422428 0059071 3136074 0345900	CURL IF CORL RR CORL IF CARNACASE COVER IF CARNACASE COVER IF CARNACASE COVER IF CARNACASE COVER IF CARNACARE BLOCK IF CYLINDER BLOCK IF CYLINDER HEAD COVER IF CYLINDER HEAD COVER IF
	27 BOLT FLANGE 6X14 BOLT FLANGE 6X40 28 BOLT FLANGE 6X16 BOLT FLANGE 6X16 29 BOLT FLANGE 6X22	3 4 3 4 3 4 3 4 3 4	2 96001-06014-00 1 96000-06016-00 1 96001-06016-00	0782854 2154672 1113687 2105955 1292234	CVLINDER HEAD RP 1-8 EWBLEMS 1-6 FENDER FR 1-0 FENDER RR 1-2 FRAME BODY 1-2 FROET SHOCK ABSORBER 1-0 FUEL PUMP 1-2 FUEL TAWY 1-2
F750F 84 F F A 5 5 R 0 0 E F F A 8 8 0 0 F F A 5 5 R 0 0 E F F A 7 7 A 7 7 A 8 8 0 0 F F A 7 7 A 7 7 A 8 8 0 0 7 7 A 7 7 A 8 8 0 0 7 7 A 7 7 A 7 7 7 8 8 0 7 7 7 7 7 8 8 0 7 7 7 7 8 8 0 7 7 7 7 7 7 8 8 0 7 7 7 7 8 8 0 7 7 7 7 8 8 0 7 7 7 7 7 8 8 8 0 7 8 8 8 0 7 7 7 8 8 8 0 7 8 8 8 8 8 7 8 8 8 8 8 7 8 8 8 8	KNO E-16 BOLT, FLANGE, 6X22 30 BOLT, FLANGE, 6X25 31 BOLT, FLANGE, 6X35 BOLT, FLANGE, 6X35	3 4 3 4 3 4 3 4	1 960C0-05025-07	2105971 1251941 0807362 2533891	GASHIT KIT A 1-C GEARSHIFT DRUM 1-CI HANDLEBAR 1-DI HEADLIGHT 1-D HORN 7-DU IGNITION CCIL 1-FI INSTRUMENTS 1-D LABELS 1-GI
D DESCRIPTION 3 4 E SETTAL NUME Q PART NUME <r< th=""> CODE 1 THERMOSTAT 3 4 E FROM TO Q PART NUME CODE 1 THERMOSTAT 3 4 </r<>					UI: PAN 1-B CI: PUMP 1-B PEDA: BRAKE 1-E PEDA: GEARSHIFT 1-E PISTON -C PUSSE GENERATOR 1-B PURSE (CONTERL VALVE 1-B
4 HOSE CONNECTING 3 4					SEAT
9 CAF B CONNECTING PIPE 3 4 1 19509-MB0 000 124221 0 CLAMP WATER HOSE 3 4 3 19514-ME9-000 1368291 1 PIPE A WATER 3 4 1 19520-MB2-000 1428085 2 CLAMP A WATER PIPE 3 4 1 19524-M '0-000 1242254					STRIPES 1-0 SNINGARM 1-F SNITCHS -D SNITCHS -D TALLLIGHT 1-F TENSIONER 1-B TOP12 1-C TOP25 1-C TARNMISSION 1-C TURN STONAL F
3 HOSE A. WATER 3 4					VANSMISSION
TEMPERATURE 3 4 37750-PC1-004 1130780 8 SCREW BLEEDER 3 4 1 43352-568-003 0505735	1-C 7			39	GRID NO.
C15E ENGINE NO 2000022 TO 2008111 C15E ENGINE NO 2100012 TO 2103474 C15E ENGINE NO 2102802 TO 2103712				39	1-C 7

CARBURETOR (ASSY.LINK)



		1 +	1 +	A	1	1			
 		8 3	8 4	C O			Y R		
REF	DESCRIPTION	3	4	D E	SERIAL NUM FROM		E Q	PART NUMBER	HONDA CODE
1	LEVER SET A. LINK	3	4	_			1	16017-MB0-672	1435247
2	LINK SET A. STARTER	3	4				2	16018-MB0-671	1241793
i	LINK SET A. STARTER	3	4				2	16018-MK3-771	2536555
3	ROD SET A. STARTER LINK	3	4				2	16019-MB0-671	1241801
4	JOINT SET C. FUEL	3	4				1	16022-MB1-771	1313964
5	LINK SET B STARTER	3	4				1	16025-MB0-671	1241819
6	JOINT SET A FUEL	3	4				1	16026-MB0-671	1241827
7	JOINT SET E FUEL		4	A			1	16027-MB4-621	1426048
8	SCREW SET B	3	4				1	16028-KR3-671	2039949
	SCREW SET B	3	4				1	16028-MB0-671	1241835
9	LINK SET C STARTER	3	4				1	16031-MB0-671	1241850
10	ROD SET B STARTER LINK	3	4				1	16032-MB0-671	1241868
11	PLATE SET, STAY	3	4				1	16035-MB2-671	1431782
12	JOINT SET D FUEL	3	4				1	16042-MB1-771	1313972
13	JOINT SET B FUEL	3	4				1	16047-MB0-771	1384965
	JOINT SET B FUEL	-	4	A			1	16047-MB0-671	1241900
14	SCREW PAN	3	4				8	16080-MB0-671	1241959
:5	PLATE SETTING	3	-				1	16094-MB2-671	1431790
		-	4	AC			- 1	16094-MB2-671	1431790
16	CARBURETOR ASSY	3	-		200	00153	1	16100-MB2-671	1427111

1-C 8

	OF '84	F 7 5	F 7	AR				BLOCK NO E-17	CONTEN	ΓS
		0	504 4	EA		Q			TITLE	GRID
		8	8	c		Y			AIR CLEANER ALTERNATOR	1-E9 1-88
REF		3	4	0	SERIAL NUMBER	R			BATTERY BRAKE CALIPER FR	1-£6 1-D11
NO	DESCRIPTION	3	4	E	FROM TO	Q	PART NUMBER	HONDA CODE	BRAKE CALIPER RR BRAKE MASTER CYL FR	1-E2 1-D4
16	CARBURETOR ASSY	3	-		2007711	1	16100-MB2-672	1541267	BRAKE MASTER CYL RR CABLES	1-E1 1-03
	CARBURETOR ASSY	3	-		2007712	1	16100-WB2-673	1708072	CAM CHAIN CAMSHAFT -	1-85 1-84
	CARBURETOR ASSY	-	4	A		1	16100-MB2-771	1698067	CANISTER CARBURETOR (ASSY LINK,	1-F12 1-C8
	CARBURETOR ASSY	1	4	AC		1	16100-MB2-881	1708106	CARBURETOR COMPONENTS	1-C9 1-86
17	CARBURETOR ASSY	3	-		VD52A A	1	16101-MB2-671	1431824	CLUTCH MASTER CYLINDER	1-D5
	CARBURETOR ASSY 1	3	-		VD52A B	1	16101-MB2-672	1541275	CONTROL LEVERS	1-D3 1-F11
	CARBURETOR ASSY 1	-	4	A		1	16101-MB2-771	1698075	COWL RR CRANKCASE COVER L	1-E5 1-89
	CARBURETOR ASSY 1	-	4	AC		1	16101-MB2-881	1708114	CRANKCASE COVER R CRANKSHAFT	1-86 1-CZ
	CARBURETOR ASSY 2	3	-		VD52A A	1	16102-M82-671	1431832	CYLINDER BLOCK	1-01
	CARBURETOR ASSY. 2	3	-		VD52A B	1	16102-MB2-672	1541283	CYLINDER HEAD COVER CYLINDER HEAD FR	1-81 1-81
	CARBURETOR ASSY 2	-	4	A		1	16102-MB2-771	1698083	CYLINDER HEAD RR EMBLEMS	1-83 1-62
	CARBURETOR ASSY 2	-	4	AC		1	16102-MB2-881	1708122	FENDER FR FENDER RR	1-D8 1-F3
19 (CARBURETOR ASSY 3	3	-		VD52A Ā	1	16103-MB2-671	1431816	FRAME BODY	1-F8
	CARBURETOR ASSY 3	3	-		VD52A B	3	16103-MB2-672	1541291	FRONT SHOCK ABSORBER FUEL PUMP	1-DS 1-E7
	CARBURETOR ASSY 3	-	4	A		1	16103-MB2-771	1698091	FUEL TANK GASKET KIT B	1-E4 1-C11
(CARBURETOR ASSY 3	-	4	AC		1	1 16103-MB2-881	1708130	GASKIT KIT A GEARSHIFT DRUM	-C11 1-C6
20 (CARBURETOR ASSY 4	3	-		VD52A Ã	1	16104-MB2-671	143*840	HANDLEBAR	1-06
(CARBURETOR ASSY 4	3	-		VD52A 8	1	16104-MB2-672	1541309	HEADLIGHT	1-D1 1-D8
	CARBURETOR ASSY 4	-	4	A		1	16104-MB2-771	1698109	IGNITION COLL INSTRUMENTS	1-F6 1-D1
(CARBURETOR ASSY 4	-	4	AC		1	16104-MB2-881	170R148	LABELS MUFFLER EXHAUST	1-G2 1-E10
21	UNNEL, AIR	3	4			4	16141-MB0-672	1317064	DIL FILTER DIL PAN	1-811 1-811
22	TUBE	-	1	AC		1	16143-MB2-881	1708163	OIL PUMP PEDAL BRAKE	1-811 1-£11
23 1	PIN. KNOCK	3	4			8	16178-MB0-671	1244177	PEDAL GEARSHIFT	1-£11
24.	JOINT (T) /	-	4	AC		1	16179-MB2-881	1708189	PISTON PULSE GENERATOR	1-C2 1-87
25.	JOINT (T)	-	4	AC		2	16180-MB2-881	1707868	PURGE CONTROL VALVE RADIATOR	1-F12 1-F7
26 8	BASE, AIR CLEANER	3	-		VD52A B	1	16188-MB2-671	1431873	SEAT SHOCK ABSORBER RR	1-E5 1-F2
l	BASE, AIR CLEANER	3	-		VD52A C	1	16188-MB2-672	1708205	SIDE COVER	1-E6 1-E12
		1 -	4	AC		1	16188-MB2-672	1708205	STARTER MOTOR	1-B11
1	BASE, AIR CLEANER	-	4	A		1	16188-MB2-014	1708197	STARTING CLUTCH STEERING STEW	1-87 1-08
27	TUBE	-	4	AC		1	18198-MB2-881	1708213	STEP	1-E11 1-G2
28	UBE, AIR VENT	-	4	A		1	16199-MB4-621	1426097	SWINGARN SWITCHS	1-F1 1-D3
29 9	SCREW-WASHER, 4X10	3	4			1	93892-04010-00	0962985	TATULIGHT	1-F5 1-85
30 \$	SCREW-WASHER, 4X14	3	4			1	93892-04014-00	0692046	THERMOSTAT	1-07
	SCREW-WASHER 5X12	3	4			1	93892-05012-00	0691808	TOP BRIDGE	1-F10 1-D6
32	TUBE, FUEL 3 5X70								TRANSMISSION TURN SIGNAL	1-C5 1-F4
	BULK HOSE 95001-35003-40M)	-	4	AC		1	95001-35070-40	0451807	VALVE WATER PIPE	1-84 1-67
33	TUBE, FUEL, 3 5X80								WATER PUMP	1-89
	BULK HOSE 95001-35003-40M)	-	4	AC		1	95001-35080-40	0692087	WHEEL FR WHEEL AR	1-D12 1-E3
	TUBE, FUEL 3 5X180					Ċ			WIRE HARNESS	1-F6
	BULK HOSE 95001-35003-40M)	-	4	AC		Ŧ	95001-35180-40	0335109		
35 1	TUBE, FUEL 3 5X210									
1	BULK HOSE 95001-35003-40M)	-	4	AC		1	95001-35210-40	0299768		

40

 RC15E ENGINE NO
 2000022 TO
 2008111

 RC15E ENGINE NO
 2100012 TG
 2103474

 RC15E ENGINE NO
 2102802 TO
 2103712

1-C 8


CARBURETOR (ASSY.LINK)		CARBURETOR • (COM	PONENT PARTS)			CONTENTS
$\begin{array}{c} 37 \\ 27 \\ 27 \\ 37 \\ 37 \\ 38 \\ 38 \\ 38 \\ 38 \\ 38 \\ 3$						TITLE (RID AIR CLFANER '-E9 ALTERNATOR '-B6 BATTERNATOR '-B6 BRAKE CALIPET, PR '-E2 BRAKE CALIPET, PR '-E2 BRAKE CALIPET, PR '-E2 BRAKE MASTER CYL FR '-E1 CAN CHAIN '-B6 CANCHAIN '-B6 CANCHAIN '-B6 CANCHAIN '-B6 CANDERT '-R COMPONENTS '-C2 CARURET'-R COMPONENTS '-C6 CLUTCH MASTER CYLINDER '-B6 CLUTCH MASTER CYLINDER '-B7 CONIN LEVERS '-B7 CONIL B6 CLUTCH MASTER CYLINDER '-B9 CONIN LEVERS '-B7 CONIL B7 '-B7 CONIL C2 CANASE COVER '-B9 CRAN CASE COVER I-B3 '-C2 CY'. MDER HEAD COVER '-B1 '-C1 CY'. MDER HEAD COVER I-B1 C'.INDER HEAD FR '-B2 <
Ind Description 3 4 C FR.um TO II PART NUMBER CO 36 CLIP B1 TUBE - 4 AC	BLOCK NO E-17 DNDA DDE 250639 250985 335034	VF750F 83 VF750F 84 REF NO DESCRIPTION 1 GASKET SET GASKET SET GASKET SET GASKET SET GASKET SET GASKET SET CASKET SET CASKET SET VALVE SET, FLOAT 3 FLJAT SET 4 CHAMBER SET, FLOAT 5 SCREW SET A 6 SCREW SET A 6 SCREW SET C 7 PLATE SET, VALVE PLATE SET, VALVE 8 VALVE SET, STARTER 9 SPRING, FR. VACUUM PISTON 10 SPRING, RR. VACUUM PISTON 11 SPRING 12 SPRING 13 TOP COMP	V V F A 7 7 7 7 7 7 7 8 0 0 E F 7 7 7 7 0 0 E F 7 7 7 8 0 0 E F 3 4 C	3 16053-MB0-671	BLOCK NO. E-17-1 HONDA CODE 1241736 1241736 3516416 3516416 1426014 2249340 2076362 1435254 1241751 1241769 1241777 1241843 1390459 1241844 1241892 1241918 1241926 1241934 1241942 1242023	FROMT SHOCK ABSORBER 1-09 FUEL TANK 1-64 GASKIT KIT B 1-61 GASKIT KIT A 1-61 GASKIT KIT A 1-61 GASKIT KIT A 1-61 GASKIT KIT A 1-06 HANDLEBAR 1-06 HANDLEBAR 1-01 HORN 1-06 HORN 1-06 HORN 1-06 HORN 1-01 LABELS 1-01 LABELS 1-62 MUFFICE EXHAUST 1-61 DIL PANP 1-811 PURGE CONTROL VALVE 1-512 RADIATOR 1-72 PUNGE CONTROL VALVE 1-512 SHOCK ABSORBER, RR 1-52 SHOCK ABSORBER, RR 1-52 SHOCK ABSORBER, RR 1-51 STARTER MOTOR 1-813 STAPPES 1-62
RC15E ENGINE 2000022 TO 2008111 RC15E ENGINE 2100012 TO 2103474 RC15E ENGINE 2102802 TO 2103712	1~1 3				43	GRID NO.

3

1-C 9

RC15E ENGINE NO 2102802 TO 2103712

CARBURETOR • (COMPONENT PARTS)



1-C 10

750° 83 756 84	V F 7 5 0 F	VF750F	A R E A		Q		BLOCK NO E-17-1	
	8	8 4	c		Y R			AIR CLEANER 1-ES ALTERNATOR 1-BU BATTERY 1-E
DESCRIPTION	3	4	D E	SERIAL NUMBER FROM TO	E Q	PART NUMBER	HONDA CODE	BRAKE CALIPER FR 1-D1 BRAKE CALIPER RR 1-E2 BRAKE MASTER CYL FR 1-D4 BRAKE MASTER CYL FR 1-E4
2 JET. MAIN, #128 JET. MAIN, #112 JET, MAIN (#110) JET, SECONDARY MAIN (#110) JET, SLOW. #38		4 5 - 4 4 4 4 4 4 4 4 4 4 4 4 4 4 4 4 4			2 2 2 2 2 4	99101-393-1280 99101-393-1120 99101-393-1280 99101-393-1100 99102-393-1100 99103-437-0380	1224104 1432624 1224104 1224104 0644955 0631028 1244029	CABLES 1-DC CAM CHAIN 1-BC CAM CHAIN 1-BC CAMSHAFT 1-BC CAMSHAFT 1-BC CAMSHAFT 1-BC CAMSHAFT 1-BC CAMSHAFT 1-CC CARSHAFT 1-CC CARSHAFT 1-CC CARSHAFT 1-CC CARSHAFT 1-CC CUTCH MASTER CYLINDER 1-DC COTAUL EVERS 1-CC COTL AR. 1-FF COUL RR. 1-FF CANKCASE COVER 1-DC CYLINDER HEAD CFR 1-BS CYLINDER HEAD FR 1-BS CYLINDER HEAD FR 1-DC FENDER FR 1-DC FENDER FR 1-DC FENDER FR 1-DC FENDER FR 1-DC FENDER FR 1-DC FUL TANK 1-FF GASKIT KIT A 1-CC GASKIT KIT A 1-CC MUFFLER EXHAUST 1-FE OIL FURMENTS 1-DD LABELS 1-CC PULSE GEVERATOR 1-BS TOUL GEARSHIFT 1-FE SINGC COVER 1-BS SINGARM 1-FF SINGCAMS 1-FF TODLS 1-FF TODL
	<u> </u>						45	GRID NO.

RC15E ENGINE NO 2000022 TO 2008111 RC15E ENGINE NO 2100012 TO 21034/4

44


1-C 10

GASKIT KIT A				GASKET KIT B					
ſ	NO ILLUSTR	ATION		NO		USTRAT	ION		AJR CLEANER ALTERNATOR BATTERM BRAKE CALIPER FR BRAKE CALIPER FR BRAKE MASTER CYL FR BRAKE MASTER CYL FR CABLES CAM CHAIN CAMSTAFT CANSTER CANSTER CANSTER CANSTER CANSURETOR (ASSY LINK; CARBURETOR COMPONENTS CLUTCH MASTER CYLINDER COML STER COML AR COML AR COML AR COML AR COML R COML R COML R COML R COML R COML R COML R COML R CANAKCASE COYER L CRANKCASE COYER CYLIMDER HEAD COYER CYLIMDER HEAD FR CYLIMDER HEAD FR CYLIMDER HEAD FR CYLIMDER HEAD RA EMBLENS FENDER R FENDER R
VF750F 83 VF750F 84	V V F A 7 7 7 8 0 0 0 E F F A 8 8 C		BLOCK NO. EOP-1	VF750F*83 VF750F*84	V V F 7 A 5 5 E F F A F F A		Note:	ELOCK NO EOP-2	FUFL PUMP FUFL TANK GASKET KIT B GASKIT KIT A GEARSHIFT DRUM HANDLEBAR HEADLIGHT HORN IGHITION COIL INSTRUMENTS
EF D DESCRIPTION	3 4 0 D SERIAL NUME 3 4 E FROM	R ER E M PART NUMBER	HONDA CODE	REF NO DESCRIPTION	8 8 C 3 4 D 3 4 E	SERIAL NUMBER	R E D PART NUMBER	HONDA CODE	LABELS NUFFLER EXHAUST OIL FILTER OIL PAN
1 GASKET KIT A CFAL, VALVE STEM 2 GASKIT CYLINDER HEAD 3 GASKET HIAD COVER GASKET HEAD COVER	3 4 3 4 3 4 3 4 3 4 3 4	2 061A1 -M82-000 16 12203 -422-005 2 12251-M80-003 2 12391-M80-000 2 12391-M80-010	1431758 0680887 1240977 1241017 2094035	1 GASKET KIT B GASKET, OIL PAN 2 GASKET, R COVER 3 GASKET, ALTERNATOR COVER 4 GASKET, INDICATOR SWITCH COVER	3 4 3 4 3 4 3 4 3 4 3 4 3 4		1 061B1-MB2-010 1 11315-MB0-010 1 11394-MB0-000 1 11636-MB0-000 1 11642-MB0-000	1708015 1441724 1240860 1240886 1240886 1240902	DIL PUMP PEDAL BRAKE PEDAL GEARSHIFT PIJSTON PULSE GEVERATOR PURGE CONTRCL VALVE RADIATOR SEAD SEADCX ABSORBEP RR SIDE COVER
4 GASKET, EX PIPE 5 WASHER OIL BOLT 5 D RING 21 5X2		4 18291-216- `00 6 90545-300-000 8 91310-KE8-003	0028241 0189902 1425602	5 GASKET L INNER COVER 6 WASHER 11MM 7 GASKET CONNECTING CAP 8 O-RING 18.3X2 3 9 O-RING 21 5MM	3 4 3 4 3 4 3 4 3 4 3 4 3 4		1 11666 ···MB2-000 1 90425-300-000 2 91301-MB0-000 2 91301-147-023 3 91301-250-000	1426394 0189795 1243880 1005453 0035287	STAND STANTER MGTOR STARTEN GCUTCH STEERING STEM STEP STRIPES SWINGARM SWITCHS TAILLIGHT TENSIONER THERMOSTAT
				10 O-RINC 32.95X2.62 11 O-RING, 10 6X20.6X2 5 (ARAI) O-RING, 10.6X20.6X2 5 (NIPPON) 12 O-RING, 9 8X2 4 13 O-RING, 54X2	3 4 3 4 3 4 3 4 3 4 3 4		91302-MB0-013 91303-MB2-003 91303-MB2-004 91305-422-000 91305-422-000 91307-MB0-003	1435114 1431402 1494939 0688986 1260827	TOP BRIDGE TRANSMISSION TURN SIGNAL VALVE WATER PIPE
				14 U-RING, 5 7X2 (ARAI) 15 O-RING, 14.6X3 7 (ARAI) 16 O-RING, 18 5X2 4 (ARAI) 17 O-RING, 14.7X2 2	3 4 3 4 3 4 3 4 3 4 3 4		91308-MB0-003 91309-MB0-003 91311-MB0-003 91313-MB0-003 91313-MB0-003 91313-MB0-003	1260835 1260843 1260850 1260868 3353620	WATER FUMP WHELL FR WHELL RR WHRE HARNESS
15E ENGINE NO 2000022 TO 200			1-C 11					47	GRID NO.

GASKET KIT B

NO ILLUSTRATION

VF750F 83 VF750F 84	F	F	A			NOTLL	BLOCK NO	EOP-2
	V F 7 5 0 F	V F 7 5 0 F	R E A		Q T			
REF	83	8 4	C O D	SERIAL NUMBER	Y R E			
NO DESCRIPTION	3	4	E	FROM TO		PART NUMBER	HONDA CODE	
18 O-RING 18X2 8 19 SEAL WATER PIPE 20 GASKET. DRAIN PLUG	3 3 3	4 4 4			1	91314-MB0-003 91315-MB0-013 94109-12000	1260876 1435239 0171868	
В								1-C 12



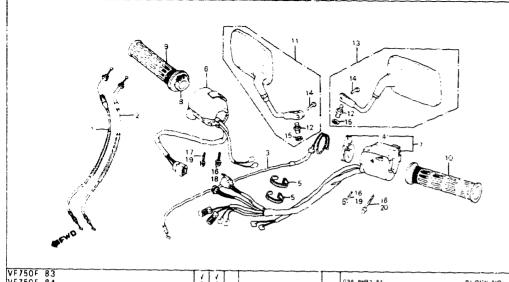
RC15E ENGINE NO 2102802 TO 2103712

HEADLIGHT				INSTRUMENTS					CONTENTS
	5			CAUTION OR WARNING LA	22.0 214 23-5 BELS MUS	2 8 2 2 9 2 18 0 18 0 18 0 18 0 18 0 18 0 18 0 18 0			TITLE GU
8	V F A 550 F A 750 F A	G39 BMB2 53	BLOCK ND F-1	VF750F 83 VF750F 84	V V F F A 5 5 R 0 0 E F F A 8 8 C		G39-BWB2 54A	BLOCK NO F-2	FUEL TANK 1 GASKET KJT B 1- GASKIT KIT A 1- GEARSHIFT DRUM 1- HANDLEBAR 1- HEADLIGHT 1- HORN 1- HORN 1- IONTION COIL 1- INTRUMENTS 1-
F DESCRIPTION 3	D SERIAL NUMBER E 4 E FROM TO C	PART NUMBER	HONDA CODE	REF NO DESCRIPTION	- 3 4 0 3 4 E	SEPIAL NUMBER E FROM TO Q	PART NUMBER	HONDA CODE	LABELS 1- MUFFLER EXHAUST 1- OIL FILTER 2- OIL PAN 1- OIL PUMP 3-
HEADLIGHT ASSY (12V 60 55W) 3 RING, RETAINING 3 HEADLIGHT UNIT 3 TUBE, SCREW 3 SCREW, ADJUSTING (STANLEY) 3 SPRING, ADJUSTING (STANLEY) 3 NUT, NYLON CAP 3 RING, MOUNTING (1) 3 RING, MOUNTING (2) 3 COVER, RUBBER 3 BULB, PEADLIGHT 3 (H4 JA12V60 55W) 3 SCREW, PAN 4X8 3 NUT, FLANGE 6M:A 3	4 1 4 2 4 2 4 2 4 2 4 2 4 2 4	33153-MB2-671 33154-MB2-671 33112-MM9-013 33180-MC5-003 34901-MC7-601 90162-692-003	1432236 0773309 1437144 1464304 1045871 0773341 0577973 1424936 1424944 3338795 1305960 1288612 0786418 3460839 06°2689	1 BULB. WEDGE BASE (12V:3W) 2 METER ASSY. COMBINATION (MPH) METER ASSY. COMBINATION METER ASSY. COMBINATION 3 SPEEDOMETER ASSY (MPH) 4 KNOB. TRIP METER 5 RUBBER. METER MOUNTING 6 TACHOMETER ASSY TACHOMETER ASSY 7 METER ASSY. FUEL METER ASSY. FUEL 8 METER ASSY. TEMPERATURE METER ASSY. TEMPERATURE 9 SOCKET COMP. COMBINATION 10 CASE COMP. METER LOWER 11 CAP. SPEED ALARM CORD.	3 4 3 - - 4 3 - - 4 3 4 3 4 3 - 4 3 3 - 4 3 3 - 4 - 3 - - 4 - 4 - 4 - 4 3 - - 4 - 4 - 4 - 4 - 4 - 4	11 1	34908-MB0-003 37100-MB2-671 37100-MB2-771 37100-MB2-771 37200-MB2-771 37200-MB2-771 37204-MB2-008 37244-MB2-008 37250-MB2-701 37300-MB2-701 37300-MB2-701 37400-MB2-701 37400-MB2-770 37400-MB2-770 37400-MB2-771 37612-MB2-671 37617-MB2-671 37618-MB2-008	1260611 1425008 1695337 2051142 1435262 1695345 1429182 1429208 1429216 1700640 1429224 1700665 1429232 1700699 2141760 2445690 1429240 1700707 1429257 1718329	PEDAL BRAKE PEDAL BRAKE PISTON PULSE GEMENATOR PULSE GEMENATOR PULSE GONTROL VALVE RADIATOR STAT STAD STAD STARD STARTING CUTCH STARTING CUTCH STARTING STEM STEPE STIPES STIPES STITCHS STI
			; D 1				1		

1-D 1

INSTRUMENTS	VF750F 83 VF750F 84	V V F F A 7 7 A	BLOCK NO F-2	CONTENTS
15 10 12 12 12 12 12 12 12 12	REF NO DESCRIPTION 24 SCREW, TAPPING, 4X12 25 SCREW, TAPPING, 4X12 26 NUT, HEX 3MM 27 NUT, FLANGE, 6MM 28 WASHER, PLAIN, 3MM 29 WASHER, SPRING, 3MM	5 5 F 0 0 E 8 8 C 3 4 D 3 4 E - - - 3 4 E - - - 3 4 - - - - 3 4 - - - - 3 4 - - - - 3 4 - - - - 3 4 - - - - 3 4 - - - - 3 4 - - - - 3 4 -	HONDA PART NUMBER CODE 5 93903-24310 0572404 1 93903-24320 0786822 5 94001-03000-05 0166694 94050-06080 0612689 94103-03000 1435304 94111-03800 0285668	TITLE GRID AIR CLEANER 1-E5 ALTERNATOR 1-B8 BATTERY 1-B6 BRAKE CALIPER FR 1-D11 BRAKE CALIPER RR 1-E2 BRAKE CALIPER RR 1-D2 BRAKE MASTER CYL RR 1-D3 BRAKE MASTER CYL RR 1-D1 CABLES 1-D3 CAMISHAFT 1-B5 CARBURETOR COMPONENTS 1-G2 CUTCH MASTER CYLINER 1-F12 CARBURETOR COMPONENTS 1-G5 CUTCH MASTER CYLINDER 1-06 CUTCH MASTER CYLINDER 1-06 COWIL RR 1-F5 CARKSASE COVER L -885 CRANKCASE COVER L -65 CANINGER HAD COVER 1-C1 CYLINDER HEAD CR 1-81 CYLINDER HEAD CR 1-81 CYLINDER HEAD RR 1-83 FENDER FR 1-D8 CYLINDER HEAD RR 1-62 FENDER FR 1-D8 CYLINDER HEAD RR 1-63 FENDER FR
CAUTION OR WARNING LABELS MUST BE ORDERED SEPARATELY WHEN APPLICABLE VF750F 83 Y Y Y Y F VF750F 84 Y Y Y F A BLOCK NO F-2 VF750F 84 Y Y Y F A G39 BWEI 54A BLOCK NO F-2 REF 0 F F A Y Y Y HONDA NO DESCRIPTION 3 4 E FROM TO PART NUMBER CODE 12 CASE COMP METER UPPER 3 4 1 37620-MB2-671 1425016 13 CABLE ASSY SPEEDOMETER 3 4 1 44830-MB2-000 1527191 CABLE ASSY SPEEDOMETER 3 4 1 44830-MG9-000 1527191 14 CABLE SPEEDOMETER 3 4 1 44831-371-000 1691278 14 CABLE SPEEDOMETER INNER 3				FRAME BODY 1-F8 FRONT SHOCK ABSORBER 1-D9 FUEL PUMP 1-E7 FUEL TANK 1-E4 GASKET KIT B 1-C11 GASKIT KIT A 1-C11 IGHTION CJIL 1-F6 INSTRUMENTS 1-D1 NOF-LER EXHAUST 1-G2 MOF-LER EXHAUST 1-G1 OL FILTER 1-B11 DIL PAN 1-B11 PEDAL BRAKE 1-E11 PEDAL BRAKE 1-F11 PUNGE CONTROL VALVE 1-F12 RADIATOR 1-F2 PUNGE CONTROL VALVE 1-F12 SLATCR ABONDER RR 1-F2 SIDE COVER 1-E12 STAND
CABLE SPEEDOMETER INNER - 4 1 44831-371-010 1708353 15 VISOR, METER 3 4 1 64120-MB2-610 1430677 16 RUBBER COWL SIDE SEAL 3 4 2 64121-MB2-000 1435858 17 LABEL BREAK-IN CAUTION 3 4 2 90101-GG2-008 1691302 18 SCREW-WASHER 4X10 3 4 2 90101-GG2-008 1691302 19 SCREW-WASHER 3X10 3 4 3 90191-MB0-008 1266154 20 SCREW-WASHER, 4X12 3 4 2 90192-MB0-008 1266162 21 SCREW FLAT 2 3X6 3 4 1 90600-MB2-008 1435296 22 O-RING 6 3X1 9 3 4 1 90600-MB2-008 1435296 22 O-RING 6 8X1 9 3 4 1 91301-027-000 0018044 D-RING 6 8X1 9 3 4 1 91306-PJ4-000 2373447 23 SCREW, OVAL, 5X20 3 </td <td></td> <td></td> <td></td> <td>STARTING CLUTCH 1-67 STEERING STEM 1-08 STEP 1-61 STRIPES 1-62 SWINGARN 1-F1 SWITCHS 1-03 TAILLIGHT 1-F5 TENSIONER 1-85 THERMOSTAT 1-C7 TOOLS 1-F10 TOP BRIDGE 1-05 TRANSMISSION 1-L5 TURN SIGNAL 1-F4 VALVE B4 WATER PIPE 1-C7 WATER PIPE 1-C7 WATER PIPE 1-C7 WATER PIPE 1-E3 WHELL FR 1-15 WATER PIPE 1-C7 WATER PIPE 1-C7 WATER PIPE 1-C7 WATER PIPE 1-E3 WATER PIPE 1-E3 WATER PIPE 1-E3 WIRE HARNESS 1-F6</td>				STARTING CLUTCH 1-67 STEERING STEM 1-08 STEP 1-61 STRIPES 1-62 SWINGARN 1-F1 SWITCHS 1-03 TAILLIGHT 1-F5 TENSIONER 1-85 THERMOSTAT 1-C7 TOOLS 1-F10 TOP BRIDGE 1-05 TRANSMISSION 1-L5 TURN SIGNAL 1-F4 VALVE B4 WATER PIPE 1-C7 WATER PIPE 1-C7 WATER PIPE 1-C7 WATER PIPE 1-E3 WHELL FR 1-15 WATER PIPE 1-C7 WATER PIPE 1-C7 WATER PIPE 1-C7 WATER PIPE 1-E3 WATER PIPE 1-E3 WATER PIPE 1-E3 WIRE HARNESS 1-F6
52 RC150' FRAME NO DM000017 TO DM008120 RC150' FRAME NO EM100006 TO EM1032'0 RC151' FRAME NO EM100002 TO EM100437	2	L. I. h. I	53	GRID NO. 1-D 2

CONTROL LEVERS . SWITCHES . CABLES



F 84	- 7 5 7 -	1+750=	A R E A		QT	G39 8WB2-55	BLOCK NO F-3
	3	8 4	c		Y R		
DESCRIPTION	3	1	Ð	SER. AL NUMBER TO TO	E Q	PART NUMBER	HONDA CODE
ABLE COMP A THROTTLE	3	1			1	17910-MB2-000	1427707
ABLE COMP A. THROTTLE	3	4			1	17910-M82-010	1967694
ABLE COMP A THROTTLE	3	6			1	17910-MB2-020	2051019
ABLE COMP B. THROTTLE	3				1	17920-MB2-000	1427715
ABLE COMP B THROTTLE	-	4			1	17920-MB2-770	1698455
ABLE COMP & THROTTLE		4			1	7920-MB2-771	1967702
ABLE CUMP B THROTTLE		4			1	1/920-MB2-772	2047959
ABLE COMP CHOKE	3	-			1	17950-MB2-000	427723
ABLE COMP CHOKE		4			1	17950-MB2-700	1698463
EVER CHOKE	3		-		1	17962-KE8-000	1/08247
EVER CHOKE	3	-			,	17962-KEB-003	1438907
EVER CHOKE	3	-			١	17962-M92-000	1424860
EVER CHOKE	-	4			1	17962-KE8-700	1619324
EVER CHOKE	-	4			1	17962-KE8-701	174.313
AND BI CABLE	3	4			2	32161-404-000	0468819
NITCH ASSY STARTER KIL.	3	-			1	35130-MB2-671	1546088
NITCH ASSY . STARTER KILL		4			1	35130-MB2-770	1700316
NITCH ASSY . STARTER KILL		4			1	35130-MB2-900	18538:0
NITCH ASSY STARTER KILL		4			1	35130-MB2-901	247724
NITCH ASSY TURN SIGNAL	3	-			1	-	154836
		-			1	35130-MB2-901 35200-MB2-671	

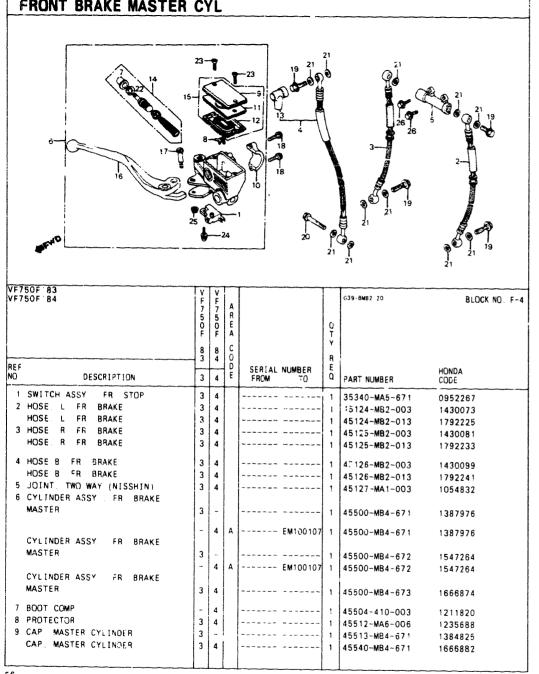
1-D 3

F7 F7	50F 84	F 7	F 7	AR					BLOCK NO F-3	CONTENT	S
E F D	DESCRIPTION	5 0 F 3 3	5 0 F 8 4 4	EA CODE	SERIAL FROM	NUMBER TO	Q T Y R E Q	PART NUMBER	HONDA CODE	TITLE AIR CLEANER ALTERNATOR BATTERY BRAKE CALIPER FR BRAKE MASTER CYL FR	GR 1-E 1-B 1-E 1-D 1-E
890 : 23 45678 9	SWITCH ASSY TURN SIGNAL SWITCH ASSY TURN SIGNAL PIPE, THROTTLE GRIP GRIP, R HANDLEBAR GRIP, L HANDLEBAR MIRROR, R BOLT, SPECIAL, 10MM MIRROR, L BOLT, SPECIAL, 5x15 WASHER, SPECIAL SCREW-WASHER, 5x20 SCREW-WASHER, 5x25 SCREW-WASHER, 5x25 SCREW-WASHER, 5x25 SCREW-WASHER, 5x25	3 3 3 3 3 3 3 - -	4444 4444 4444				3 1 1	35200-MB2-771 35200-MB2-772 53141-300-010 53165-390-780 53166-390-780 88110-MP2-003 88110-MP2-003 88120-MB2-003 88120-MB2-003 88120-MB2-003 93691-05020-07 93891-05025-07 93892-05020-07 93892-05028-07 93892-05045-07	1700467 2110310 0237586 0483420 0483433 1431022 1499219 1499227 1431030 1499235 1708544 1434638 0496752 1089622 1078351 0692673 0692699	CRAAKCASE COVER R CRAAKCASE COVER R CRAAKCASE CYLINDER HEAD COVER CYLINDER HEAD CAVER CYLINDER HEAD R EWDER FENDER R FENDER R FENDER R FENDER R FENDER R FENDER R GASKET KIT B GASKET KIT B GASKET KIT B GASKET KIT A GEARSHIET DRUM HANDLEBAR HEADLIGHT HORN IGHTION COIL INSTRUMENTS LABELS WJFFLER EXHAUST OIL FILTER OIL FANK OIL FANK SIDE COVERA STARTER WOTOR STARTER STAPO STARTES SWITCHS TOP RIDGE TRANSMISSION TURN SIGNAL VALVE PEN WATER FUND NATER FUND TRANSSION TURN SIGNAL VALVE PEN WATER FUND WATER FUND WATER FUND WATER FUND WATER FUND WATER FUND WATER FUND WATER FUND WATER FUND WATER FUND	1
								-	55	GRID NO.	

54

PC150* FRAME NO DM000017 TO DM008120 RC150* FRAME ND EM100006 TO EM103270 R0151* FRAME NO EM100002 TO EM100437

FRONT BRAKE MASTER CYL



1-D 4

VF750F 83 VF750F 84	V F 7	V F 7	AR	!	T 		BLOCK NO. F-4	CONTENTS
	5 0 F	5 0 F	ε		l a			TITLE GRID
	8	8	A C		Y			AIR CLEANER 1-E9 ALTERNATOR 1-B8
REF NO DESCRIPTION	3	4	D E	SERIAL NUMBER FROM TO	R E Q	PART NUMBER	HONDA CODE	BATTERY 1-E6 BRAKE CALIPER FR 1-D11 BRAKE CALIPER RR 1-E2 BRAKE MASTER CYL, FR 1-D4
10 HOLDER, MASTER CYLINDER	3	4	1		1	45517-MB0-006	1235738	BRAKE MASTER CYL, RR 1-E1 CABLES 1-D3
11 PLATE, DIAPHRAGM		4	AC		1	45518-MB4-671	1666890	CAM CHAIN 1-55 CAMSHAFT 1-84
	-	4	A	EM100109	1	45518-MB4-671	1666890	CANISTER 1-F12 CARBURETOR (ASSY LINK) 1-C8
12 DIAPHRAGM	3	1.			i i	45520-MA5-671	0952358	CARBURETOR COMPONENTS 1-C9
		4			1	45520-MA5-672	1547256	CLUTCH 1-86 CLUTCH MASTER CYLINDER 1-05 CONTROL LEVERS 1-03
13 BOOT, MASTER CYLINDER	1 .	4			1 '	45522-422-000	0692822	COWL 1-F11
14 CYLINDER SET, MASTER		4			1	45530-MA5-271	0952366	CRANKCASE COV.R. L 1-89
15 CAP, MASTER CYLINDER 16 LEVER COMP., R. HANDLEBAR	- 1	4		·····	1	45540-MB4-671 53175-KE8-006	1666882	CRANKCASE COVER. R 1-86 CRANKSHAFT 1-C2
LEVER COMP., R. HANDLEBAR		1				53175-MJ6-006	1435320 1776590	CYLINDER BLOCK 1-C1 CYLINDER HEAD COVER 1-B1
					1		1770550	CYLINDER HEAD FR 1-B1 CYLINDER HEAD, RR 1-B3
17 BOLT, R. HANDLEBAR LEVER PIVOT	1,	4			Ι.	00114 845 671	0052446	EMBLEMS 1-G2 FENDER FR 1-D8
18 BOLT, SOCKET, 6X23					1 2	90114-MA5-671 90117-MB0-000	0952416 1237072	FENDER RR 1-F3 FRAME BODY 1-F8
19 BOLT, OIL, 10X22	3	4			4	90145-KE8-000	1310994	FRONT SHOCK ABSORBER 1-D9 FUEL PUMP 1-E7
BOLT, OIL, 10X22	3	4	İ		4	90145-KM3-750	2072775	FUEL TANK 1-E4 GASKET KIT B 1-C11
BOL ⁺ . OIL, 10X22	1	4			4	90145-VMO-000	1707043	GASKIT KIT A 1-C11
BOLT, OIL, 10X22	3	4			4	90145-961-010	1787043 1792548	HAND EBAR 1-D6
20 BOLT, OIL, 10X34	3				1	90145-MG5-670	1311000	HEADL1CHT 1-D1 HORN 1-D8
21 WASHER, OIL BOLT		4			11	90545-300-000	0189902	IGNITION COLL 1-FE INSTRUMENTS 1-D1
22 CIRCLIP	3	4			1	90651-MA5-671	1251404	LABELS 1-G2 MUFFLER EXHAUST 1-E10
23 SCREW, FLAT, 4X12	3	4			2	93600-04012-16	1237346	OIL FILTER 1-BIT OIL PAN 1-BIT
24 SCREW-WASHER, 4X12		4			1	93893-04012-17	1237353	01L PUMP 1-B11 PEDAL BRAKE 1-E11
25 NUT, FLANGE, 6MM	3	4			1	94050-06000	0471623	PEDAL GEARSHIFT 1-E11
26 BOLT, FLANGE, 6X25		4			2	95700-06025-07	0721076	PULSE GENERATOR 1-B7
BOLT, FLANGE, 6X25	3	4			2	95701-06025-07	2449122	PURGE CONTROL VALVE 1-F12 RADIATOR 1-F7
		-						SEAT 1-E5 SHOCK ABSORBER RR 1-F2
		į.						SIDE COVER 1-E6 STAND 1-E12
								STARTER MOTOR 1-B11 STARTING CLUTCH 1-B7
								STEERING STEM 1-DB STEP 1-E11
								STRIPES 1-G2 SWINGARN 1-F1
								SWITCHS 1-D3
								TAILLIGHT 1-F5 TENSIONER 1-B5
								THERMOSTAT 1-C7 TOOLS 1-F10
								TOP BRIDGE 1-D6 TRANSMISSION 1-C5
		1				1		TURN SIGNAL 1-F4 VALVE 1-B4
								WATER PIPE 1-C7 WATER PLMP 1-B9
								WHEEL FR 1-D12
						1		WHEEL, RR 1-E3 WIRE HARNESS 1-F6
								1
		L						
							57	GRID NO.
								4 5 4
								1-D 4

56

RC150* FRAME NO . DM000017 TO DM008120 RC150* FRAME NO EM100006 TO EM103270

RC151* FRAME NO EM100002 TO EM100437

CLUTCH MASTER CYLII	VD	ER						VF750F'83 VF750F'84
			5-		.19	19-0-55	19 18	REF NO DESCRIPTION 14 CAP. MASTER CYLINDER 15 LEVER COMP. L. H.NDLEB 16 BOLT, R. HANDLEBAR LEVE PIVOT 17 BOLT. SOCKET. 6X23 18 BOLT. OIL. 10X22 BOLT. OIL. 10X22 BOLT. OIL. 10X22 BOLT. OIL. 10X22 BOLT. OIL. 10X22 19 WASHER, OIL BOLT 20 CIRCLIP, INTERNAL, 18MM (NISSHIN) 21 SCREW. FLAT. 4X12
/F750F 83 /F750F 84	V F7 50 F 8 3	V F 7 5 0 F 8 4	AREA COD		Q T Y R	G39-8MB2 21	BLOCK NO. F-5	22 SCREW-WASHER, 4X12 23 NUT. FLANGE, 6MM
IEF IO DESCRIPTION	3	4	E	SERIAL NUMBER FROM TO	Ū.	PART NUMBER	HONDA CODE	
 CYLINDER ASSY CLUTCH MASTER CYLINDER ASSY CLUTCH MASTER CYLINDER ASSY CLUTCH MASTER ROD. PUSH BUSHING PISTON SET. CLUTCH MASTER CYLINDER PIPE ASSY CLUTCH SWITCH ASSY CLUTCH SWITCH ASSY CLUTCH SWITCH ASSY CLUTCH BOOT COMP PROTECTOR CAP MASTER CYLINDER HOLDER, MASTER CYLINDER 	3 - 3 3 3 3 3 3 3 - 3 3 3 3 3 3 3 3 3 3	- 4 4 4 4 4 4 4 4 4 4 4 4 4 4 4 4 4 4 4	A	EM100107		22880-M82-671 22880-M82-671 22880-M82-672 22880-M82-672 22880-M82-673 22880-M82-673 22885-M80-006 22885-M80-006 22886-M80-305 22900-M82-000 35330-M80-003 45504-410-003 45512-MA6-006 45513-M84-671 45517-M80-006 45518-M84-671	1428259 1428259 1547272 1547272 1596147 1245729 1245737 1245745 1428267 1246859 1211820 1235688 1384825 1666882 1235738 1666890	·

F 83 F 84	F 7	V F 7	À					BLOCK NG F-5	CONTENT	ſS
	5 0 F	5 0 F	R E A			Q T			TITLE	GRID
	8 3	8 4	C O			R			AIR CLEANER Alternator Battery	1-E9 1-88 1-E6
DESCRIPTION	3	4	Đ	SERIAL NU FROM	UMBER TO	Ū.	PART NUMBER	HONDA CODE	BRAKE CALIPER FR BRAKE CALIPER RR BRAKE MASTER CYL FR	1-D1 1-E2 1-D4
AP, MASTER CYLINDER EVER COMP , L. HANDLEBAR DLT, R. HANDLEBAR LEVER	- 3	4 4				1 1	45540-MB4-671 53178-KE8-006	1666882 1373992	BRAKE MASTEP CYL RR CABLES CAM CHAIN CAMSHAFT CANISTER CARBURETOR (ASSY LINK)	1-E1 1-D3 1-B5 1-B4 1-F11 1-C8
PIVOT DLT, SOCKET, 6X23	3 3	4			1	1 2	90114-MA5-671 90117-MB0-000	0952416 1237072	CARBURETOR COMPONENTS CLUTCH	1-C9 1-B6
DLT, OIL, 10X22	3	4				2	90145-KE8-000	1310994	CLUTCH MASTER CYLINDER CONTROL LEVERS COWL	1-D5 1-D3 1-F1
DLT, OIL, 10X22	3	4	1				1	2072775	COWL RR CRANKCASE COVER L	1-E5 1-B9
OLT, OIL, 10X22		4				2	90145-VM0-000	1787043	CRANKCASE COVER R	1-B6
DLT, OIL, 10X22	3	4				2	90145-961-010	1792548	CRANKSHAFT CYLINDER BLOCK	1-C2 1-C1
ASHER, OIL BOLT	3	4				4	90545-300-000	0189902	CYLINDER HEAD COVER Cylinder Head Fr Cylinder Head Rr	1-81 1-81 1-83
ISSHIN)	3	4				,	00651 277 002	0400570	ENBLEMS Fender, Fr	1-G2 1-D8
CREW, FLAT, 4X12		4				2	90651-377-003 93600-04012-1G	0400572 1237346	FENDER, RR FRAME BODY	1-F5 1-F8
CREW-WASHER, 4X12		4			1	1	93893-04012-17	1237353	FRONT SHOCK ABSORBER	1-D9
JT, FLANGE, 6MM		4					94050-06000	0471623	FUEL TANK GASKET KIT B	*-E7 1-E4 1-C1
									GASKIT KIT A GEARSHIFT DRUM	1-C11 1-C6
									HANDLEBAR	1-D6
									HEADLIGHT	1-D1 1-D8
					ĺ				IGNITION COIL INSTRUMENTS	1-F6 1-D1
									LABELS	1-G2
									MUFFLER EXHAUST DIL FILTER	1-E10 1-B11
									OIL PAN	1-B11
									OIL PUMP PEDAL. BRAKE	1-811 1-E11
									PEDAL GEARSHIFT	1-E11
									PISTON PULSE GENERATOR	1-C2 1-87
					1				PURGE CONTROL VALVE RADIATOR	1-F12 1-F7
					Í				SEAT	1-E5
									SHOCK ABSORBER, RR SIDE COVER	1-F2 1-E6
									STAND	1-E12
									STARTER MOTOR STARTING CLUTCH	1-811 1-87
r.									STEERING STEM	1-D8
									STEP STRIPES	1-E11 1-G2
									SWINGARM SWITCHS	1-F1
									TAILLIGHT	1-D3 1-F5
									TENSIONER	1-85
									THERMOSTAT	1-C7 1-F1
									TOP BRIDGE	1-D6
									TRANSMISSION TURN SIGNAL	1-C5 1-F4
									VALVE	1-B4
									WATER PIPE WATER PUMP	1-C7 1-99
									WHEEL, FR WHEEL, RR	1-D1 1-E3
									WIRE HARNESS	F6
								59	GRID NO	

 RC150*
 FRAME_ND
 DM000017
 TO
 DM008120

 PC150*
 FRAME_ND
 EM100005
 TO
 EM103270

 RC151*
 FRAME_ND
 EM100062
 TO
 EM100437

HANDL	EBAR	•	TOP	BR	IC)G	Ε	

to the second se

Туре	Key No.
TYPE 1	*01 *20
	A** , B**
TYPE 2	*21 *40
	C** , D**

G39-BMB2 56TABLE

1-D 6

•: 0, 1, 2, 3, 4, 5, 6, 7, 8 or 9

60

RC150* FRAME NO - DM000017 TO DM008120 RC150* FRAME NO - EM100006 TO EM103270 RC151* FRAME NC - EM100002 TO EM100437

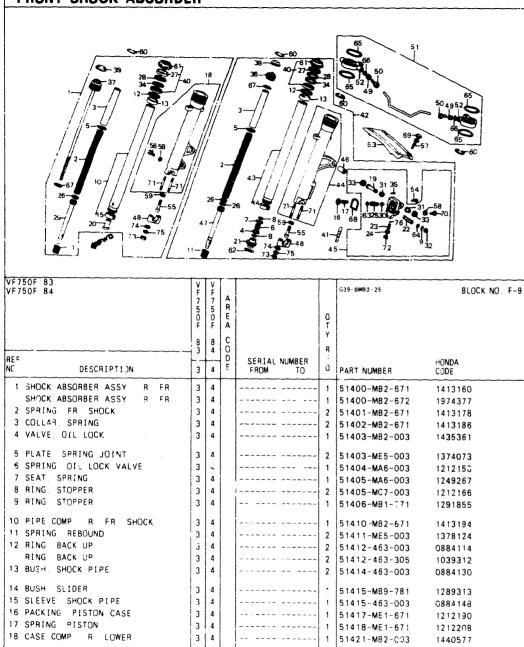
VF7	50F 84	V F 7	F	AR				BLOCK NO F-6	CONTENT
		50F 83	5 0 F 8 4	E A C O		Q T Y R			TITLE AT ^o CLEANER A. TENNATOR
REF NO	DESCRIPTION	3	4	DE	SERIAL NUMBE FROM TO	RE	PART NUMBER	HONDA CODE	EATTERY "RAKE CALIPER FR BRAKE CALIPER RR BRAKE XASTER CYL FR
1	GUIDE, CABLE	3	4			2	17908-MB2-000	1424852	BRAKE MASTER CYL RR CABLES
	GUIDE, CABLE	3	4			2	17908-MH2-010	1791995	CAN CHAIN CANSHAFT
2	KEY SET	3	-			1	35010-MB2-000	1429075	CANISTER
	KEY SET	3	-			1	35010-MB2-010	2094589	CARBURETOR (ASSY LINK) CARBURETOR COMPONENTS
	KEY SET	3	-			1	35010-MB2-020	2094597	CLUTCH CLUTCH MASTER CYLINDER
	KEY SET	3	-			1	35010-MB2-030	2660629	CONTROL LEVERS
	KEY SET	-	4	A		1	35010-MB2-700	1700335	COWL RR CRANKCASE COVER
	KEY SET	-	4	AC		1	35010-MB2-880	1700343	CRANKCASE COVER. R
3	SWITCH ASSY , COMBINATION &								CRANKSHAFT CYLINDER BLOCK
	LOCK SWITCH ASSY., COMBINATION &	3	-			1	35100-MB2-007	1424985	CYLINDER HEAD COVER CYLINDER HEAD FR CYLINDER HEAD RR
	LOCK	-	4			1	35100-MB2-701	1700350	FMBLENS FENDER FR
4	BASE COMP., CONTACT	3	_				35101-MB2-007	1424993	FENDER RR FRAME BODY
	BASE COMP., CONTAC?	-	4			1	35101-MB2-701	1700368	FRONT SHOCK ABSORBER
5	KEY, BLANK (TYPE 1)	3	4			1	35121-KW3-771	3029840	FUEL PUMP FUEL TANK
								5025040	GASKET KIT B GASKIT KIT A
	KEY, BLANK (TYPE 1)	3	4) 35121-MA6-811	1246750	GEARSHIFT DRUM
	KEY, BLANK (TYPE 2)	3	4			(1) 35122-KW3-771	3029857	HANDLEBAR HEADLIGHT
	KEY, BLANK (TYPE 2)	3	4			(1	35122-MA6-811	1246768	HORN IGNITION COIL
	PLATE ASSY., FUSE	3	4	[1	38200-MB2-000	1429281	INSTRUMENTS
/	COVER, FUSE PLATE	3	4			1	38210-MB2-000	1429299	LABELS MUFFLER EXHAUST
8	PIPE, R. HANDLEBAR	3	-			1	53100-MB2-307	1697168	OIL FILTER OIL PAN
	PIPE, R. HANDLEBAR	3	-				53100-MB2-671	1782705	OIL PUMP
	PIPE, R. HANDLEBAR	-	4			1	53100-MB2-770	1701671	PEDAL BRAKE PEDAL GEARSHIFT
	SPACER, FR. SHOCK	3	4			2	53104-MB2-670	1430545	PISTON PULSE GENERATOR
	SPACER, FR. SHOCK	3	4				53104-MB2-671	1788694	PURGE CONTROL VALVE RADIATOR
10	PIPE, L. HANDLEBAR	3	-			1	53150-MB2-307	1697176	SEAT SHOCK ABSORBER RR
	PIPE, L. HANDLEBAR	3	-			1	53150-MB2-671	1782713	SIDE COVER STAND
	PIPE, L HANDLEBAR	-	4			1	53150-MB2-770	1701713	STARTER MOTOR
	BRIDGE. FORK TOP	3	4			1	53230-MB2-000	1430602	STARTING CLUTCH STEERING STEM
	BRIDGE, FORK TOP	3	4			1	53230-MB2-010	1792308	STEP STRIPES
12	BOLT, FLANGE, 8X19	3	-			2	90104-MJ1-000	1735307	SWINGARM SWITCHS
	BOLT, FLANGE, 8X19	3	-			2	90105-MA6-000	1250893	TAILLIGHT TENSIONER
	BOLT, COMBINATION SWITCH								THERMOSTAT
	SETTING	-	4			2	90105-MC7-610	1271980	TOOLS TOP BRIDGE
13	BOLT, SOCKET, 8X34	3	4			2	90112-MB0-000	1250976	TRANSMISSION
1.4									TURN SIGNAL VALVE
	BOLT, SOCKET, 7X48 BOLT, SOCKET, 8X55	3	4			-	90151-MB2-000	1431253	WATER PIPE WATER PUMP
		3					90166-MB2-000	1431261	WHEEL FR
17	NUT, STEERING STEM	3	4				90304-425-000	0719401	WHEEL RR WIRE HARNESS
18		3	4			1	90503-425-000	0719443	
10	WASHER, PLAIN, 7MM	3	4			2	90511-MB2-000	1476936	
19	SCREW, PAN, 5X16	3	4			2	93500-05016-0G	0256933	
20	SCREW, PAN, 5X35	3	4			2	93500-05035-0G	0700823	
		L							
								61	GRID NO.

1-D 6

HANDLEBAR • TOP BRIDGE		7505 83 VF750F 84	V V F 7 7 5 5 0 F 0 F F A		BLOCK NO F-6	CONTENTS
		REF NU DESCRIPTION	8 8 C 3 4 D 3 4 E FRCM		HONDA CODE	TITLE GRID AIR CLEANER 1-E9 ALTERNATOR 1-88 BATTERY 1-88 BRAKE CALIPER FR BRAKE CALIPER RR BRAKE CALIPER RR BRAKE MASTER CYL FR CABLES 1-04 CAM CHAIN 1-85
		21 SCREW, FLAT, 6X40 22 FUSE B (15A)		2 93600-06040-0G 5 98200-21500	1391622 0252387	LAMISTAFI 1 1-84 CAMISTER (ASY LINKI 1-F12 CARBURETOR (ASY LINKI 1-F2 CARBURETOR COMPONENTS 1-C9 CLUTCH MASTER CYLINDER 1-05 CONTROL LEVERS 1-03 COMI RR 1-F13 COMI RR 1-F13 CANKCASE COVER 1 1-85 CRANKCASE COVER 1-85 CRANKCASE 1-85 CRANKCASE COVER 1-85 CRANKCASE 1-
Түрө	Key No.					SHOCK ABSORBEP. RR 1-F2 SIDE COVER 1-E6 STAND 1-E12 STARTER MOTOR 1-612 STARTER MOTOR 1-613
TYPE 1	+01 +20					STARTING CLUTCH 1-B7 STEERING STEM 1-DB JEP 1-E1 STRIPES 1-G2
TYPE 2	A** , B** *21 *40 C** , D**					SWINGARM 1-F1 SWITCNS 1-D3 TAILLIGHT 1-F5 TENSIONER 1-08 THERMOSTAT 1-C7
•: 0, 1, 2, 3, 4, 5, 6, 7, 8 or 9	G19 8MB2 55					TOQIS 1-FI TOP BRID'E 1-66 TRANSMISSION 1-65 TURN SIGNAL 1-F4 VALVE 1-B4 WATER PIPE 1-07 WATER PIPE 1-65 WHEEL FR WHEEL R WHEEL R WHEEL R WIRE HARNESS 1-F6
50° FRAME NO DM000017 TO DM008120	1-	-D 7			63	GRID NO.
50° FRAME NO EM100006 TO EM103270 51° FRAME NO. EM100002 TO EM100437						1~D 7

STEERING STEM . HOR	N				FRONT FENDER					CONTENT
		3							۰.	TITLE ALTERNATOR BATTERNATOR BATTERNATOR BATTERNATOR BRAKE CALIPER FR BRAKE LALIPER FR BRAKE MASTER CYL FR BRAKE MASTER CYL FR CABLISS CAM CHAIN CANSTAFT CANSTAFT CANSTAFT CANSTAFT CANSTAFT CANSTAFT CANSTAFT CANSTAFT CANSTAFT CUTC- MASTER CYLINER COM- CUTC- MASTER CYLINER COM- CUTC- MASTER CYLINER COM- CUTC- MASTER CYLINER COM- COM- CUTC- MASTER CYLINER COM- COM- CUTC- MASTER CYLINER COM- COM- CUTC- MASTER CYLINER COM- COM- CUTC- CUTC- CUTC- CUTC- CUTC- CUTC- COM- COM- COM- COM- COM- COM- COM- COM- CYLINDER HEAD COM- CYLINDER HEAD FR FENDER FR FENDER FR FENDER FR FENDER FR FENDER RF FENDER FR FENDER RF FENDER br>FENDER FE
VF750F 83 VF750F 84	V V F7755 F580 F584 007 8840		G39-BMB2 23 Q T Y R	BLOCK NO F-7		V V F7 F7 A F7 50 F F 8 8 4 C			BLOCK NO. F-B	FEMDER R FRAME BODY FRDNT SHOCK ABSORBER FUEL PUMP FUEL TANK GASKET KIT B GASKIT KIT A GEARSHIFT DRUM HANDLEBAR HEADLIGHT HORN IGMITION COIL INSTRUMENTS LABELS
REF NO DESCRIPTION	3 4 U 3 4 E	SERIAL NUMBER FROM TO	E Q PART NUMBER	HONDA CODE	REF	3 4 0		PART NUMBER	HONDA CODE	MUFFLER EXHAUST OIL FILTER OIL PAN OIL PUMP
1 STAY HORN 2 HORN COMP (HIGH) 3 STEM COMP STEERING 4 DUST SEAL. STEERING HEAD 5 DUST JEAL. STEERING HEAD 6 THREAD COMP STEERING HEAD 10 TOP 7 HOLDER. GREASE 8 BOLT. SOCKET 10X30 9 THREAD B. STEERING HEAD UPPER 10 WASHER. LOCK 11 BEARING HEAD PIPE UPPER (NACHI) BEARING. HEAD PIPE UPPER 12 BEARING. HEAD PIPE LOWER BEARING HEAD PIPE LOWER 13 BOLT. FLANGE 8X14 BOLT. FLANGE 8X14	3 4 3 4		1 38102-MB2-000 1 38110-MB2-004 1 53200-MB2-000 1 53213-MB4-771 1 53214-371-010 1 53223-371-010 2 90152-MB0-000 1 90302-425-830 1 90506-425-832 1 91015-MB4-771 1 91016-371-000 2 91016-MB4-771 1 95700-08014-07 1 95701-08014-07	1432244 1425024 1430586 1546951 0470948 1430594 0470955 1251107 0823930 0823948 0923227 1547132 0471284 1547140 0802462 2723997	2 CLAMP, R. FR. BRAKE HOSE 3 CLAMP, L. FR BRAKE HOSE 4 FENDER COMP., FR *NH121PA* (PEARL SHELL WHITE-A) 5 BOLT, FLANGE, 6X14	3 4 3 4 3 4 3 4 3 4 3 4 3 4 3 4 3 4 3 4 3 4 3 4 3 4		45451-473-000 60108-MB2-000 60109-MB2-000 61100-MB2-000ZA 96000-06014-00	1435353 1430628 1430636 1414101 0782854 2154672	UL PUMP PEDAL BRAKE PEDAL GEARSHIFT PISTOM PULSE GENERATOR PURGE CONTROL VALVE RADIATOR SEAT SIDE COVER START MOTOR STARTING STEM STARTING STEM STEP STRIPES STRIPES SWINGARM SWITCHS TALLIGHT TENSIONER TALLIGHT TENSIONER THERMOSTAT TOOLS TAT TOOLS TAT TAT TOOLS TAT TAT TOOLS TAT TAT TOOLS TAT TAT TAT TOOLS TAT TAT TOOLS TAT TAT TAT TAT TAT TAT TAT TAT TAT TAT
4 C150' FRAME NO DM000017 TO DM0081	20			1-D 8			- 	~ <u>k~~~</u> ~ <u>~~</u> ~~~~~~~~~~~~~~~~~~~~~~~~~~~	65	GRID NO.
IC150' FRAME NO EM1000017 TO EM0081 IC150' FRAME NO EM100006 TO EM1032 IC151' FRAME NO EM100002 TO EM1004	70									1-D 8

FRONT SHOCK ABSORBER



1-D 9

VF7	50F 83 50F 84	V F 7	F 7	AR					BLOCK NO F-S	CONTENTS	5
		5 0 F	5 0 F	Ê			Q T			TITLE	GRIC
		8	8	C			Y R			ALTERNATOR BATTERY	1-E9 1-88 1-E6
RE F NO	DESCRIPTION	3	4	D E	SERIAL FROM	NUMBER TO	E Q	PART NUMBER	HONDA CODE	BRAKE CALIPER HR BRAKE MASTER CYL FR	1-D1 1-E2 1-D4
19	COLLAR, PISTON	3	4				1	51423-MB1-771	1291871	CABLES	1-E1 1-D3
20	PIECE, DIL LOCK	3	4				1	51432-MB2-003	1437680		1-85
21	PIECE, OIL LOCK	3	4				1	51432-MB7-611	12893-7	CANISTER	1-F1 1-C8
22	RCD, ADJUSTING	3	4				1	51433-MB1-771	1291889	CARBURETOR COMPONENTS	1-09
23	SPRING, CLICK	3	4				1	51434-MC7-003	1212257	CLUTCH MASTER CYLINDER	1-66
24	WASHER, SPECIAL, 5MM	3	4				1	51435-MC7-003	1217413		1-D3 1-F1
	PISTON	3	4				1	51436-MB1-771	1291897	COWL RR	1-E5
	RING, PISTON	3	4				3	51437-ME5-003	1378132		1-89 1-86
	HOLDER, GREASE	3	4	[2	51437 MES 003	1289354	CRANKSHAFT	1-C2 1-C1
	WASHER, HOLDER	3	4				2	51439-MB9-781	1289362	CYLINDER HEAD COVER	1-B1
			4 * 1				1	0.400 000 /01	1203302		1-81 1-83
	PIPE COMP., SEAT	3	4				1	51440-MB2-003	1440585	EMBLEMS	1-G2
	RUBBER, STOPPER	3	1				1	51441-MC7-003	1212281	FENDER, RR	1-D8 1-F3
31	BOOT, PISTON CASE	3	4				2	51442-MC7-003	1212299		1-F8 1-D9
	WASHER, L. SIDE	3	4				1	51444-MB1-771	1291905	FUEL PUMP	1~E7
33	HOLDER, BOOT	3	4				2	51445-MC7-003	1212315	GASKET KIT B	1-E4 1-C1
34	CIRCLIP, INTERNAL	3	4		!		2	51447-463-003	0884197		1-01
35	PIN, PARALLEL	3	4		i		1	51448-MB1-771	1390723		1-D6 1-D1
36	BOLT ASSY ., FR. SHOCK	3	4				1	51450-ME5-003	1374131	HORN	1-D8
37	BOLT ASSY., FR. SHOCK	3	4				1	51454-MB2-671	1435387		1-F6 1-D1
38	CAP, AIR VALVE	3	4				1	51456-MB2-003	1435395	LABEL	1-G2
20				ł			Ι.			OIL FILTER	1-B1
	CAP, ADJUSTING PLATE	3	4				1	51458-MG5-611	1708379	OIL PAN OIL PUMP	1-81
40	SEAL SET, FR. SHOCK	3	4				2	51490-MB9-781	1289412	PEDAL BRAKE	1-E1
	SEAL SET, FR. SHOCK	3	4				2	51490-MB9-782	1837574	P. TON	1-E1 1-C2
	SEAL SET, 'R SHOCK	3	4	l I			2	51490-MG2-305	1447424		1-87 1-F1
	SEAL SET, FR SHOCK	3	4				2	51490-403-305	1052620	RADIATOR	1-F7 1-E5
41	LABEL, FR. SHOCK	3	4	l			1	51496-MC7-670	1249390	SHOCK ABSORBER RR	1 - F2
42	SHOCK ABSORBER ASSY L. FR	J	4				1	51500-MB2-672	2066199		1-E6
43	PIPE COMP., L. FR. SHOCK	3	4				1	51510-MB2-671	14132:0	STARTER MUTOR	1-B1
44	CASE COMP., L. LOWER	3	4				1	51521-MB2-003	1435403	STEERING SILM	1-8/ 1-08
	CASE COMP., L. LOWER	3	4				1	51521-MB2-0i3	2481091	STRIPES	1-E1 1-G2
45	CASE COMP , L. PISTON	3	4	1			1	51530-ME7-671	1395275	SWINGARM	1-F1 1-D3
	BUSH, PIVOT	3	4					51532-MB2-300	1430420	TAILLIGHT	1-F5
	PIPE, SEAT	3	4					51532-MB2-300	1430420		1-85
	HOLDER, FR. SHOCK AXLE	3	4	i			2	51634-410-003		TOOLS	1-F1
	SLIE''E	3	4				2	53134-MG5-671	0483370 1306984	RANSMISSION	1-D6 1-C5
			'				1		1200304	VALVE	1-F4 1-84
_	BOLT, HEX.	3	4				2	53135-MG5-671	1306992	WATER PIPE	1-07
	EQUALIZER COMP. FR SHOCK	3	4	l			1	53137-MB2-003	1430552	WHEEL FR	1-D1
	JOINT, L AIR	3	4				2	53139-MG5-671	1307032	WHEEL. RR WIRE HARNESS	1-E3 1-F6
	STABILIZER, FR SHOCK	3	4				1	53240-MB2-00J	1430610		
54	BOLT SOCKET 6MM	3	4	1			4	90116-MC7-003	1213016		
	BOLT. SOCKET	3	4	ł			4	90118-MC7-003	1258300		
55	BOLT SOCKET 8MM	3	4				2	90116-283-010	0254169		

66

 RC150' FRAME ND
 DM000017 T0 DM008120

 RC150' FRAME NO
 EM100006 T0 EM103270

 RC151' FRAME NO
 EM100002 T0 EM100437

1-D 9

FRONT SHOCK AESORBER

JCK NO F-9	CONTEN	ΓS
	TITLE	GRIC
	ATR CLEANER	1-E9
	ALTERNATOR	1-88
	BATTERY	1-66
	BRAKE CALIPER FR	1-D1
	BRAKE CALIPER RR	1-E2
	BRAKE MASTER CYL FR	1-04
	BRAKE MASTER CYL RR	
	CABLES	1-03
	CAM CHAIN	1-85
	CAMSHAFT	1-84
	CANISTER	1-F1)
	CARBURETOR (ASSY LINK)	
	CARBURETOR COMPONENTS	
	CLUTCH	1-86
	CLUTCH MASTER CYLINDER	1-D5
	CONTROL LEVERS	:-03
	COWL	1-F1
	COWL Rh	1-E5
	CRANKCASE COVER L	1-89
	CRANKCASE COVER R	1-86
	CRANKSHAFT	1-C2
	CYLINDER BLOCK	1-01
		1-81
	CYLINDER HEAD FR	1-B1
	CYLINDER HEAD. RR	1-83
	EMBLEMS	1-G2
	FENDER FR	1-D8
	FENDER RR	1-F3
	FRAME BODY	1-F8
	FRONT SHOCK ABSORBER	1-09

20 20 20 20 20 20 20 20 20 20		26-	2	30 - 60 30 - 61 30 - 61 30 - 61 40 - 27 31 - 12 31		45 50 55 50 55 50 55 50 55 50 55 50 55 50 55 50 55 50 55 50 55 50 55 50 55 50 55 50 50	50 495 2 65 65 65 65 65 65 65 65 65 65 65 65 65	REF NO 72 SCREW, PA SCREW, PA SCREW, PA 73 NUT, HEX. 74 WASHER, P 75 WASHER, S 76 BALL, STE
VF750F-83 VF750F-84	V F 7 5 0 F 8	VF750F	A R E A C		Q T Y	G39-8M67-25	BLOCK NO F-9	
REF NO DESCRIPTION	3	4	O D E	SERIAL NUMBER FROM TO	R E Q	PART NUMBER	HONDA CODE	
56 BOLT. HEX. 6X17 57 BOLT. SOCKET. 8X17 58 GASKET, FR. SHOCK DRAIN VALVE 59 WASHER, SPECIAL. BMM 60 RING, STOPPER 61 DUST SEAL 62 O-RING 35 5X2 63 O-RING D. 15 8X7 4 O-RING D. 13 8X2 4 64 C RING 6 8X1 9 O-RING 8. 6 8X1 9 O-RING 8. 6 8X1 9	3 3 3 3 3 3 3 3 3 3 3 3 3 3 3 3 3 3	4 4 4 4 4 4 4 4 4 4 4 4				90125-MB2-003 90153-MB0-000 90543-273-000 90544-283-000 90602-MG5-670 91254-463-003 91302-MA3-661 91308-MC7-003 91311-PH7-003 91306-PJ4-000 91310-h.7-003	1500081 1251123 0052209 0259457 1318476 0886234 1290733 1251552 2373504 2373447 1218569	
65 O-RING, 38 5X2 (SHOWA) 66 O-RING 67 O-RING 29 2X3 5 68 O-RING 49 4X3 1 69 CAP, SOCKET BOLT, 8MM 70 BOLT, HEX, 6X8 BOLT, HEX, 6X8 71 BOLT, STUD, 8X50	3 3 3 3 3 3 3 3 3 3 3 3 3 3 3 3 3 3 3 3	4 4 4 4 4			4 2 1 4 2 2 4	91352-M35-b, 91353-M65-671 91356-MA3-661 91399-M80-003 91455-M80-000 92000-06008-0A 92101-06008-0A 92700-08050-3B	1311232 131.257 1374150 1250900 1251677 0724377 2504868 0416966	


VF750F 83 VF750F 84

1-D 10

O O E O T F A T		F 7	V F 7	AR			BLOCK NO F-9	CONTEN	ΓS
PAN. 5X10 3 4		F 8 3 3	F 8 4	E A C D D	T Y R E	PART NUMBER		A'R CLEANER Alternator Batery Brake Caliper fr Brake Caliper fr Brake Caliper fr	1-E9 1-88 1-E6 1-D11 1-E2 1-D4
	PAN, 5X1C PAN, 5X10 X. 8MM PLAIN 8MM SPRING. 8MM	3 3 3 3 3	4 4 4 4 1		1 1 4 4 4	93500-05010-1A 95510-05010-0A 94030-08000 94101-08000 94111-08000	0814343 0173583 0114686 0059097 0058982 0058917	CABLES CAM CHAIN CAMSHAFT CANSTER CANSTER CANSTER CANSTER CANSTER CANSTER CANSTER CANSTER CUTCH CUTCH MASTER CYLINDER CUTCH CUTCH MASTER CYLINDER COWL COWL COWL COWL COWL COWL COWL COWL	1-035 045 1-0-04 045 045 045 045 045 045 045 045 045 0
69 GRID NU.							69	GRID NU.	

68

RC150* FRAME NO DM000017 TO DM038120 RC150* FRAME ND . EM100006 TO EM103270 RC151' FRAME NO EM100002 TO EM100437



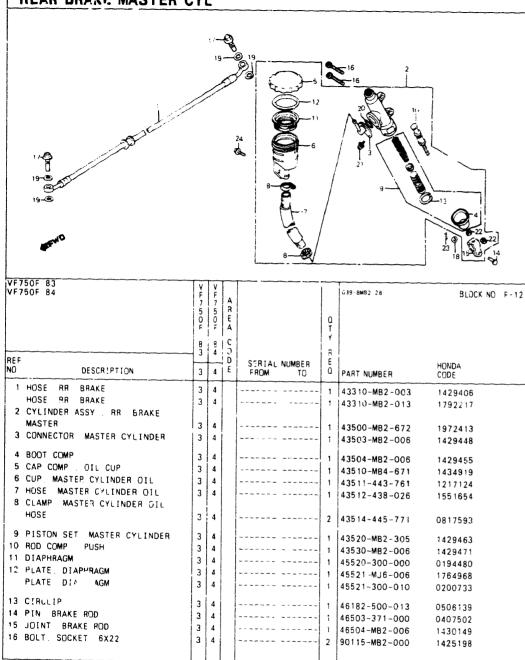
	0F'83 0F'84	V F 7	V F 7 5	AR				BLOCK NO F-10	CONTENT	S
		5	0	E		Q			TITLE	GRID
		F	F	A		T Y			ATR CLEANER	1- E9
		8	8	C 0		R			ALTERNATOR	1-88
REF		Ľ	4	D	SERIAL NUMBER	Ē		HONDA	BATTERY BRAKE CALIPER, FR	1-E6 1-D11
NO.	DESCRIPTION	3	4	E	FROM TO	้ว	PART NUMBER	CODE	BRAKE CALIPER RR BRAKE MASTEF CYL FR	1-E2 1-D4
12 F	ETAINER, BRACKET	3	4			2	45112-445-631	1095496	BRAKE MASTER CYL. RF CABLES	1-E1 1-D3
	RIDGE, CALIPER BRACKET	3	4			i	45113-MB7-610	1248194	CAM CHAIN	1-85
14 E	BOLT, PIN	3	4			2	45131-MA3-006	1012004	CAMSHAFT CANISTER	1-84 1-F12
	BOOT B	3	4			2	45133-MA3-006	1012012	CARBURETOR (ASSY LINK) CARBURETOR COMPONENTS	1-C8 1-C9
16 E	BOOT, PIN	3	4			4	45133-166-016	1012020	CLUTCH CLUTCH MASTER CYLINDER	1-86
17 0	ALIPER ASSY . R FR						[CONTROL LEVERS	1-D5 1-D3
	NISSHIN ASK)	3	4			1	45200 1002 007	1420/07	COWL, RR	1-F11 1-E5
	CALIPER ASSY R. FR.	3	1			1	45200-MB2-007	1430107	CRANKCASE COVER L CHANKCASE COVER R	1-89 1-86
	NISSHIN TT)	3	4			1	45200-MB2-008	1430115	CRANKSHAFT	:-C2
	CALIPER COMP., R	3	4			1	45201-MB4-006	1387950	CYLINDER BLOCK CYLINDER HEAD COVER	1-C1 1-B1
						1	1-5201 109-000	1307330	CYLINDER HEAD FR CYLINDER HEAD RR	1-B1 1-B3
	SEAL, PISTON	3	4			4	45209-MA7-006	1302314	EMBLEMS	1-G2
	RACKET COMP., R. FR.	3	4			1	45210-445-632	1073105	FENDER RR	1-D8 1-F3
	IN, HANGER	3	4			4	45215-MA3-006	1012046	FRAME BODY FRONT SHOCK ABSORBER	1-F8 1-D9
	PLATE	3	4			2	45217-MA3-006	1012053	FUEL PUMP	1-E7
23 5	LEEVE, FR. CALIPER BRACKET	3	4			1	51536-MB2-000	1432277	FUEL TANK GASKET KIT B	1-E4 1-C11
24 E	IDLT, SOCKET, 10X40	3	4			١,	90131-MB2-000	1431238	GASKIT KIT A GEARSHIFT DRUM	1-011
	OLT, FLANGE, 8X49	3	4			1	90180-MA3-006	1053107	HANDLEBAR	1 D6
	OLT, FLANGE, 8X55	3	4				90180-MA3-660	1213107	HEADL 1GHT	1-D1 1-D8
27 C	-RING D, 13.8X2.4	3	4			2	91308-MC7-003	1251552	IGNITION COLL INSTRUMENTS	1-F6 1-D1
C	-RING D, 13.8X2 4	3	4			2	91311-PH7-003	2373504	LABELS	1-G2
									MUFFLER EXHAUST OIL FILTER	1-E10 1-B11
	BOLT, FLANGE, 6X10	3	4			2	95700-06010-07	0663930	OIL PAN OIL PUMP	1-811 1-811
	BOLT. FLANGE, 6X10	3	4			2	95701-06010-07	2374734	PEDAL BRAKE	1-E11
	OLT. FLANGE, 6X12	3	4				95700-06012-07	0481176	PEDAL GEARSHIFT PISTON	1-E11 1-C2
	OLT, FLANGE, 10X40	3	4			1	95701-05012-07	2387108	PULSE GENERATOR PUMGE CONTROL VALVE	1-87 1-F12
		5	-			2	95800-10040-07	1020742	RADIATOR	1-F7 1-E5
									SHOCK ABSORBER RR	1-F2
									SIDE COVER STAND	1-E6 1-E12
									STARTER MOTOR STARTING CLUTCH	1-811 1-87
									STEERING STEM	1-Da
									STEP STRIPES	1-E11 1-G2
									SWINGARM	1-F1
			ł						SWITCHS TAILLIGHT	1-D3 1-F5
									TENSIONER THERMOSTAT	1-85 1-C7
									TOOLS	1-F10
									TOP BRIDGE TRANSMISSION	1-D6 1-C5
									TURN SIGNAL VALVE	1-F4 1-B4
			1 1						WATER PIPE	1-C7
									WATER PUMP WHEEL FR	1-89 1-D1
									WHEEL RR WIRE HARNESS	1-E3 1-F6
						ļ			THE MARIE JJ	,-ro
										
								71	GRID NO.	

RC150* FRAME NO. DM000017 TO DM008120 RC150* FRAME NO. EM100006 TO EM103270 RC151* FRAME NO. EM100002 TO EM100437

	VF750F 83 VF750F 84	F F A 5 5 R			BLOCK NO. F-11	CONTENT
	REF NO DESCRIPTION	5 5 R 0 0 E F F A 8 8 C 3 4 D 3 4 E	SERIAL NUMBER	Q T Y R E Q PAH <i>i</i> NUMBER	HONDA CODE	TITLE AIR CLEANER ALTERNATOR BATTERY BRAKE CALIPER FR BRAKE CALIPER RR BRAKE MASTER CYL. FR
	14 NUT, AXLE, 12674 5 DUST SEAL, 22X42X7 16 DUST SEAL, 40X50X5 (ARAI) 17 BEARING, RADIAL BALL, 6302U BEARING, RADIAL BALL 6302UU	3 4 3 4 3 4 3 4 3 4 3 4	1	1 97305-MB2-000 1 91252-MCT 003 1 91258-410-012 2 96140-63020-10 2 96150-63020-10	1425263 1210913 0670992 0239889 1213347	BRAKE WASTER CYL, RR CABLES CAM CHAIN CANSHAFT CANISTER CARBURETOR (ASY LINK, CARBURETOR COMPONENTS CLUTCH CLUTCH MASTER CYLINDER COWL, RR COWL, RR CRANKCASE COYER, L CRANKCASE COYER, L CRANKCASE COYER, R CRANKCASE COYER, R CRANKCASE COYER, CYLINDER HEAD, CN CYLINDER HEAD, CN CYLINDER HEAD, CN EMBLENS FENDER, FR
750F-83 750F-84 750F-84 777A 77A 77A 77A 77A 77A 77A 77A 77A 7						FRAME BODY FRONT SHOCK ASCREER FUEL PUMP FUEL TANK GASKET KIT A GASKIT KIT A GASKIT KIT A GASKIT FLORUM HANDLEBAR HEADLIGHT HCRN IGNITION COIL INSTRUMENTS LABELS
DESCRIPTION 3 4 E FROM TO Q FART NUMBER CODE						MUFFLER, EXHAUST DIL FILTER DIL PAN DIL PUMP
WEIGHT. BALANCE (10G) 3 4 N 42704-MB0-000 1272319 WEIGHT. BALANCE (20G) 3 4 N 42705-MB0-000 1247881 WEIGHT. BALANCE (30G) 3 4 N 42705-MB0-000 1247881 WEIGHT. BALANCE (30G) 3 4 N 42706-MB0-000 1247899 VALVE. RIM (BS) 3 4 1 42753-425-003 1032465 VALVE. RIM (DUNLOP) 3 4 1 42753-425-004 1041128						PEDAL. BRAKE PEDAL. GEARSHIFT PISTON PULSE GENERATOR PURGE CONTROL VALVE RADIATOR SEAT SHOCK ABSORBER RR.
AXLE FR WHEEL 3 4 1 44301-MG5-670 1306398 COLLAR. FR WHEEL SIDE 3 4 1 44311-410-000 0482943 COLLAR. FR WHEEL SIDE 3 4 1 44311-425-870 0757633 COLLAR. FR WHEEL DISTANCE 3 4 1 44620-ME5-000 1328913 WHEEL COMP FR 3 - 1 44650-MB2-670 1478489						SIDE COVER STAND STARTER MOTOR STARTING CLUTCH STEERING STEM STEP STRIPES SWINGARM
WHEEL COMP FR - 4						SWITCHS TAILLGHT TENSIONER THERMOSTAT TOOLS TOP BRIDGE TRANSWISSION TURN SIGNAL VALVE
BOX ASSY SPEEDOMETER GEAR 3 4 1 44800-MB2-672 2463420 SHIM DAMPING 3 4 12 45128-ME2-003 1390830 DISK R FR BRAKE 3 4 1 45251-MB0-700 1309095 DISK L FR BRAKE 3 4 1 45251-MB0-700 1309103 BOLT FR DISK 8X59 3 4 12 90105-ME2-000 1390848 BOLT FR DISK 8X59 3 4 12 90106-MF2-010 2045888						WATER PIPE WATER PUMP WHEEL FR WHEEL AR WIRE HARNESS

1-D 12

REAR BRAKE MASTER CYL

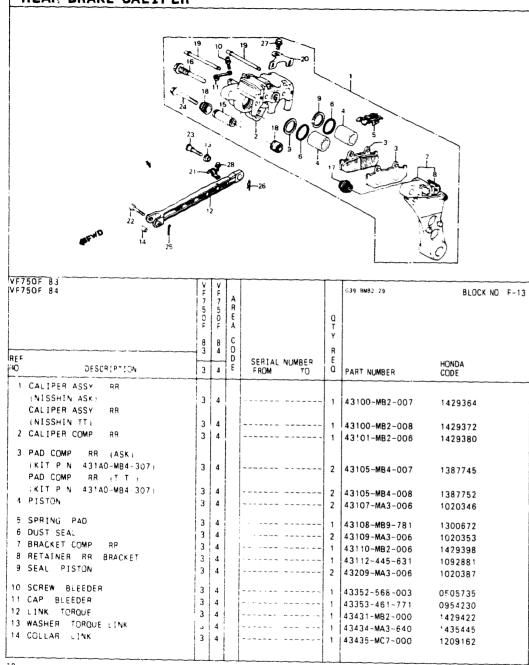


VF750F 83 VF750F 84	V F 7 5	V F 7 5	AR				BLOCK NO F-12	CONTEN	٢S
REF ND DESCRIPTION	0 F 3 3	50F 81		SERIAL NUMBER FROM TO	Q T Y R E Q	PART NUMBER	HONDA CODE	YITLE AJR CLEANER ALTERWATOR BATTERY BRAKE CALIPER FR BRAKE CALIPER RR	GRID 1-E9 1-B8 1-E6 1-D11 1-E2
17 BOLT. OIL. 10X22 JOLT OIL. 10X22 BOLT. OIL. 10X22 BOLT. OIL. 10X22 18 WASHER. 7X12 19 WASHER. OIL BOLT 20 O-RING. 14 8X2 4 21 SCREW-WASHER. 4X12 22 NUT HEX. BMM 23 PIN. SPLIT. 1 6X15 PIN. SPLIT. 1 6X25 24 BOLT. FLANGE. 6X14 BOLT. FLANGE. 6X14	3 3 3 3 3 3 3 3 3 3 3 3 3 3 3 3 3 3 3	4 4 4 4 4 4 4 4 4 4 4 4 4			2 2 2 2 1 1 1 1 1 1 1	90145-KE8-000 90145-KM3-750 90145-VM0-000 90145-961-010 90501-310-000 90545-300-000 91212-422-006 93893-04012-18 94002-08000-0S 94201-16150 94201-16250 95700-06014-00 95701-06014-00	1310994 2072775 1787043 1792548 0113654 0189902 0693481 0954412 0156075 0058313 0058339 0671198 2410884	BRAKE MASTER CYL FR BRAKE MASTER CYL RR CABLES CAN CHAIN CAMSTART CANISTER CARSUNETUR (ASSY LINK) CARSUNETUR COMPONENTS CAUTCH MASTER CYLINDER CONTROL EVERS CONT CUTCH MASTER CYLINDER CONTAL EVERS CONL RR CONTAL EVERS CONL RR CRANKCASE COVER L CRANKCASE COVER L CRANKCASE COVER R CRANKCASE COVER R CHINDER HEAD COVER CYLINDER HEAD CYLINDER HEAD STARTER DOVEN STARTER WITCH STARTOR SUNCASS STARTER NOTOR STARTER SIGNAL VALVE WATER FIPE SWITCHS TALLIGHT THENSIONSER THER SIGNAL VALVE WATER FIPE WATER FIPE WAT	

74

RC150* FRAME NO DM000017 TO DM008120 RC150' FRAME NO EM100006 TO EM103270 RC151* FRAME NO EM100002 TO EM100437 1-E 1

REAR BRAKE CALIPER



1-E 2

750F 84	F 7 5	V F 7 5	AR				BLOCK NG F-13	CONTENT	S
	0 F 8	0 F 8	E A C		Q T Y			TITLE AIF CLEANER ALTERNATOR	GR 1- 1-
F	3	4	D E	SERIAL NUMBER FROM TO	R E Q	PART NUMBER	HONDA CODE	BATTERY BRAKE CALIPER FR BRAKE CALIPER RR BRAKE MASTER CYL FR	1- 1- 1-
5 SLEEVE	3	4			1	45111-MA3-006	1011930	BRAKE MASTER CYL RR CABLES	t - 1 1 - 1
5 BOLT, PIN	3	4			1	45131-MA3-006	1012004	CAM CHAIN CAMSHAFT	1-1 1-1
7 BOOT B	3	4			1	45133-MA3-006	1012012	CANISTER CARBURETOR LASSY LINK	1-1
B BOOT, PIN	3	4			2	45133-166-016	1012020	CARBURETOR COMPONENTS	1-1 1-1
9 PIN, HANGER	3	4			2	45215-MA2-006	1059860	CLUTCH CLUTCH MASTER CYLINDER	1- 1-
D PLATE	3	4			1	45217-MA3-006	1012053	CONTROL LEVERS	1- 1-
CLAMP B. RR BRAKE HOSE	3	4			1	52115-MB2-000	1425057	CONVL RR	1-
BOLT, RR. BRAKE STOPPER ARM	3	4				90120-MC7-000	1210772	CRANKCASE COVER L CRANKCASE COVER R	1-
BOLT, TORQUE LINK	3	4				90121-MA3-640	1435452	CRANKSHAFT	1-
BOLT, FLANGE 8X49	3	4			1	90180-MA3-006	1053107	CYLINDER BLOCK CYLINDER HEAD COVER	1- 1-
							,000107	CYLINDER HEAD FR CYLINDER HEAD RR	1-
PIN, SPLIT, 2.0X18	3	4			1	94201-20180	0219279	ENBLENS	1-
PIN, SPLIT 2 0X20	3	4			1	94201-20200	0058354	FENDER FR Fender Ar	1- 1-
PIN SPLIT, 2.0X22	3	4	ĺ		1	94201-20220	0058362	FRAME BODY	1-
PIN SPLIT 2 0X25	3	4			1	94201-20250	0058370	FRONT SHOCK ABSORBER	1-
PIN SPLIT 2 0X32	3	4			1	94201-20320	0145607	FIEL TANK GASKET KIT B	1- 1-
PIN, SPLIT, 2 0X35	3	4			1	94201-20350	0058388	GASELT KIT A GEARS-IFT DRUM	1-
PIN, SPLIT 2 0X18	3	4			1	94201-29220		HANDLEEAR	1 -
PIN LOCK 'OMM	3	4			1	94251-10000	1484047	HEADLIGHT HORN	1-1 1-1
BOLT FLANGE 6X10	3	4			1		0159269	IGNITION CUT:	1-
BOLT. FLANGE, 6X10	3	4				95700-06010-07	0663930	INSTRUMENTS LABELS	1 - 1 -
	1	7			1	95701-06010-07	2374734	MUFFLER EXHAUST DIL FILTER	1-1
BOLT. FLANGE, 6X12	3	4			1	95700-06012-00	0487025	OIL PAN	-
BOLT, FLANGE, 6X12	3	4			1	95701-06012-00	2105799	DIL PUMP PEDAL BRAKE	1 - F 1 - F
								PEDAL GEARSHIFT	1
							1	PISTON PULSE GENERATOP	1-1 1-1
								PURGE CONTROL VA. 15	1-1
								RADIATOR	1-1
								SHOCK ABSORBER RR SIDE COVER	1-
								STAND	1- 1-
								STARTER MOTOR STARTING CLUTCH	1- 1-
							1	STEERING STEM	1-
								STEP STRIPES	1-
								SWINGARM	1-
								SWITCHS TAILL OHT	1-
							1	TENSIONER THERMOSTAT	1- 1-
								TOOLS	
								TOP BRIDGE TRANSMISSION	1- 1-
							1	TURN SIGNAL	1-
								VALVE WATEF PIPE	1-
								WATER PUMP	1-
1								WHEEL FR WHEEL RR	1-
								WIRE HARNESS	1-
							77	GRID NO.	

76

RC150* FRAME NO DM000017 TO DM008120 RC150* FRAME NO EM100006 TO EM103270 RC151* FRAME NO EM100002 TO EM100437

REAR WHEEL								VF VF
18 24 17 15 16 16 14 14 14 14 15 15 15 15 15 15 15 15 15 15	AL AL							REF NU 15 16 17 18 19 20 21
50F 83 50F 84	V F 7 5 0	V#750	ARE	22 7		39 BMB2 58	19 5 4 BLOCK NO F-14	22 23 24 25 26 27
DESCRIPTION	F 8 3 3	F 34 4		SERIAL NUMBER FROM TO	Q T Y R E Q	PART NUMBER	HONDA	
ADJUSTER DRIVE CHAIN SPROCKET COMP FINAL DRIVEN (44T) DAMPER. RR WHEEL AXLE RR WHEEL	3 3 3 3 3	4			2 1 5 1	40543-MB2-000 41200-438-000 41241-422-000 42301-MB2-000	CODE 1429315 1052117 0693598 1429323	
COLLAR RR WHEEL SIDE COLLAR RR BRAKE PANEL SIDE SLEEVE RR WHEEL HUB SLEEVE RR AXLE FLANGE COMP FINAL DRIVEN	3 3 3 3 3 3	4 4 4 4 4			1 1 1 1	42311-M82-000 42313-422-000 42604-438-710 42605-393-000 42610-M82-670	1429331 0693622 1020239 0445742 1429349	
COLLAR RR AXLE DISTANCE WHEEL COMP RR WHEEL COMP RR WEIGHT BALANCE (10G) WEIGHT BALANCE (20G)	3 3 3 3 3 3	4 - 4 4			1 1 N N	42620-422-010 42650-MB2-670 42650-MB2-770 42704-MB0-000 42705-MB0-000	0693648 1429356 1700857 1272319 1247881	
WEIGHT SALANCE (30G) TIREASSY RR (BS) TIREASSY RR (DUNLOP) VALVE RIM (BS) VALVE RIM (DUNLOP)	3 3 3 3 3	4 4 4 4			N 1 1 1	42706-MB0-000 42710-MB2-671 42710-MB2-672 42753-425-003 42753-425-004	1247899 1435072 1435080 1032465 1041128	
							1-E 3	Ĺ

750F 84	F 7	F 7	AR				BLOCK NO F-14	CONTENTS
	5 0 F 8	5 0 F 2	E A C		Q T Y			TITLE GI ATR CLEANER 1-
DESCRIPTION	3	4	D E	SERIAL NUMBER FROM TO	R E Q	PART NUMBER	HONDA CODE	ALTERNATOR 1- BATTERY 1- BRAKE CALIPER FR 1- BRAKE CALIPER RR 1- BRAKE MASTER CYL FR 1-
CISK. RR BRAKE BOLT. FR DISK. 8X33 BOLT. FR DISK. 8X33 BOLT. CHAIN ADJUSTING NUT FLANGE. 12MM OIL SEAL. 34X62 2X7 DUST SEAL. 30X52X7 D-RING. 66X3.6 BOLT. STUD. 12X55 NUT. HEX., 8MM CIRCLIP. INTERNAL, 62MM BEARING. RADIAL BALL. 6305U BEARING. RADIAL BALL. 6304UU	3333333333333333	4 4 4 4 4 4 4 4 4 4 4 4 4 4 4 4 4 4 4 4			1 6 6 2 1 5 1 1 5 2 1 1 5 2 1 1 2	43351-M82-000 90105-M80-000 90105-M80-010 90305-M84-003 90305-M84-003 90753-M65-670 91253-442-003 91258-438-711 92716-12055-0E 94001-08000-0S 94520-62000 96140-6305C-10 96150-63040-10	1429414 1250901 2028785 0191312 1384957 • 0384461 • 1311190 0827337 1020726 6693705 0167338 0906594 0257808 0486068	BRAKE WASTER CYL MR BRAKE MASTER CYL RR 1 CARLES CAMESTAFT CAMESTAFT CAMESTAFT CAMESTAFT CAMESTAFT CAMESTAFT CAMESTAFT CAMESTAFT CAMESTAFTOR COMPONENTS 1 CUTCH MASTER CYL NDER 1 CUTCH HEAD CYLER 1 CYL NDER HEAD CYLER 1 CYL NDER HEAD CYLER 1 CYL NDER HEAD CYLER 1 CYL NDER HEAD CH 1 CYL NDER 1 CYL NDER
					I		79	GRID NO.

RC150' FRAME NO EM100006 TO EM103270 RC151' FRAME NO EM100002 TO EM100437

1-E 3

FUEL TANK							VF7
8-63	2	-18		-14 5-13	6	12 9 20	REF
							NO 7 8
	2						
307 83	ABEL	S A	TUS	T BE ORDERED	EPA	RATELY WHEN APPLICABLE	
50F 84	F 7 5 0 F	F750F	AREA		Q	S BLOCK NO	F-15 12 E 13 L
	8	8			Ŷ		14 1
	- 3 3	4	D D		R		15 E
DESCRIPTION	3	4	Ē	SERIAL NUMBER FROM TO	ā	HONDA PART NUMBER CODE	E
VALVE ASSY FUEL	3	-	T		•	16950-MB2-003 1427426	16 0
VALVE ASSY FUEL LEVER FUEL VALVE	3	4			1	16950-MB2-013 1523893	17 0
LEVER FUEL VALVE	3	4			1	16952-MB2-000 1427434	3
BASE, FUEL VALVE	3	4			1	16952-MJ4-870 2300002	
		4			1	16353-MB2-000 1427442	19 N
BASE, FUEL VALVE	3	4			1	16953-MB2-010 1853571	20 B
GASKET TANK COMP FUEL 'PB127CU'	3	4			1	16958-MB4-005 1335251	21 8
(CANDY ALEUTIAN BLUE)	3	-			1	17541 403 67074	8
(CAND) ACCONTAN DLUE)	ľ				'	175A1-MB2-670ZA 1414002	22 B
TANK COMP FUEL 'R107CU'	1				1	17511 002 27070	8
	3	-			1	175A1-MB2-670ZB 1414010	
TANK COMP FUEL "R107CU" (CANDY BOURGOGNE RED)	3	-			1	1/3A1-MB2-6/02B 1414310	
TANK COMP FUEL "RIOTCU"	3	-	A		1		
TANK COMP FUEL 'R107CU' (CANDY BOURGOGNE RED) TANK SET FUEL 'PB127CU' (CANDY ALEUTIAN BLUE) TANK SET FUEL 'R107CU'	3	4	A			175A1-MB2-6702B 1414010	
TANK COMP FUEL 'R107CU' (CANDY BOURGOGNE RED) TANK SET FUEL 'PB127CU' (CANDY ALEUTIAN BLUE) TANK SET FUEL 'R107CU' (CANDY BOURGOGNE RED)	3	4	A	·····	1	175A1-MB2-770ZA 1706860	
TANK COMP FUEL 'R107CU' (CANDY BOURGOGNE RED) TANK SET FUEL 'PB127CU' (CANDY ALEUTIAN BLUE) TANK SET FUEL 'R107CU' (CANDY BOURGOGNE RED) TANK SET FUEL 'PB127CU'	3	4	A	· · · · · · · · · · · · · · · · · · ·	1	175A1-MB2-770ZA 1706860 1/5A1-MB2-770ZB 1706878	
TANK COMP FUEL 'R107CU' (CANDY BOURGOGNE RED) TANK SET FUEL 'PB127CU' (CANDY ALEUTIAN BLUE) TANK SET FUEL 'R107CU' (CANDY BOURGOGNE RED) TANK SET FUEL 'PB127CU' (CANEY ALEUTIAN BLUE)	3	4			1	175A1-MB2-770ZA 1706860	
TANK COMP FUEL 'R107CU' (CANDY BOURGOGNE RED) TANK SET FUEL 'PB127CU' (CANDY ALEUTIAN BLUE) TANK SET FUEL 'R107CU' (CANDY BOURGOGNE RED) TANK SET FUEL 'PB127CU' (CANEY ALEUTIAN BLUE) TANK SET FUEL 'R107CU'	3	4	A	· · · · · · · · · · · · · · · · · · ·	1	175A1-MB2-770ZA 1706860 1/5A1-MB2-770ZB 1706878	
TANK COMP FUEL 'R107CU' (CANDY BOURGOGNE RED) TANK SET FUEL 'PB127CU' (CANDY A'LEUTIAN BLUE) TANK SET FUEL 'R107CU' (CANDY BOURGOGNE RED) TANK SET FUEL 'PB127CU' (CANDY A'LEUTIAN BLUE) TANK GET FUEL 'R107CU' (CANDY BOURGOGNE RED)	, , , , , , , , , , , , , , , , , , ,	4	A	· · · · · · · · · · · · · · · · · · ·	1	175A1-MB2-770ZA 1706860 1/5A1-MB2-770ZB 1706878	
TANK COMP FUEL 'R107CU' (CANDY BOURGOGNE RED) TANK SET FUEL 'PB127CU' (CANDY ALEUTIAN BLUE) TANK SET FUEL 'R107CU' (CANDY BOURGOGNE RED) TANK SET FUEL 'PB127CU' (CANEY ALEUTIAN BLUE) TANK SET FUEL 'R107CU'	3	4	A		1	175A1-MB2-770ZA 1706860 1/5A1-MB2-770ZB 1706878 175A1-MB2-880ZA 1706886	


50F	5 0 F	E				1		TS
		Ā		Q T			TITLE	GRI
83	8	C O		R R			AIR CLEANER ALTERNATOR BATTERY	1-E9 1-88 1-E6
3	4	DE	SERIAL NUMBER FROM TO	E Q	PART NUMBER	HONDA CODE	BRAKE CALIPER FR BRAKE CALIPER RR BRAKE MASTER CYL FR	1-D1 1-E2 1-D4
3	-			1	17615-MAD-170	1086685	BRAKE MASTER CYL RR CABLES	1-E1 1-D3
	4			1	17613-MA5-771	1275569		1-85
1				1	17613-425-730	0523953	CANISTER	1-F1 1-C8
1				1		142)699	CARBURETOR COMPONENTS	1-C9
				1'	17620-MB2-013	1557438	CLUTCH MASTER CYLINDER	1-86 1-05 1-03
1	1	A		1	17620-MB2-013	1557438	COWL	1-F1
				1	1	2892214	CRANKCASE COVER L	1-E5 1-B9
		1 1		1			CRANKSHAFT	1-86)-C2
3	1			1	i			1-C1 1-B1
				ļ '	57000 112 000	1094710	CYLINDER HEAD FR	1-81 1-83
1	1 1			1	37800-MB2-018	2726180	EMBLEMS	1-G2
				1	1	0321752	FENDER RR	1-D8 1-F3
					1		FRONT SHOCK ABSORBER	1-F8 1-D9
3	4							1-E7 1-E4
				'	01703 423 000	0/13229	GASKET KIT B	1-011
-		AC		1	87135-MB2-880	1766831	GEARSHIFT DRUM	1-C6
3	4			1	87517-MEC-770ZC	1406503	HEADLIGHT	'-D6 !-D1
2	4				07560 184 70070		IGNITION COIL	1-D8 1-F6
				1				1-D1 1-G2
						1423200	MUFFLER EXHAUST	1-E10 1-B11
1 1	()			1	90102-MB2-505	3535648	OIL PAN	1-B11
							PEDAL BRAKE	1-811 1-E11
							PISTON	1-E11 1-C2
-	1 1						PULSE GENERATOR PURGE CONTROL VALVE	1-87 1-F12
				•		111017	RADIATOR	1-F7 1-E5
1 1				4		0612689	SHOCK ABSORBER RR	1-F2
1 1						0637090	STAND	1-E6 1-E12
1 1							STARTING CLUTCH	1-811 1-87
3	4						STEERING STEM	!-D8 `-E!1
				-	50001 00010 50	2103935	STRIPES	1-62 1-F1
1 1				1	96000-06020-02	1113695	SWITCHS	1-D3
3	4			1	96001-06020-02	2867182	TENSIONER	1-F5 1-85
							TOOLS	1-C7 1-F10
							TRANSMISSION	1-D6 1-C5
								1-F4 1-B4
							WATER PIPE	1-07
							WHEE: FR	1-89 1-01Z
							WHEEL RR WIRE HARNESS	1 E3 1 F6
						51	GRID NO.	
_	3 3 3 3 3 3 3 3 3 3 3 3 3 3 3 3 3 3 3	$\begin{array}{cccccccccccccccccccccccccccccccccccc$	3 - 3 - 3 - 3 - 3 - 3 - 3 - 3 - 3 - - 4 3 4 <tr td=""> <td>$\begin{array}{cccccccccccccccccccccccccccccccccccc$</td><td>$\begin{array}{cccccccccccccccccccccccccccccccccccc$</td><td>2 4 100 2 PART NUMBER 3 - 1 17£15-mab-/70 3 - 1 17613-MA5-771 3 - 1 17613-MA5-771 3 - 1 17613-MA5-771 3 - 1 17620-MB2-000 3 - 1 17620-MB2-013 3 - 1 17620-MB2-023 4 A 1 17620-MB2-023 4 A 1 17620-MB2-023 4 AC 1 17620-MB2-023 4 AC 1 17620-MB2-028 3 4 1 17620-MB2-018 3 4 1 37800-MB2-018 3 4 1 61104-357-000 3 4 1 87503-425-000 3 4 1</td><td>3 - - - 10 C PART NUMBER CODE 3 - - 1 17613-MA5-771 1086685 3 - - 1 17613-MA5-771 1275569 3 - - 1 17613-MA5-771 1275569 3 - - 1 17620-MB2-000 142599 3 - - 1 17620-MB2-013 1557438 - - 1 17620-MB2-023 2892214 - 4 A - 1 17620-MB2-023 2892214 - 4 AC - 1 17620-MB2-0881 1696343 3 4 - - 1 37800-MB2-008 1694710 3 4 - - 1 37800-MB2-018 2726180 3 4 - 1 61104-428-000 C687558 3 4 - 1 87135-MB2-880 1766831 3 4 - 1 87560-181-7602D 1223437</td><td>Image Image <thimage< th=""> <thi< td=""></thi<></thimage<></td></tr>	$\begin{array}{cccccccccccccccccccccccccccccccccccc$	$\begin{array}{cccccccccccccccccccccccccccccccccccc$	2 4 100 2 PART NUMBER 3 - 1 17£15-mab-/70 3 - 1 17613-MA5-771 3 - 1 17613-MA5-771 3 - 1 17613-MA5-771 3 - 1 17620-MB2-000 3 - 1 17620-MB2-013 3 - 1 17620-MB2-023 4 A 1 17620-MB2-023 4 A 1 17620-MB2-023 4 AC 1 17620-MB2-023 4 AC 1 17620-MB2-028 3 4 1 17620-MB2-018 3 4 1 37800-MB2-018 3 4 1 61104-357-000 3 4 1 87503-425-000 3 4 1	3 - - - 10 C PART NUMBER CODE 3 - - 1 17613-MA5-771 1086685 3 - - 1 17613-MA5-771 1275569 3 - - 1 17613-MA5-771 1275569 3 - - 1 17620-MB2-000 142599 3 - - 1 17620-MB2-013 1557438 - - 1 17620-MB2-023 2892214 - 4 A - 1 17620-MB2-023 2892214 - 4 AC - 1 17620-MB2-0881 1696343 3 4 - - 1 37800-MB2-008 1694710 3 4 - - 1 37800-MB2-018 2726180 3 4 - 1 61104-428-000 C687558 3 4 - 1 87135-MB2-880 1766831 3 4 - 1 87560-181-7602D 1223437	Image Image <thimage< th=""> <thi< td=""></thi<></thimage<>
$\begin{array}{cccccccccccccccccccccccccccccccccccc$	$\begin{array}{cccccccccccccccccccccccccccccccccccc$	2 4 100 2 PART NUMBER 3 - 1 17£15-mab-/70 3 - 1 17613-MA5-771 3 - 1 17613-MA5-771 3 - 1 17613-MA5-771 3 - 1 17620-MB2-000 3 - 1 17620-MB2-013 3 - 1 17620-MB2-023 4 A 1 17620-MB2-023 4 A 1 17620-MB2-023 4 AC 1 17620-MB2-023 4 AC 1 17620-MB2-028 3 4 1 17620-MB2-018 3 4 1 37800-MB2-018 3 4 1 61104-357-000 3 4 1 87503-425-000 3 4 1	3 - - - 10 C PART NUMBER CODE 3 - - 1 17613-MA5-771 1086685 3 - - 1 17613-MA5-771 1275569 3 - - 1 17613-MA5-771 1275569 3 - - 1 17620-MB2-000 142599 3 - - 1 17620-MB2-013 1557438 - - 1 17620-MB2-023 2892214 - 4 A - 1 17620-MB2-023 2892214 - 4 AC - 1 17620-MB2-0881 1696343 3 4 - - 1 37800-MB2-008 1694710 3 4 - - 1 37800-MB2-018 2726180 3 4 - 1 61104-428-000 C687558 3 4 - 1 87135-MB2-880 1766831 3 4 - 1 87560-181-7602D 1223437	Image Image <thimage< th=""> <thi< td=""></thi<></thimage<>				

The second second second second second second second second second second second second second second second se

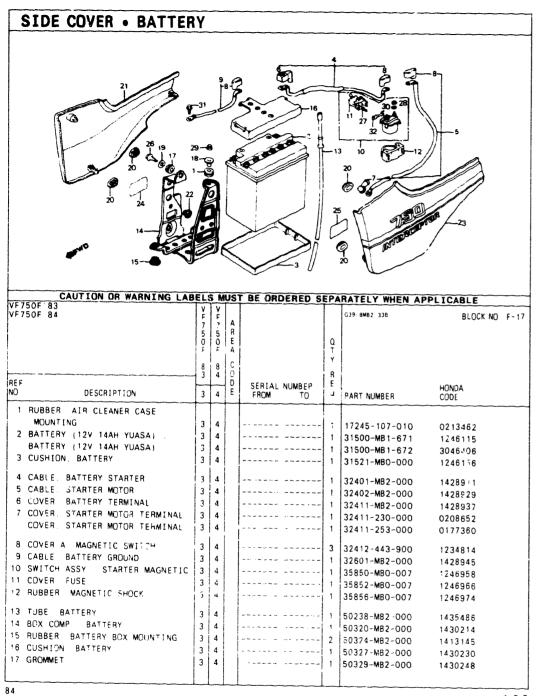
The second secon

 RC150* FRAME NO
 EM100006 T0 EM103270

 RC151* FRAME NO
 EM100002 T0 EM100437



OF 84		F F 7 7 5 5	A			BLOCK NO F-16	CONTENTS	5
		5 5 D 0 F F B 8 3 4	E A C	Q T Y R		ı	AIF CLEANER ALTERNATOR B-TTERY	GP 11 1-E9 1-88 1-E6
DESCRIPTION	-	3 4	1 2	E Q	PART NUMBER	HONDA CODE	BRAKE CALIPER RR BRAKE MASTER CYL FR	1-01 1-E2 1-D4
CK ASSY , SLAT IIP. R. RR IBBER, R. RR GRIP (A) IBBER, L RR GRIP (B) IBBER, L RR GRIP (B) IBBER, L RR GRIP (B) IINT. RR. GRIP IP. L RR OMMET, AIR CLEANER CASE G, OWNERS MANUAL CT. FLANGE, 6MM REW-WASHER, 4X8 LT. FLANGE, 6X14 LT FLANGE, 6X14 LT FLANGE, 6X25 LT. FLANGE 6X25 LT. FLANGE 8X20		3 4 3 4			77225-ME4-003 77330-MB2-000 77331-MB2-000 77332-MB2-000 77333-MB2-000 77335-MB2-000 77340-MB2-000 83551-GE2-000 83642-171-000 83642-426-000 90111-187-000 93893-04008-00 95700-06014-08 95701-06014-08 95701-06025-08 95701-06025-08 95700-08020-07	1380732 1430743 1441963 1430750 1430768 1430776 1430784 1430792 1406164 0939397 0742361 1032069 1397181 0840587 2374742 0258731 2259711 1213339	BRAKE MASTER CYL FR BRAKE MASTER CYL RR CABLES CAM CHAIN CAMISTAFT CAMISTAFT CAMISTER CARBURETOR ASSY LINKI CARBURETOR COM-CMENTS CLUTCH MASTER CYLINDER COMIC LEVERS COMI CONTAOL LEVERS COMI COMIC LEVERS COMI COMICASE COVER L CRANKCASE COVER L CRANKCASE COVER R CRANKCASE COVER R CYLINDER HEAD CR CYLINDER HEAD FR CYLINDER HEAD FR CYLINDER HEAD FR CYLINDER HEAD FR CYLINDER HEAD RR EMBLENS FENDEF RR FENDEF RR FENDEF RR FENDEF RR FENDEF RR FENDEF RR FENDEF RR FENDEF RR FENDEF RR FENDEF RR FAME BODY FROM GASKIT KIT A GEARSHIFT DRUM HANDLEBAR MIFFLER EXHAUST OIL FILTER OIL FILTER OIL FLER ENDIGH DIL PAN OIL FLER STANC STARTER MOTOR STARTER STEM STARTER MOTOR STARTING CLUTCH STARTER STEM STARTER MOTOR STARTING CLUTCH STARTER MOTOR STARTING CLUTCH STARTING CLUTCH STARTER MOTOR STARTING CLUTCH STARTER STANC STARTER MOTOR STARTER CLUTCH STARTER STANC STARTER STANC STA	
						l l		



VF750F 83 VF750F 84	V F 7 5	V F 7 5	AR				BLOCK NO. F-17	CONTEN	TS
	Ŭ F	0 F	EA		ך ז			TITLE	GRID
	8	8	C 0		Y R			AIP CLEANER ALTERNATOR BATTERY	1-E9 1-88
REF NO DESCRIPTION	3	4	DE	SERIAL NUMBER FROM TO	Ē	PART NUMBER	HONDA CODE	BRAKE CALIPER FR BRAKE CALIPER FR BRAKE MASTER CYL FR	1-E6 1-D11 1-E2 1-D4
18 COLLAR, FR FENDER	3	4				61104-357-000	0321752	BRAKE MASTER CYL RR CABLES	1-E1 1-D3
COLLAR, FR FENDER	3	4			1	61104-428-000	0687558	CAM CHAIN CAMSHAFT	1-85
COLLAR, FR FENDER	3	4			1	61105-428-000	0686782	CANISTER	1-84 1-F12
19 WASHER SEAT MOUNTING	3	4			1	77302-124-000	0398362	CARBURETOR (ASSY LINK) CARBURETOR COMPONENTS	1-C8 1-C9
20 GROMMET, AIR CLEANER CASE	3	4			4	83551-300-000	0204990	CLUTCH CLUTCH WASTER CYLINDER	1-86 1-05
21 COVER COMP , R SIDE 'PB127CU'								CONTROL LEVERS COWL COWL AR	1-D3 1-F11 1-E5
(CANDY ALEUTIAN BLUE) COVER COMP R SIDE	3	-			1	836A0-M32-670ZA	1414408	CRANKCASE COVER L CRANKCASE COVER R CRANKSHAFT CYLINDER BLOCK	1-89 1-86 1-C2 1-C1
'R107CU'	İ							CYLINDER HEAD COVER CYLINDER HEAD FR	1-B1 1-B1
(CANDY BOURGOGNE RED)	3	-			1	836A0-MB2-670ZB	1414416	CYLINDER HEAD. RR EMBLEMS FENDER FR	1-83 1-62
COVER COMP , R SIDE "PB127CU"	ł							FENDER RR FRAME BODY	1 - D8 1 - F 3 1 - F B
(CANDY ALEUTIAN BLUE)	-	4			1	83640-MB2-770Z4	1695469	FRONT SHOCK ABSORBER	1-09 1-E7
COVER COMP , R SIDE	ĺ							FUEL TANK GASKET KIT B	1-E4 1-C11
R107CU								GASKIT KIT A	1-011
(CANDY BOURGOGNE RED)	-	4			1	836A0-MB2-770ZB	1695477	GEARSHIFT DRUW HANDLEBAR	1-C6 1-D6
22 RUBBER BATTERY BOX	3	4			3	83618-323-000	0255810	HEADLIGHT HORN	* -D1 1 -D8
23 COVER COMP , L SIDE								IGNITION COLL INSTRUMENTS	F6 D
PB127CU* (CANDY ALEUTIAN BLUE)	1.							LABELS MUFFLER EXHAJST	1-G2 1-E10
COVER COMP. L SIDE	3	-				837AC-MB2-670ZA	1414481	GIL FILTER DIL PAN	1-811 1-811
R107CU		1						OIL PUMP PEDAL BRAKE	1-811 1-611
(CANDY BOURGOGNE RED)	3	_			1	837A0-MB2-670ZB	1414499	PEDAL GEARSHIFT	1-E11
						00140 #82 07020	1414435	PISTON PULSE GENERATOR	1-C2 1-B7
COVER COMP., L. SIDE								PURGE CONTROL VALVE RADIATOR	1-F12 1-F7
'PB127CU' (CANDY ALE!'TIAN BLUE)								SEAT SHOCK ABSORBER RR	1-E5 1-F2
COVER COMP , L SIDE	-	4			1	837A0-MB2-770ZA	1655485	SIDE COVER	1-E6
R107CU								STAND STARTER MOTOR	'-E12 '-B11
(CANDY BOURGOGNE RED)	-	4			1	837A0-MB2-770ZB	1695493	STARTING CLUTCH STEERING STEM	1-87 1-D8
						837AU-M82-77028	1022+23	STEP STRIPES	1-E11 1-G2
4 LABEL BATTERY CAUTION	3	4			•	87506-MB2-670	1430974	SWINGARM	1-F1
25 LABEL, RADIATOR CAUTION	3	4			1	87508-415-670	0670471	SWITCHS TAILLIGHT	1 D3 15
26 BOLT, SPECIAL, 5X20	3	4	1		1	90008-MB2-000	1442003	TENSIONER	1-65
7 SCREW, PAN, 4X6	3	4	1		2	93500-04006-1H	0753962	THERMOSTAT TOOLS	1-C" 1-F10
B NUT. HEX . 6MM	3	4			2	94002-06080	0338632	TOP BRIDGE TRANSMISSION	1-D6 1-C5
NUT HEX 6MM	3	4			2	94002-06080-05	0712505	TURN SIGNAL VALVE	1-F4 1-B4
NUT HEX 6MM	3	4			2	94002-06080-00	0860916	WATER PIPE WATER PUMP	1-C7 1-B9
NUT. HEX . 6MM	3	4			2	94002-06080-05	1172220	WHEEL FR	-D12
29 NUT CAP, 6MM	3	4				94021-06000-05	0203620	WHEEL RP WIRE HARNESS	1-E3 1 F6
NUT CAP 6MM	3	4			1	94021-06020	0057893		
NUT CAF. 6MM	3	4			1	94021-06020-05	0169516		
NUT CAP, 6MM	3	4			1	94022-06020	0203109		
	1				1	S. SEL GOULU	0200103	1	

 RC150' FRAME NO
 DM000017 TO DM008120

 RC150' FRAME NO
 EM100006 TO EM103270

 RC151' FRAME NO
 EM100002 TO EM100437

GRID NO.

85

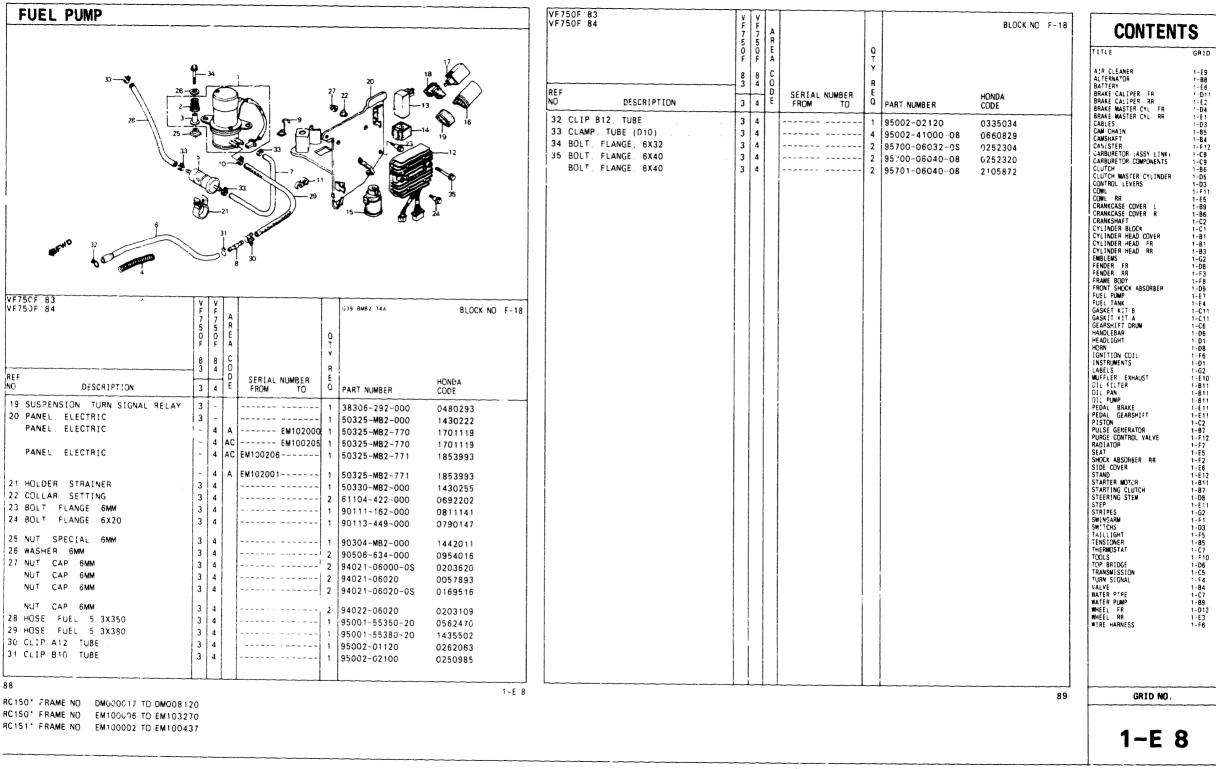
1-E 6

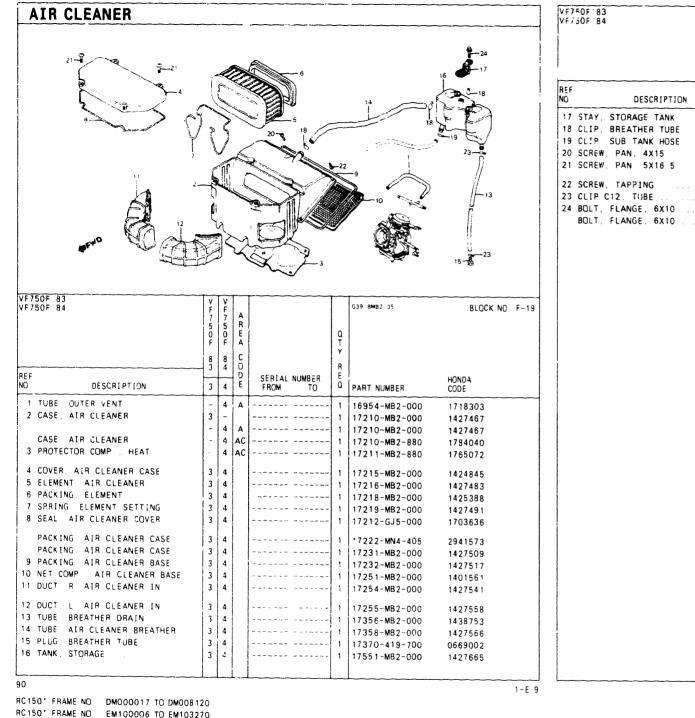
1-E 6

SIDE COVER • BATT	ERY		FUEL PUMP					CONTENTS
		B B S S S S S S S S S S S S S S S S S S					18 13 14 19 15 15 16 19 16 19 16 19 16 19 16 19 16 19 16 19 16 19 16 19 16 19 16	TITLE AIR CLEANER ALTERNATOR BATTERY BRAKE CALIPER FR BRAKE MASTER CYL FR BRAKE MASTER CYL FR CARLES CAN CHAIN CARSHAT CANSTER CYL FR CARBURETOR (ASSY LINK) CARBURETOR (ASSY LINK) CARBURETOR (ASTER CYLINDER CONTROL LEVERS COMI CONTROL LEVERS COMI CONTROL LEVERS COMI CONTROL LEVERS COMI CONTROL LEVERS COMI CONTROL LEVERS COMI CONTROL LEVERS COMI CONTROL LEVERS COMI CONTROL LEVERS COMI CYLINDER BLOCK CYLINDER BLOCK CYLINDER HEAD CR ENDER FR FENDER FR FENDER FR
CAUTION OR WARNING 750F 83 750F 84 F DESCRIPTION	V V V G39 BMB27 J36 V V V V G39 BMB27 J36 V V V V G39 BMB27 J36 V V V V G39 BMB27 J36 V V V Q Q Q Q Q V V V Q Q Q Q Q Q Q Q Q Q PART NUMBER Q Q PART NUMBER Q Q PART NUMBER Q Q PART NUMBER Q Q Q Q Q	HONDA CODE	VF750F-83 VF750F-84 REF NO DESCRIPTION	V V F F A 5 5 5 E E F F C 3 4 0 3 4 E	Q T Y SERIAL NUMBER FRUM TO Q	639 8M87 34A	BLOCK NO F-18	FRONT SHOCK ABSORBER 1 FUEL TANK 1 GASKIT KIT E 1 GASKIT KIT E 1 GASKIT KIT A 1 HANDLEBAR 1 HANDLEBAR 1 HCRN 1 HORN 1 IGNITION COI. 1 INSTRUMENTS 1 IABELS 1 NUMPENTS 1 ILABELS 1 DILFLER 1 DILFLER 1 OIL PAMP
9 WASHER SPRING 6MM BOLT FLANGE 6X20 BOLT FLANGE 6X20 2 FUSE F (30A)	3 4 2 94111-06800 3 4 1 95700-06020 3 4 1 95701-06020 3 4 1 98200-53000	0 0258210 0-08 0340331 0-08 2374759	1 PUMP ASSY. FUEL PUMP ASSY. FUEL 2 RUBBER, FUEL PUMP MOUNTING 3 COLLAR, FUEL PUMP DISTANCE 1 SPRING, FUEL TUBE COVER 5 STRAINER COMP. FUEL 6 TUBE, FUEL, 7.JX235. 7 TUBE, FUEL, 7.JX235. 7 TUBE, FUEL 8 JOINT, FUEL TUBE 9 HOOK FUEL HOSE 10 CLIP, FUEL HOSE 10 CLIP, FUEL HOSE 11 CLAMP, BREATHER TUBE 12 RECTIFIER ASSY. REGULATE 13 RELAY, FUEL CUT 14 SUSPENSION, FUEL CUT HELAY 15 RELAY COMP. MAIN 16 RELAY COMP. TURN SIGNAL 17 RELAY COMP. TURN SIGNAL (TATEISHI) 18 18 SUSPENSION, TURN SIGNAL RELAY	3 - 3 4 3 - 3 - 3 - 3 - 3 - 4 4	FRUM TC U 1 1 2 2 1 1 1 1 1 1 1 1 1 1 1 1 1 1 1 1 1 1 1 1 1 1 1 1 1 1 1 1 1 1 1 1 1 1	16700-MB1-015 16700-MB1-025 16711-605-300 16712-MB1-000 16715-MB1-700 16956-MB2-000 16958-MB2-000 16959-MB1-000 16969-MB1-000 17359-MB0-008 31600-MB1-701	CODE 1488766 1730829 0539411 1244250 1293158 0404327 1424811 1424837 1244375 1435494 1244383 1244797 1246164 1291426 1246990 1208800 1247337 1591429 1514900	CHANKCASE COVER L CHANKCASE COVER R CHANKSHAFT CYLINDER BLICK CYLINDER BLICK CYLINDER BLICK CYLINDER HEAD FR CYLINDER HEAD FR CYLINDER HEAD FR CYLINDER HEAD FR FROME FR FROME BOOY FROME FR FRAME BOOY FROM SAUCH ABORBER FROM SOULT AND FROM SAUCH ABORBER FROM SOULT AND GARSHIFT ORUM THEAD IGHT HEAD IGHT HEAD IGHT HEAD IGHT HEAD IGHT HEAD IGHT DIL FLARK OUL FLARK OUL FLARK DIL FLARK DIL FLARK DIL FLARK DIL FLARK DIL FLARK DIL FLARK DIL FLARK DIL FLARK DIL FLARK DIL FLARK DIL FLARK DIL FLARK DIL FLARK DIL FLARK SEAT STAND STARTER MOTOR STARTER MOTOR STARTER SIGN TANLIGHT TANSIGNER
50" FRAME NO DM000017 TO DM0		1-E 7						GRID NO.

RC150' FRAME NO EM100006 TO EM103270 RC151' FRAME NO EM100002 TO EM100437

1-E 7

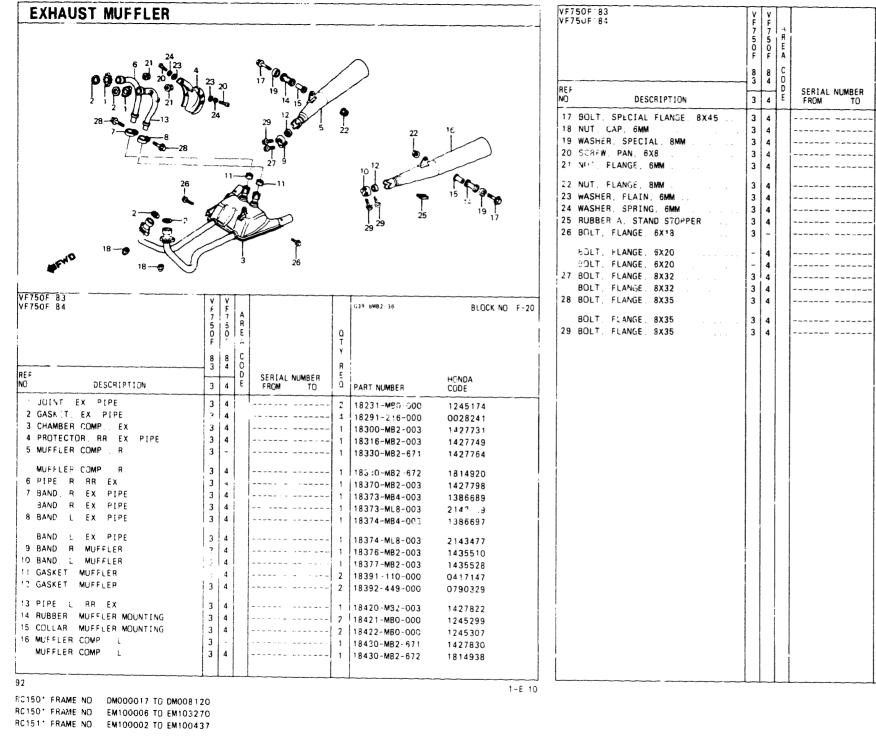




	F750F	F 7 5 0 5	A R E A		q		BLOCK NO F-19	
	8	F 8 4		SERIAL NUMBER	T Y R E		HONDA	AIR CLEANER 1-E ALTERNATOR 1-B BATTERY 1-E BRAKE CALIPER FR 1-C
DESCRIPTION	3	4	E	FROM TO	ā	PART NUMBER	CODE	BRAKE CALIPER RR 1-E BRAKE WASTER CYL F 1-D BRAKE WASTER CYL RR 1-E
AY. STORAGE TANK IP. BREATHER TUBE IP. SUB TANK HOSE REW. PAN. 4X15 REW. PAN. 5X16 5 REW. TAPPING IP. C12. TUBE LT. FLANGE. 6X10 LT. FLANGE. 6X10	3 3 3 3 3 3 3 3 3 3 3 3 3 3				1 3 1 5 4 2 2 1 1	17552-M82-000 17554-M80-000 17724-102-700 90141-M80-000 93901-35200 95002-80000 95700-06010-08 95701-06010-08	1427573 1260264 0290213 1251024 125104(1413/13 0073700 0744952 2204709	CABLES 1-D CAM CHAIN 1-E CAMSHAFT 1-F CANSHAFT 1-F CANSHAFT 1-F CANSTER 1-F CANSTER 1-F CANSTER 1-C CANSURTOR ASSYLINK; 1-C CANSURTOR COMPONENTS 1-C CUUTCH MASTER CYLINDER 1-D CONL 1-F CONL 1-C CYLINDER HEAD FR 1-F CYLINDER HEAD FR 1-F CAASKET KI' 1-C GASKET KI' 1-C
]_						

 RC150*
 FRAME ND
 EM100006
 TO EM103270

 RC151*
 FRAME ND
 EM100002
 TO EM103437



		17	R]			ONTEN	3
	5 0 F	5 0 F	EA					TITLE		GRID
	8	8	C		R			AIR CLEAN ALTERNAT		1-E9 1-88
	Ľ	4	D	SERIAL NUMBER	Ê		HONDA	BATTERY BRAKE CA	IPER FR	1-E6 1-D11
	3	4	E	FROM TO	Q	PART NUMBER	CODE	BRAKE CA	IPER AR	1-E2
	1-	+-			+	·		PRAKE MAS	ITER CYL FR	1-D4 1-E1
5	3	4			2	90158-MB1-00C	1260777	CABLES CAM CHAI	i	1-D3 1-85
	3	4			4	90304-438-000	0765693	CAMSHAFT		1-B4
	3	4			2	90557-MB0-000	1251388	CANISTER CARBURET	R (ASSY LINK)	1-F12 1-C8
	3	4			4	93500-06008-4J 94050-06000	1391010	CARBURETO	R COMPONENTS	1-C9 1-B6
	1	7			4	94050-06000	0471623	CLUTCH N	STER CYLINDER	1-05
	3	4			2	94050-08000	0481143	CONTROL I	C+CF3	1-D3 1-F11
	3	4			4	94101-06800	0345900	COWL RR CRANKCASI	COVER	1-E5 1-89
	3	4			4	54111-06000	0058974	CRANKCAS	COVER R	1-86
÷ .	3	4			1	95011-61000	0255638	CRANKSHAI CYLINDER	BLOCK	1-C2 1-C1
• •	3	-			2	95700-06018-08	0252270	CYLINDER CYLINDER	HEAD COVER	1-81
				_	1		1010707	CYLINDER		1-B1 1-B3
1.1.1	1	4			1 -	90003-MB2-000	1846799	EMBLENS FENDER	R	1-G2 1-D8
	1	4			14	9C003-MC7-000	1210566	FENDER F	R	1-F3
	3	4			1	95700-08032-07	1224062	FRAME BOD	CK ABSORBER	1-F8 1-D9
	3	4			1	95701-08032-07	2759371	FUEL PUMF FUEL TANK		1-E7 1-E4
	3	4			2	95700-08035-00	0496489	GASKET KI	T 8	1-011
	3	4			2	95701-98035-00	2724029	GASKIT KI GEARSHIFT		1-C11 1-C6
	3	4			1	95700-08035-07	0709899	HANDLEBAR		1 -D6
					1			HEADLIGHT HORN		1-D1 1-D8
								IGNITION		1-F6 1-D1
								LABELS		1-G2
								MUFFLER DIL FILTE		1-E10 1-B11
					1			OIL PAN OIL PUMP		1-811
								PEDAL BR		1-811 1-511
								PEDAL GE PISTON	ARSHIFT	1-E11 1-C2
								PULSE GEN	ERATOR	1-87
								PURGE CON RADIATOR	TROL VALVE	1~F12 1-F7
								SEAT		1-E5
								SHOCK ABS		1-F2 1-E6
								STAND		1.512
								STARTER N	CLUTCH	1-811 1-87
								STEERING	STEW	1 - DB
		İ						STEP		1-E11 1-G2
								SWINGARM		1-F1
								SWITCHS TAILLIGHT		1-D3 1-F5
								TENSIONER		1-85
								THERMOSTA	T	1-C7 1-F10
					1			TOP BRIDG	£	1-D6
								TRANSMISS TURN SIGN	TON Ai	1-C5 1-F4
								VALVE		1-84
								WATER PIP	t P	1 C7 1 89
								WHEEL FR		1 - P 1
								WHEEL RP WIRE HARN		1-E3 1-55
								93	GRID NO.	

1-E 10

BRAKE PEDAL • GEAF	RSHIFT PEDAL		STEP			
eero					10 14 18 19 10 13 14 18 19 13 14 18 19 10 13 14 18 19 10 13 10 14 18 19 17 10 10 10 10 10 10 10 10 10 10	TITLE
VF750F 83 VF750F 84 REF NO DESCRIPTION	V V V G39-BM62 G39-BM62	HONDA	VF750F 83 VF750F 84 REF	V V V F F F 5 5 R 0 0 E F F A 8 8 C - 3 4 0 D SERIAL NUMBER	Q T Y R HONDA	FRAME BODY FB FRAME BODY FB FROMT SHOCK ABSORBER 1-D9 FUEL TANK 1-E7 -UEL TANK 1-E4 GASKIT KIT B 1-C11 GASKIT KIT A 1-D1 HADDLEBAR 1-D6 HCONICIGHT 1-D1 HORN 1-D8 IGNITION COIL 1-61 INSTRUMENTS 1-D1 LABELS 1-G2 MUFFLER 1-E10 LITER 1-B1
1 PEDAL ASSY GEARSHIFT 2 RUBBER. SHIFT PEDAL 3 ARM COMP. GEARSHIFT 4 PEDAL COMP. GEARSHIFT 5 COVER. DUST	3 4 i 24700-M 3 4 i 24705-K 3 4 i 24705-K 3 4 i 2470-M 3 4	B2-000 1428507 E8-000 1435536 B2-000 1428523 B2-000 1428531	NO DESCRIPTION 1 HOLDER, R. STEP 2 SPRING, STEP RETURN 3 COLLAR, 6.5X11X3 4 HOLDER, L. STEP 5 STEP RETURN	3 4 E FROM TO 3 4 3 4 3 4 3 4 3 4 3 4	G PART NUMBER CODE 1 50610-MB2-000 1430313 2 50617-MB2-000 1401645 4 50618-KE8-000 1435544 1 50620-MB2-000 1430321	OI PAN 1-EII OI PAN 1-BII OI PMP 1-BII PEDAL BRAKE 1-EII PEDAL GEARSHIFT 1-EII PISTON 1-C2 PUISE GENERATOR 1-BI PURGE CONTOL VALVE 1-F17 RADIATOR 1-F7 SEAT 1-E5 1-E5 1-E5
6 SWITCH ASSY RR STOP 7 SPRING STOP SWITCH 8 PEDAL COMP RR BRAKE PEDAL COMP RR BRAKE 9 ARM RR BRAKE MIDDLE	3 4 1 35350-M 3 4 1 35357-M 3 4 1 46500-M 3 4 1 46500-M 3 4 1 46500-M 3 4	B2-000 1434786 B2-000 1401603 B2-000 1430123 B2-010 1853977	5 STEP ASSY., R. MAIN	3 - DM003611 - 4 3 - DM003611 3 - DM003611 3 - - 3 - -		SHOCK APSORBER RR 1-F2 SIDE COVER 1-E6 STAND 1-E12 STARTER MOTOR 1-B11 STARTER MOTOR 1-B11 STARTER MOTOR 1-B17 STARTER MOTOR 1-B17 STARTER MOTOR 1-B17 STERING STEM 1-D28 STEP 1-E11 STRIPES 1-G2 SWINGARM 1-F1 SWITCKS 1-D3 TAILLIGHT 1-F5 THENSIONER 1-B5 THERMOSTAT 1-C7 TOOLS 1-F10 TOP BRIDGE 1-D5 TRANSWISSION 1-C5 TURN SIGNAL 1-F4 VALVE 1-B4
10 SPRING. BRAKE PEDAL 11 BOLT TIE ROD 12 BOLT SOCKET 8MM 13 NUT GOVERNOR ARM FIXING 14 NUT HEX 6MM	3 - 1 46514-M 3 4 1 90065-M 3 4 1 90116-1 3 4 1 90201-7 3 4 1 94002-0	B2-000 1430156 B2-000 1431139 25-782 0857128 00-000 0401398	6 BRACKET, R STEP BRACKET, R STEP 7 RUBBER, STEP RUBBER, STEP 8 BAR COMP, R STEP	3 4 3 4 3 - DM003611 DM003610 DM003610	1 50631-MB2-000 1430347 1 50631-MB2-010 1854041 4 50632-MB2-000 1430354 4 50632-MB2-000 1430354 4 50632-MB2-305 1672245 2 50635-MB2-C00 1430362	WATER PIPE 1-C7
15 BULT FLANGE 6X20 BOLT FLANGE 6X20	3 4 3 4 1 95700-0 95701-0	6020-00 0488684 6020-00 2105815	9 PLATE B. STEP PLATE B. STEP 10 PIN. STEP BAR JOINT 11 STEP ASSY., L. MAIN	3 - DM003611 4 DM003610 3 DM003610 3 4	4 50636-MB2-000 1430370 5 50636-MB2-000 1430370 4 50636-MB2-000 1430370 4 50639-MB2-000 1430388 5 50640-MB2-000 1430396	WATER РОШР 1-89 WHEEL FR 1-D12 WHEEL RR 1-E3 WIRE MARNESS 1-F6
94 RC150* FRAME NO DM000017 TO DM00 RC150* FRAME NO EM100006 TO EM10	8120	1-E 11				95 GRID NO.

RC150' FRAME NO EM100006 TO EM103270

RC151* FRAME NO EM100002 TO EM100437

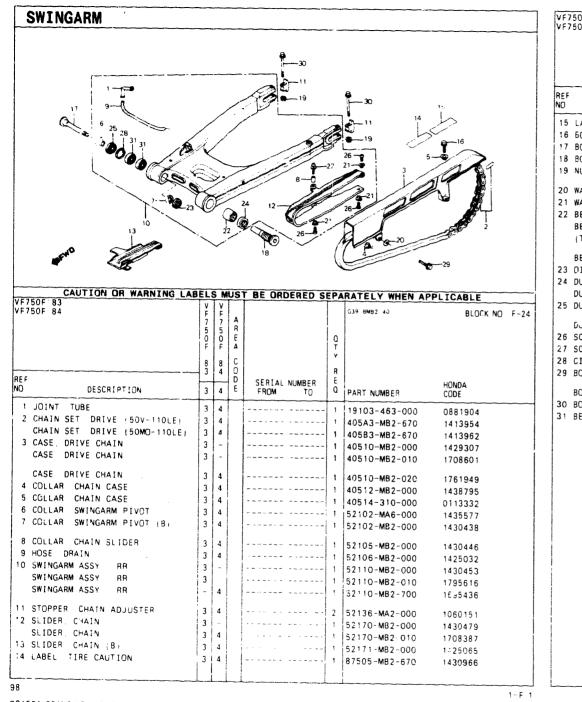
1-E 11

.

STEP	~			STAND	CONTENTS
					TITLE GRID AIR CLEANER 1-E9 ALTERNATOR 1-B8 BATTERY 1-6 BRAKE CALIPER FR 1-D1 BRAKE CALIPER FR 1-D1 BRAKE CALIPER RR 1-23 BRAKE MASTER CYL FR BRAKE MASTER CYL FR CAN GARAT 1-B4 CANISTER 1-F12 CANISTER CANISTER CANISTER 1-F12 CANBURETOR (ASSY LINK) 1-C8 CANBURETOR (ASSY LINK) 1-C8 CONTCH 1-B4 CONTCH 1-B4 CONTCH 1-B4 CANSTER 1-F11 COULCH 1-B6 CUTCH 1-B6 CUTCH 1-B1 COUL 1-C2 CONL R 1-B2 CANISKAFT 1-28 CANINGER HEAD 1-22 CYLINDER BLOCK 1-C1 CYLINDER HEAD, FR 1-B1 CYLINDER HEAD, FR 1-B3 <td< th=""></td<>
VF750F 83 VF750F 84	V V F F A 5 5 R 0 0 E F F A 8 8 C 3 4 0	G19 8MB2 38 Q T Y R	BLOCK NO. F-22	VF75CF'83 VF750F'84	FRAME BODY 1-F8 FROMT SHOCK ABSORBER 1-D9 FUEL TANK 1-E4 GASKET KIT B 1-C11 GASKET KIT A 1-C11 GASKET KIT DRAM 1-D6 HADDLISBAR 1-D16 HADDLISBAR 1-D6 HADDLISBAR 1-D6 HGNIN 1-D6 HGRIN 1-B8 IGNITION COIL 1-F6 INSTRUMENTS 1-D1 LABELS 1-62 MOFFLER EXHAUST
REF NO DESCRIPTION	3 4 E FROM	MBER D PART NUMBER	HONDA CODE	REF D SERIAL NUMBER E HONDA NO DESCRIPTION 3 4 E FROM TO Q PART NUMBER CODE	OIL FILTER 1-811 OIL PAN 1-811
11 STEP ASSY L MAIN STEP ASSY L MAIN 2 BRACKET L STEP BRACKET L STEP 13 BAR COMP L STEP	3 4 3 4 3 4	1 50640-MB2-010	1430396 1854058 1854058 1672286 1430404 1854066 1430412	1 STAND COMP., MAIN 3 4 1 50500-MB2-000 1430289 2 SPRING MAIN STAND 3 4 1 50522-M32-000 1430297 3 PIPE, MAIN STAND PIVOT 3 4 1 50526-MB2-000 1430297 4 BAR ASSY, SIDE STAND 3 - 1 50526-MB2-000 1413152 5 BAR ASSY, SIDE STAND 3 - 1 50540-MB2-020 1401637 5 SPRING, SIDE STAND 3 4 1 50540-MB2-020 1708361 5 SPRING, SIDE STAND 3 4 1 50541-MB0-000 1248822 6 RUPBER, STAND 3 4 1 50548-356-700 0382648	OIL PUMP 1-B11 PEDAL BRAYE 1-E11 PEDAL BRAYE 1-E11 PEDAL GRASHIFT 1-E11 PISTON 1-C2 PUISE GEWERATOR 1-B7 PURGE CONTROL VALVE 1-F12 RADIATOR 1-F5 SMOCK ABSORBER, RR 1-F2 SIDE COVER 1-E6 STAND 1-E11 STARTING CUTCH 1-B11 STARTING CUTCH 1-B11
14 WASHER, PILLION STEP 15 BOLT, SOCKET 10X20	3 4	2 50712-MB2-000 3 90109-MB2-000	1401652 1401686	7 COLLAR, STAND RUBBER MOUNTING 3 4 1 50549-356-700 0382655 8 BRACKET, SIDE STAND RUBBER 3 4 1 50574-MB0-000 1248830	STEERING STEM 1-DB STEP 1-E11 STRIPES 1-G2
16 BOLT SOCKET 10X30 17 BULT. HEX 6X12 BOLT. HEX 6X12 BOLT HEX 6X12 BOLT HEX 6X12 BOLT HEX. 6X12 18 WASHER PLAIN 8MM 19 PIN SPLIT 1 6X15 PIN SPLIT 1 6X25 20 BOLT FLANGE, 10X32	3 4	4 94201-16150 4 94201-16250	1435551 00554197 0156448 0199588 2738821 0199596 0058313 0058339 0496703	9 BOLT, SIDE STAND PIVOT 3 4 1 90108-MB0-000 1250943 10 NUT, HEX., 10MM 3 4 1 94002-10070-0S 0939827 11 NUT, FLANGE, 6MM 3 - 2 94050-06000 0471623 NUT, FLANGE, 6MM - 4 2 94050-06080 0612689 12 PIN, SPLIT, 2.5X25 3 4 1 94201-25250 0145581 PIN, SPLIT, 2.5X30 3 4 1 94201-25300 0156091	STARTIRE MOTOR 1-BII STARTING CUTCH 1-BZ STEEPING STEM 1-DB STEP 1-EII STEP 1-FI SWITCHS 1-D3 TAILLIGHT 1-FS TENSIONER 1-FI TOLS 1-FI TRANSMISSION 1-C5 TURN SIGNAL 1-F4 VALVE 1-B4 WATER PIPE 1-C7 WATER PIPE 1-C7 WATER PIPE 1-C7 WATER PIPE 1-C8 WHELL, FR 1-B3 WHER, HARNESS 1-F6
96					

RC150 FRAME NU EM100005 10 EM103270 RC151* FRAME NO. EM100002 TO FM100437

1-E 12

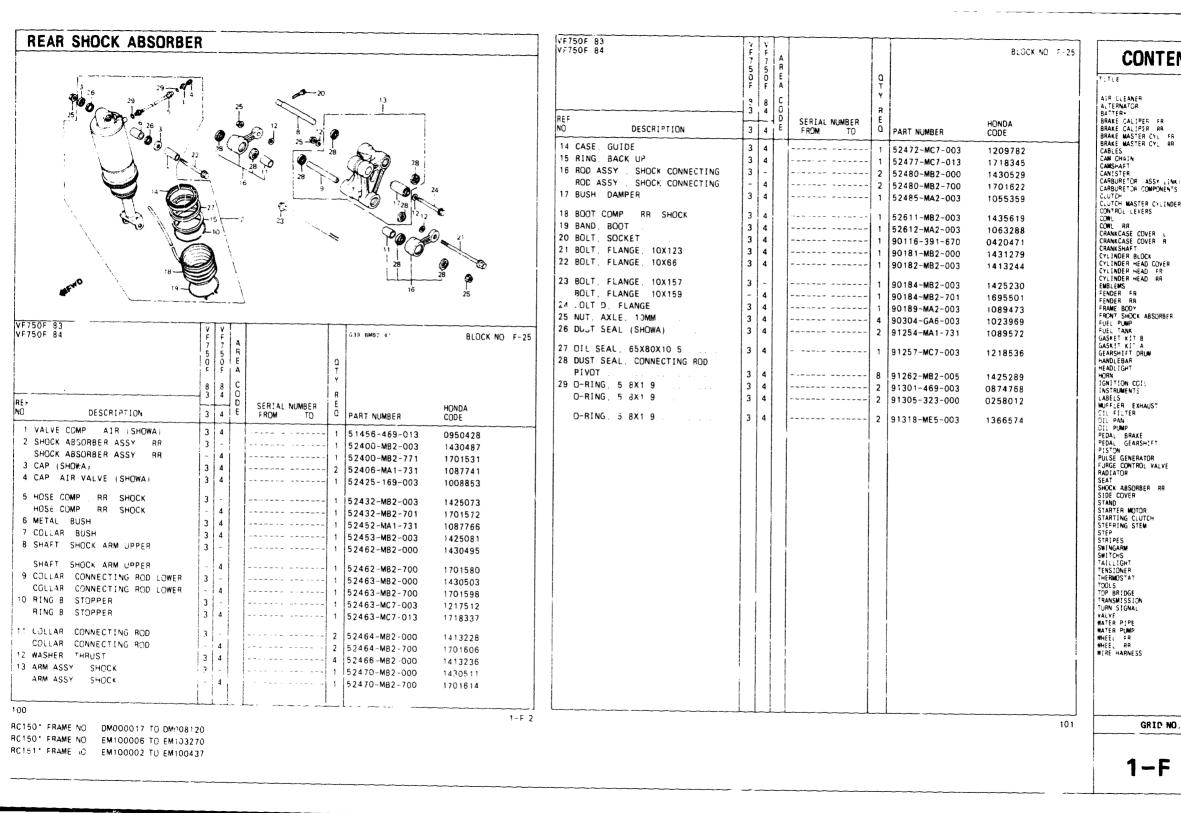


50F 83 50F 84	V F 7 5	F 7	A				BLOCK NO F-24	CONTENTS	3
	5 0 F	0	E		C T		i	TITLE G	GRID
	8	8	c	:	×		I	ALTERNATOR 1	1-E9 1-B3
	- 3		- p	SERIAL NUMBER	RE		HONDA	BATTERY BRAKE CALIPER FR	1-E6 1-D11
DESCRIPTION	3	+	+	FROM TO	0	PART NUMBER	CODE	BRAKE CALIPER RR 1 BRAKE MASTEP CYL FR 1	: E2 1 - D4
LABEL, DRIVE CHAIN CAUTION	3		1		- 1	8/507-MB2-670	1430982	CABLES	1-E1
BOLT, FLANGE, 6MM, . BOLT, B. SWINGARM PIVOT	3	1			- 1	90111-187-000	1032069	CAMSHAFT 1.	1-85 1-84
BOLT R SWINGARM PIVOT	3				- 1	90121-MB2-000	1431212	CANISTER 1.	1-F12 1-CB
BOLT. L SWINGARM PIVOT	3				- 1	90122-MB2-000	1431220	CARBURETOR COMPONENTS 1-	1-09
NUT FLANGE, 8MM	3				- 2	90309-428-731	1001197	CLUTCH STER CYLINDER 1-	1 - 86 1 - 05
WASHER 6MM	3				- 1	90485~MB2-000	1438811	COWL 1-	1-D3 1-F11
WASHER, FR FENDER MOUNT	3				- 3	90556-044-000	0132621	CRANKCASE COVER L 1-	1-E5 1-B9
BEARING, SWINGARM PIVOT (TOYO)	3	~			- 1	91071-MA0-003	1028588	CRANKCASE COVER R 1-	1-86
BEARING SWINGARM PIVOT		'						CYLINDER BLOCK 1-	1-C2 1-C1
(TOMUSON)	3	-			- 1	91071-MA0-004	1028596	CYLINDER HEAD COVER 1- CYLINDER HEAD FR 1-	1-81 1-81
BEARING. SWINGARM PIVGT	-	4			- 1	91071-MB2-701	1695519	CYLINDER HEAD RR 1- EMBLEMS 1-	1-83 1-62
DIL-SEAL. 24X34X5 5	3	4			- 1	91203-148-003	0640839	FENDER FR 1-	'-D8
DUST SEAL, 22X35X7	3	4			- 1	91213-MB2-003	1431386	FRAME BODY 1-	1-F3 1-F8
DUST SEAL 22X35X7	3	4			- 1	91213-MB2-006	1431394	FRONT SHOCK ABSORBER 1- FUEL PUMP 1-	1-D9 1-E7
DUST SEAL 24X40X5 5 (ARAI)	3	4			- 1	91214-MA6-003	1435585	FUEL TANK 1-	1-E4
DJST SEAL 24X40X5 5 (NOK)	3	4						GASKIT KIT A 1-	1-011 1-011
SCREW, PAN. 5X12 .	3	4			1	91214-MA6-006	1435593	GEARSHIFT DRUM 1-	1-C6 1-D6
SCREW-WASHER, 5X25	3	1 1			3	93500-05012-0H	0561795	HEADLIGHT 1-	1-D1
CIRCLIP, INTERNAL, 40MM	3	4				93894-05025-17	1425305	IGNITION COIL 1-	1-D8 1-F6
BOLT FLANGE 6X18	3	4				94520-40000	0567016	INSTRUMENTS 1-	1-D1 1-G2
	131	(4)			1	95700-06018-07	1376144	MULFLER EXHAUST :-	1-E10
BOLT FLANGE, 6X18	3	4		'	1	95701-06018-07	2410918	OIL FILTER 1- OIL PAN 1-	1-811 1-811
BOLT, FLANGE 8X65	3	4	l		2	95900-08065-00	1425362	CIL PUMP 1-	1-811
BEARING RADIAL BALL 6203	3	4		'	2	96100-62030-10	1435601	PEDAL GEARSHIFT 1-	1-E11 1-E11
	1	1		'	1 '			PISTON 1-	1-C2 1-B7
	[]	1 1		,	1 1	1	1	PURGE_CONTROL_VALVE 1~	1-F12
	11	1	1	1	1 '	1	1	SEAT 1-	1-F7 1-E5
	1	1	1	'	1 1			SHOCK ABSORBER RR 1-	1-F2
	1	1	1	1	1 1			STAND 1-	1-E6 1-E12
		1	1	'	1 1		i	STARTER MOTCH 1-	1-811 1-87
	[]	1 1	1	1	1 1	Í.	i	STEERING STEM 1-	1-D8
	1 1	1	1	,	1 '	1			1-E11 1-G2
		1 1	1	1	1 1	1		SWINGARM 1-	1-F1
	1 1	1 1	1	1	1 :	i		TAILLIGHT 1-	1-03 1-F5
	[]	1 1	1	1	1 1			TENSIONER 1-	1-85 1-C7
	1 1	1 1	1	1	1 1	1		700LS 1-	1-F10
	1 1	1 1	1 '	1	1 1	1		TUB BDIDGE	- D6 1-C3
	1 1	1 1	1 '	1	1 1	1		TURN SIGNA. 1-	1 - F4
	į 1	1 1	1	1	1 1	1		VALVE 1-	1-84 1-C7
	1 1	1	1 '	1)	1		WATER PUMP 1-	1-89
	1 1	1-1	1	1	! !	Í.		WHEEL FR 1-	1-012 1-E3
	1	1 1	1 1	1	1	1	1		
				1					
		Ľ		j		L			
		4		L	↓ ↓		99	GRID NO.	

 RC150*
 FRAME NO
 DM000017
 TO
 DM008120

 RC150*
 FRAME NO
 EM100005
 TO
 EM103270

RC151* FRAME NO __ EM100002 10 EM+00437



1-F 2

GRID NO.


CONTENTS

GRID

۰ £9

1-88 1-66 101 1-62 104 1-03 1-85 1-84 1-F12

1-D3 1-F5 1-B5 1-F5 1-F10 1-D6 1-C5 1-F4 1-B4 1-C7 1-B9 1-D12 1-E3 1-F6



TURN SIGNAL					VF75UF 83 VF75OF 84	V V F F A 7 7 A			BLOCK NO F-27	CONTENTS
	710			and the second s	REF NO DESCRIPTION	5 5 R O O O F F A B B C O 3 4 D E 3 4 E	Q T Y SERIAL NUMBER FROM TO Q	PART NUMBÉR	HONDA CODE	TITLE GRID ALT CLEANER 1-69 ALTERNATOR 1-88 BATTERY 1-65 BRAKE CALIPER FR 1-011 BRAKE CALIPER RR 1-021 BRAKE MASTER CYL FR 1-04 BRAKE MASTER CYL RR 1-1-21
	14	19			17 SCREW, SPECIAL, 6X8 18 SCREW, OVAL, 4X12 19 NUT, FLANGE, 6MM	3 4 -	4 4 4 4	90380-MB2-000 93700-04012-1G 94050-06080	1425271 1425297 0612689	CABLES 1-03 CAM CHAIN 1-85 CAMSHAFT 1-84 CANISTER 1-62 CARBURETOR ASIY LINK 1-672 CARBURETOR ASIY LINK 1-63 CLUTCH 1-03 COWIL 1-03 COWIL 1-65 CRANKCASE COVER 1-65 CRANKCASE COVER 1-65 CRANKCASE COVER 1-65 CRANKCASE COVER 1-686 CRANKCASE COVER 1-68 CRANKCASE COVER 1-68 CANISHAFT 1-73 COWIN 76 CANISHAFT 1-63 CANISHAFT 1-63 CANISHAFT 1-63 CANING AS COVER 1-88 CANING AS COVER 1-61 CY LINDER HEAD FR 1-63 EMBLENS 1-63 EMBLENS 1-62
VF750F 83 VF7505 84	0 0	A R E	G39-8M62-41 Q	BLOCK NO F-27						FRAME BODY 1-53 FRONT SHOCK ABSORBER 1-05 FUEL PUMP 1-57 FUEL TANK 1-64 GASSKIT KIT R 1-67 GASSKIT KIT A 1-61 GASSKIT KIT A 1-66 HANDLEBAR 1-06 HEADIGHT 1-01
REF NO DESCRIPTION	88	D SERIAL NUMBER	T Y R E Q PART NUMBER	HONDA CGJE						HUNN 1-08 IGNITIGN CÜLL 1-F6 INSTRUWENTS 1-01 LABELS 1-G2 MUFFLER EXHAUST 1-G2 OIL FILTER 1-B11 OIL PAN 1-B11 OIL PUMP 1-B11
1 TURN SIGNAL ASSY R FR (12V23-8W) 2 BASE: TURN SIGNAL 3 SOCKET COMP : TURN SIGNAL 4 LENS COMP : TURN SIGNAL	3 4 3 4 3 4 3 4 3 4		1 33400-MB2-671 2 33401-MB2-003 1 33405-MB2-671 4 33406-MB2-671	1424779 1414697 1435692 1414689						PEDAL BRAKE 1-E11 PEDAL GEARSHIFT 1-E11 PISTON '-C2 PULSE PULSE GENERATOR 1-B7 PURGE CONTROL VALVE RADIATOR 1-F7 SEAT SEAT 1-E5 SHOCK ABORER 1-F7 SEAT
5 NUT SPECIAL 6 TURN SIGNAL ASSY L FR (12V23-8W) 7 SOCKET COMP TURN SIGNAL	3 4 3 4 3 4		4 33407-MB2-003 1 33450-MB2-671 1 33455-MB2-671	1435700 1424787 1435718						SIDE COVER 1-66 STAND 1-E12 STARTER MOTOR 1-B11 STARTING CLUTCH 1-B7 STEERING STEM 1-D8 STEP 1-E11 STRIPES 1-G2 SWINGARM 1-F1 SWITCNS 1-D3 TALLIGHT 1-F5
8 GASKET SEAL 9 TURN SIGNAL ASSY R RR (12V-23W) 10 BASE TURN SIGNAL 11 SOCKET COMP TURN SIGNAL	3 4 3 4 3 4 3 4 3 4		2 33601-MB2-003	1435726 1424795 1414705 1438068						SWITCHS 1-D3 TAILLIGHT 1-F5 TENSIONER 1-85 THERMOSTAT 1-C7 TOOLS 1 F10 TOP BRIDGE 1-D6 TRANSWISSION 1-C5 TURN SIGNAL 1-F4 VALVE 1 B4 WATER PIPE 1-00
12 TURN SIGNAL ASSY L RR (12V-23W) 13 SOCKET COMP . TURN SIGNAL 14 STAY TURN SIGNAL 15 BULB TURN SIGNAL (12V23W)	3 4 2 4 3 4 3 4		1 33650-MB2-671 1 33655-MB2-003 4 33691-MB2-003 2 34905-268-671	1424803 1438076 1428986 0145318						WATER PIPE 1-C7 WATER PIMP 1-89 WHEEL FR 1-D12 WHEEL AR 1-E3 WIRE HARNESS 1-F6
16 BULB, TURN SIGNAL (12V23/8W) 104 RC150* FRAME NO DM000017 TO DM008	3 4		2 34905-425-671	0824326 1-F 4					105	GRID NO.
RC150 FRAME NO EM1000017 10 DM008 RC150' FRAME NO EM100002 TO EM100 RC151' FRAME NO EM100002 TO EM100	270									1-F 4

TAILLIGHT									VF750F 83 V V VF750F 84 F F	T
		6	5		8-4/		24 EWICE		7 7 5 0 0 0 F F 8 8 3 4 NO DESCRIPTION 3 13 BULB LICENSE LIGHT 12V 4CP) 3	A R E A C D D E
	{ R					9 9	3 3 24		BULB. LICENSE LIGHT (12V 4CP) 3 4 BULB. LICENSE LIGHT (12V 4CP) 3 4 BULB. LICENSE LIGHT (12V 4CP) 3 4 14 BULB. STOP & TAILLIGHT 3 4 BULB. TAILLIGHT (12V32/3CP) 3 4	
	13	Å			2				15 RUBBER, FR. FENDER MOUNTING 3 4 16 GROMMET, WIRE 3 4 17 GUARD, WIRE 3 4 18 RUBBER, TAILLIGHT CUSHION 3 4 19 BRACKET, NUMBER PLATE 3 4	
VF750F 83 VF750F 84	V					G39 BMB2 14	PLOCK N	0 5 39	BRACKET, LICENSE PLATE 3 4 20 BASE, LICENSE LIGHT 3 4 21 COLLAR, TAILLIGHT MOUNTING 3 4 22 NUT, FLANGE CAP, 5MM 3 4	
	F750F	V F 7 5 0 F 8	A R E A C C		Q T Y		BLUCK N	0. F-28	23 NUT. SPECIAL. SMM324 NUT. FLANGE. EMM325 FUBBER. NUMBER BRACKET CUSHION326 BOLT. FLANGE. 6X143	
REF NO DESCRIPTION	3	4	O D E	SERIAL NUMBER FROM TO	R E Q	PART NUMBER	HONDA CODE		BOLT. FLANGE 6X14 3 4	
1 GASKET SEAL 2 TAILLIGHT UNIT (12V 32/3CP) TAILLIGHT UNIT (12V 32/3CP) 3 BASE COMP . TAILLIGHT TAILLIGHT UNIT (12V 32/3CP)	3 3 3 3 3 3	4			1 1 1 1	33518-SA2-003 33701-MB2-671 33701-MB2-672 33701-MB2-670 33701-MB2-670	0845875 1424951 1792142 1435767			
TAILLIGHT UNIT (12V 32/3CP) BASE COMP : TAILLIGHT 4 WIRE COMF TAILLIGHT 5 GASKET: BASE 6 LIGHT ASSY LICENSE	3 3 3 3	4 1 4 4			1 1 1 1	33701-MB2-672 33703-MB2-671 33708-MB2-671 33709-MB2-003	1424951 1792142 1499482 1424969 1424977			
(12V 8W: 4CP)	3	4			1	33720-MB2-003	1435775			
7 BASE COMP 8 LENS LICENSE LENS. LICENSE 9 WIRE COMP LICENSE LIGHT 10 COVER COMP LICENSE LIGHT	3 3 3 3 3	1 1			1 1 1	33721-MB2-003 33722-MB1-003 33722-MB1-013 33725-MB2-003	1429026 1260538 2291920 1428034			
11 GASKET LENS 12 REFLECTOR. RR REFLEX REFLECTOR. RR REFLEX 13 BULB. LICENSE LIGHT (12V4CP)	3 3 3 3 3	4 4 4			1 1 1 1	33727-ME4-671 33729-MB1-003 33742-MB2-671 33742-MB2-672 34616-568-671	1393362 1260561 1401595 1853829 0504522			
06 IC150* FRAME NO - DM000017 TO DM008 IC150* FRAME NO - EM100006 TO EM1032 IC151* FRAME NO - EM100002 TO EM1004	270							1-F 5		

Bit Bit Strate Bit Strate Description Bit Bit Strate Description Bit Strate Description Bit Strate Description Bit Strate Description Bit Strate Description Bit Strate Description Description <thdescription< th=""> <thdescription< th=""></thdescription<></thdescription<>	OF 83 OF 84	V F 7 5	7	F 4	A R			BLOCK NC F-	CONTENTS
DESCRIPTION 3 4 C FRAT NUMBER HOMA CODE ULB, LICENSE LIGHT (12V 4CP) 3 4		0 F 8	0 F B		E A C	T Y			AIR CLEANER 1-E9 ALTERNATOR 1-B8
UUB. LICENSE LIGHT (12V 4CP) 3 4	DESCRIPTION	-	+-	-19	D	E	PART NUMBER		BRAKE CALIPER FR 1-D11 BRAKE CALIPER RR 1-E2
	GUARD, WIRE RUBBER, TAILLIGHT CUSHION BRACKET, NUMBER PLATE BRACKET, LICENSE PLATE BASE, LICENSE LIGHT COLLAR, TAILLIGHT MOUNTING NUT, FLANGE CAP, 5MM NUT, FLANGE CAP, 5MM NUT, FLANGE, 6MM NUBBER, NUMBER BRACKET CUSHION NOLT, FLANGE, 6X14	3333 33333 333 333 33 3333 333 333 333				1 1 1 1 1 1 1 1 1 1 1 1 1 1 1 2 2 1 1	34908-272-00C 34909-505-003 34909-505-610 34906-MG9-771 34906-341-671 61103-357-000 80102-323-000 80103-MB2-000 80104-MB2-000 84701-MB2-670 84701-MB2-670 84701-MB2-670 84706-163-670 90167-SA0-980 90302-MB2-000 90302-187-000 90899-MB2-000 95700-36014-00	2079226 0594563 0587147 1700301 0273540 0329987 0255752 1430834 1435783 1430933 1792438 1435791 0756169 213099 1425248 1032093 1442029 0671198 2410884	CABLES 1-03 CAM CHAIN -84 CAM CHAIN -84 CAMSHAFT -84 CANSTER 1-12 CARSHETOR (ASSY LINK) 1-28 CLUTCH -112 CARUMETOR (ASSY LINK) 1-29 CLUTCH 1-61 CONL 1-67 CYLINDER HEAD COVER 1-61 CYLINDER HEAD COVER 1-61 CYLINDER HEAD TR 1-62 FENDER RR 1-61 CHORN RR 1-64 GASKIT KIT A 1-C11 GASKIT KIT A 1-C11 GASK
107 GRID NO.			-		_	 		1	GRID NO.

- ----

VIRE HARNESS • IGN	ITION COIL			VF750F 83 VF750F 84	V V F F A 5 5 5 E F F A F A			BLOCK ND F-29	CONTENTS
13 	21 1 1 1 1 1 1 1 1 1 1 1 1 1 1 1 1 1 1		2000 C	REF NO DESCRIPTION	8 8 0 3 4 0 3 4 E	D T Y SERIAL NUMBER FROM TO Q		HONDA CODE	TILLE CR 1"R (LEANER A, "SPNATOP BATTER BARE CALIPER FR BRAKE MASTER CYL FR CABLES CAM CHA, N CAMSTER CYL TR CAM STER CYL RR CAM STER CYL RR
			7 3	13 HARNESS WIRE 4 CASE FUSE (10A) 15 CLIP HARNESS 16 CLIP WIRE HARNESS 17 CLAMP. COIL WIRE 18 BAND A2, WIRE 19 BOLT, FLANGE 6X14 BOLT, FLANGE 6X14 20 BOLT, FLANGE 6X25 BOLT, FLANGE 6X25 21 FUSE B (10A)	J 4 - 3 4 - 3 4 - 3 4 - 3 4 - 3 4 - 3 4 - 3 4 - 3 4 - 3 4 - 3 4 - 3 4 - 3 4 - 3 4 - 3 4 -	2 1 3 3 4 4 4	1 32100-MB2-700 1 32126-463-770 1 32127-MB0-701 2 32161-393-003 2 32802-MB2-000 1 95014-61200 3 95700-06014-08 3 95701-06014-08 4 95700-06025-08 4 95701-06025-08 2 88200-21000	2374742 0258731 2259711	CANBURGION ALSY CURNENTS THE CARBURGTOR TOMPONENTS THE CLUTCH MASTER CYLINDER THE TONTROL LEVER, THE CANUCASE COVER L THE CANUCASE COVER R THE CRANKCASE COVER R THE CRANKCASE COVER R THE CRANKCASE COVER R THE CRANKSHAFT THE CYLINDER HEAD COVEF THE CYLINDER HEAD COVEF CYLINDER HEAD FR THE CYLINDER HEAD RR THE
50F 83 50F 84	V V V F F A 5 5 R 0 0 E	сэ В В В В В В В В В В В В В В В В В В В	BLOCK NO F-29			2	98200-21000	0562793	FENDER H 1-7 FRAME BOD' 1-7 FRONT SHOC* ABSORBER 1-7 FUEL PUMP 1-8 1-7 FUEL PUMP 1-8 1-7 GASKET KIT 8 1-7 GASKET KIT 8 1-7 GEARSHIFT DRUW 1-7 1-8 HANDLEBAR 1-7 1-8 1-7
DESCRIPTION LAMP. RESERVE TANK TUBE AP. SCREW	F F A 8 8 C 3 4 D 3 4 E 3 4 E 3 4 E 3 4 FROM 3 4 3 4	T T T T T T T T T T T T T T	HONDA CODE 1424878 1094911						CIL PUMP 1- PEDAL BRAKE 1- PEDAL GEARSHIFT 1 PISTON 1-
EAL, RUBBER ASHER, CAP OIL COMP, IGNITION TAY A, IGNITION COIL TAY A, IGNITION COIL	3 4 3 4 3 4 3 - - 4	- 4 30502-428-003 - 4 30503-428-002 - 2 30510-MB0-701 - 1 30515-MB2-000 - 1 30515-MB2-010	1094929 1094937 1295930 1428788 1708320						PUNGE CUNINUL VALVE 1 RADIATOR 1 SEAT 1 SIDE COVER 1 SIDE COVER 1 STAND 1 STARTER MOTOR 1 STARTING CLUTCH 1
TAY B. IGNITION COIL TAY B. IGNITION COIL AP COMP 1. COIL R=L) AP COMP 2. COIL R=R)		- 2 30516-MB2-000 - 2 30516-MB2-010 - 1 30731-MB2-000	1428796 1708338 1428812						TENSIONER 1 THERMOSTAT 1 TOOLS 1 TOP BRIDGE 1
AP COMP 3. COIL F-R) AP COMP 4. COIL F-L) ECTIFIER ASSY	3 4 3 4 3 4 3 4	- 1 30733-MB2-153 - 1 30734-MB2-153	1428820 1424894 1424902						TRANSHISSON T TURN SIGNAL T VALVE T WATER PIPE T WATER PIMP T WHEEL FR WHEEL, RR T WIRE MARNESS T
NECTIFIER ASSY NARNESS, WIRE	3 4	- 1 31700-124-003 - 1 31700-124-008 - 1 32100-M82-000	0351346 0692129 1428903 1-F 6					109	GRID NO.
O'FRAME NO DMOODO17 TO DMOOB O'FRAME NO : EM100006 TO EM103 1'FRAME NO : EM100002 TO EM100	270								1-F 6

_ _ _ _

. . . .

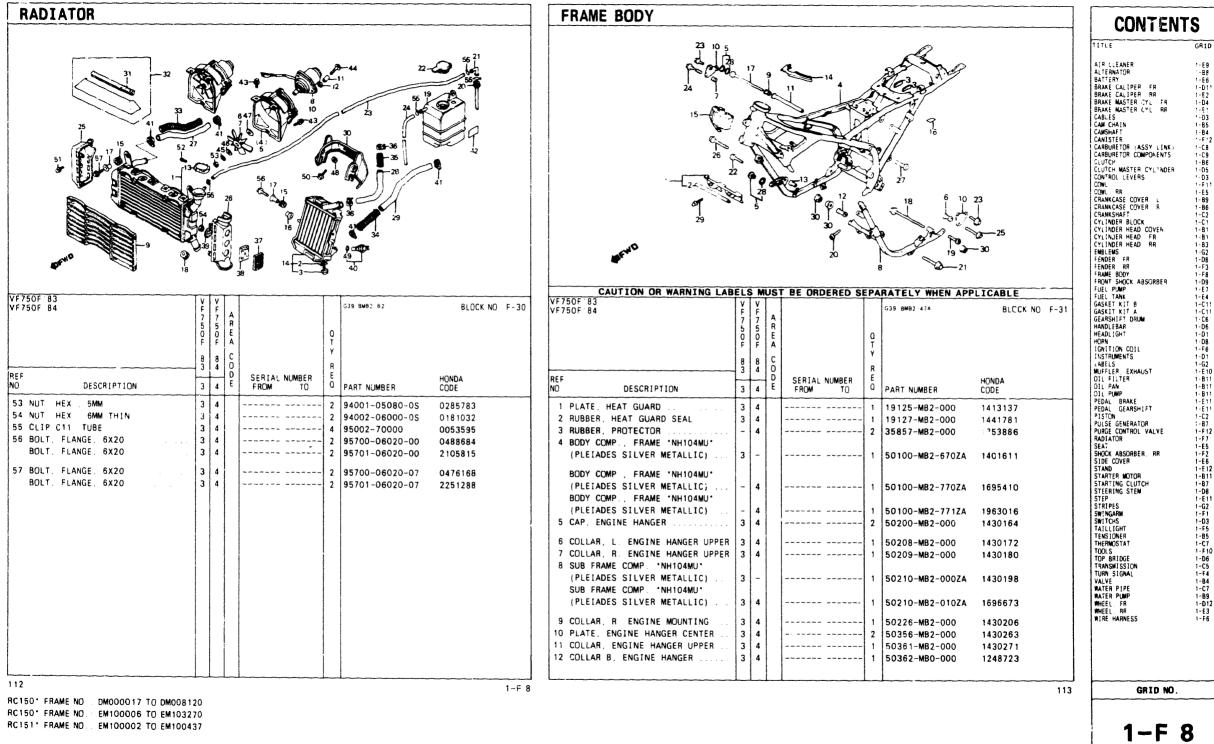
- ----

RADIATOR						ىرى بەر سىرى بەتىرى br>يېرى بەتىرى بىرى بىرى بەتىرى	
	a		0	~	я	-44 22	56 ²¹
31 -32	NS:	N	¥.	43-4	C-12	1	555
	Q.	Y	7			55	19 10
33		Y		8 47 10	\wedge	23 24	
25 41		>7	•			m	
15 55	27		462		Ø	61 -36	Jer 1
11 1 17 17		53			5	-35	42
	13 📿	0		56 50-	48		
				56 50-6 17 15	-		41
	H	55	26				
	¥54	~	6	ัจ ไไป	X	36	
	y.	1 - 1	3	16	///////////////////////////////////////		
		j	0	37		4 34	
			Q		Þ	49	
	8	5	٤,	14 2	E.	40	
				38 -3	9		
F750F 83		TV	r	Γ	T		
150F 84	F 7	F7	A			G39 9M82-62	BLOCK NO F-3
	5	5	R				
	5	5	E		Q		
	F	F	A		T Y		
	83	8			R		
EF	Ţ,	Ļ.	D	SERIAL NUMBER	E		HONDA
0 DESCRIPTION	1 2	4	E		0	PART NUMBER	
D DESCRIPTION	3	1		FROM TO	l "		CODE
1 RADIATOR COMP (A)	3	4	┢		1	+	
	-+	+			┢	19010-MB2-003 19012-PA0-003	1413988
1 RADIATOR COMP (A)	3	4			1	19010-MB2-003	
1 RADIATOR COMP (A) 2 GASKET DRAIN VALVE 3 VALVE DRAIN 4 SHROLD COMP R	3	4			1	19010-MB2-003 19012-PA0-003	1413988 0845313
1 RADIATOR COMP (A) 2 GASKET DRAIN VALVE 3 VALVE DRAIN	3 3 3	4 4 4			1	19010-MB2-003 19012-PA0-003 19013-415-004	1413988 0845313 0667469
1 RADIATOR COMP (A) 2 GAS(ET DRAIN VALVE 3 VALVE DRAIN 4 SHROLD COMP R 5 SHROUD COMP L	3 3 3 3 3 3	4 4 4 4 4			1 1 1 1 1 1	19010-MB2-003 19012-PA0-003 19013-415-004 19015-MB2-003 19016-MB2-003	1413988 0845313 0667469 1427848 1462472
1 RADIATOR COMP (A) 2 GASKET DRAIN VALVE 3 VALVE DRAIN 4 SHROLD COMP R	3 3 3 3 3	4 4 4 4			1 1 1 1 1	19010-MB2-003 19012-PA0-003 19013-415-004 19015-MB2-003 19016-MB2-003 19025-KE8-000	1413988 0845313 0667469 1427848 1462472 1435809
1 RADIATOR COMP (A) 2 GASKET DRAIN VALVE 3 VALVE DRAIN 4 SHROLD COMP R 5 SHROUD COMP L 6 FAN, COOLING	3 3 3 3 3 3	4 4 4 4 4 4			1 1 1 1 1 1	19010-MB2-003 19012-PA0-003 19013-415-004 19015-MB2-003 19016-MB2-003	1413988 0845313 0667469 1427848 1462472 1435809 1503358
1 RADIATOR COMP (A) 2 GAS(ET DRAIN VALVE 3 VALVE DRAIN 4 SHROLD COMP R 5 SHROUD COMP L 6 FAN, COOLING 7 FAN, COOLING (ND) 8 MOTOR ASSY FAN (ND) 9 GRILLE RADIATOR	3 3 3 3 3 3 3 -	4 4 4 4 4 4 4 4			1 1 1 1 1 1 1 1 1 1 1 1 1 1 1 1 1 1 1 1	19010-MB2-003 19012-PA0-003 19013-415-004 19015-MB2-003 19016-MB2-003 19025-KE8-000 19025-MB2-003	1413988 0845313 0667469 1427848 1462472 1435809
1 RADIATOR COMP (A) 2 GAS(ET DRAIN VALVE 3 VALVE DRAIN 4 SHROLD COMP R 5 SHROUD COMP L 6 FAN, COOLING 7 FAN, COOLING (ND) 8 MOTOR ASSY FAN (ND) 9 GRILLE RADIATOR	3 3 3 3 3 3 3 - 3	4 4 4 4 4 4 4 4 4			1 1 1 1 1 1 1 1 1 1 1 1 1 1 1 1 1 1 1 1	19010-MB2-003 19012-PA0-003 19013-415-004 19015-MB2-003 19016-MB2-003 19025-KE8-000 19025-MB2-003 19030-MB2-003	1413988 0845313 0667469 1427848 1462472 1435809 1503358 1708254
1 RADIATOR COMP (A) 2 GAS(ET DRAIN VALVE 3 VALVE DRAIN 4 SHROLD COMP R 5 SHROUD COMP L 6 FAN. COOLING 7 FAN. COOLING (ND) 8 MOTOR ASSY FAN (ND) 9 GRILLE RADIATOR 0 MOTOR ASSY FAN (ND)	3 3 3 3 3 3 3 3 3 3 3 3	4 4 4 4 4 4 4 4 4 4 4			1 1 1 1 1 1 1 1 1 1 1 1 1 1 1 1 1 1 1	19010-MB2-003 19012-PA0-003 19013-415-004 19015-MB2-003 19016-MB2-003 19025-KE8-000 19025-MB2-003 19032-MB2-003 19032-MB2-003	1413988 0845313 0667469 1427848 1462472 1435809 1503358 1708254 1427563 1708262
1 RADIATOR COMP (A) 2 GAS(ET DRAIN VALVE 3 VALVE DRAIN 4 SHROLD COMP R 5 SHROUD COMP L 6 FAN. COOLING 7 FAN. COOLING (ND) 8 MOTOR ASSY FAN (ND) 9 GRILLE RADIATOR 0 MOTOR ASSY FAN (ND)	3 3 3 3 3 3 3 - 3 3 3	4 4 4 4 4 4 4 4 4			1 1 1 1 1 1 1 1 1 1 1 1 1 1 1 1 1 1 1	19010-MB2-003 19012-PA0-003 19013-415-004 19015-MB2-003 19016-MB2-003 19025-KE8-000 19025-KE8-000 19025-MB2-003 19032-MB2-000	1413988 0845313 0667469 1427848 1462472 1435809 1503358 1708254 1427963 1708262 0614610
1 RADIATOR COMP (A) 2 GAS(ET DRAIN VALVE 3 VALVE DRAIN 4 SHROLD COMP R 5 SHROUD COMP L 6 FAN. COOLING (ND) 8 MOTOR ASSY FAN (ND) 9 GRILLE RADIATOR 0 MOTOR ASSY FAN (ND) 1 BUSH (ND) BUSHING (ND)	3 3 3 3 3 3 3 3 3 3 3 3 3 3	4 4 4 4 4 4 4 4 4 4 4 4 4 4 4 4 4				19010-MB2-003 19012-PA0-003 19013-415-004 19015-MB2-003 19016-MB2-003 19025-KE8-000 19025-MB2-003 19030-MB2-003 19032-MB2-000 19035-MB2-003 N949194-0046	1413988 0845313 0667469 1427848 1462472 1435809 1503358 1708254 1427863 1708262
1 RADIATOR COMP (A) 2 GAS(ET DRAIN VALVE 3 VALVE DRAIN 4 SHROUD COMP R 5 SHROUD COMP L 6 FAN. COOLING 7 FAN. COOLING (ND) 8 MOTOR ASSY FAN (ND) 9 GRILLE RADIATOR 0 MOTOR ASSY FAN (ND) 1 BUSH (ND) BUSHING (ND) 2 RUBBER BUSHING (ND) RUBBER BUSHING (ND)	3 3 3 3 3 3 3 3 3 3 3 3 3 3 3 3 3 3	4 4 4 4 4 4 4 4 4 4 4 4 4 4 4 4 4				19010-MB2-003 19012-PA0-003 19013-415-004 19015-MB2-003 19016-MB2-003 19025-KE8-000 19025-KE8-000 19030-MB2-003 19032-MB2-000 19035-MB2-003 N949194-0046 19040-611-003	1413988 0845313 0667469 1427848 1462472 1435809 1503358 1708254 1427963 1708262 0614610 0341040
1 RADIATOR COMP (A) 2 GAS(ET DRAIN VALVE 3 VALVE DRAIN 4 SHROLD COMP R 5 SHROUD COMP L 6 FAN. COOLING 7 FAN COOLING (ND) 8 MOTOR ASSY FAN (ND) 9 GRILLE RADIATOR 0 MOTOR ASSY FAN (ND) 1 BUSH (ND) BUSHING (ND) 2 RURBER RUSHING (ND) RUBBER BUSHING (ND)	3 3 3 3 3 3 3 3 3 3 3 3 3 3 3					19010-MB2-003 19012-PA0-003 19013-415-004 19015-MB2-003 19016-MB2-003 19025-KE8-000 19025-KE8-000 19035-MB2-003 19032-MB2-000 19035-MB2-003 N949194-0046 19040-611-003 N949197-0180	1413988 0845313 0667469 1427848 1462472 1435809 1503358 1708254 1427963 1708262 0614610 0341040 0614628
1 RADIATOR COMP (A) 2 GAS(ET DRAIN VALVE 3 VALVE DRAIN 4 SHROLD COMP R 5 SHROUD COMP L 6 FAN. COOLING 7 FAN. COOLING (ND) 8 MOTOR ASSY FAN (ND) 9 GRILLE RADIATOR 0 MOTOR ASSY FAN (ND) 1 BUSH (ND) BUSHING (ND) 2 RUPBER RUSHING (ND) RUBBER BUSHING (ND)	3 3 3 3 3 3 3 3 3 3 3 3 3 3 3 3 3 3					19010-MB2-003 19012-PA0-003 19013-415-004 19015-MB2-003 19016-MB2-003 19025-KE8-000 19025-MB2-003 19030-MB2-003 19035-MB2-003 19035-MB2-003 N949194-0046 19040-611-003 N949197-0180 19041-611-003	1413988 0845313 0667469 1427848 1462472 1435809 1503358 1708254 1427963 1708262 0614610 0341040 0614628 0357103 1245380
1 RADIATOR COMP (A) 2 GAS(ET DRAIN VALVE 3 VALVE DRAIN 4 SHROLD COMP R 5 SHROUD COMP L 6 FAN. COOLING 7 FAN. COOLING (ND) 8 MOTOR ASSY FAN (ND) 9 GRILLE RADIATOR 10 MOTOR ASSY FAN (ND) 11 BUSH (ND) BUSHING (ND) 12 RUBBER RUGHING (ND) RUBBER BUSHING (ND) 13 CAP COMP RADIATOR (ND)	3 3 3 3 3 3 3 3 3 3 3 3 3 3 3 3 3 3	4 4 4 4 4 4 4 4 4 4 4 4 4				19010-MB2-003 19012-PA0-003 19013-415-004 19015-MB2-003 19016-MB2-003 19025-KE8-000 19025-MB2-003 19030-MB2-003 19032-MB2-000 19035-MB2-003 N949194-0046 19040-611-003 N949197-0180 19045-MB0-003 19045-MB0-013	1413988 0845313 0667469 1427848 1462472 1435809 1503358 1708254 1427863 1708262 0614610 0341040 0614628 0357103 1245380 1781491
1 RADIATOR COMP (A) 2 GAS(ET DRAIN VALVE 3 VALVE DRAIN 4 SHROLD COMP R 5 SHROUD COMP L 6 FAN. COOLING (ND) 8 MOTOR ASSY FAN (ND) 9 GRILLE RADIATOR 10 MOTOR ASSY FAN (ND) 11 BUSH (ND) 8 BUSHING (ND) 12 RUBBER RUSHING (ND) 13 CAP COMP RADIATOR (ND) 14 RADIATOR COMP (B) 15 RUBBER, RADIATOR MOUNTING	3 3 3 3 3 3 3 3 3 3 3 3 3 3 3 3 3 3 3					19010-MB2-003 19012-PA0-003 19013-415-004 19015-MB2-003 19016-MB2-003 19025-KE8-000 19025-MB2-003 19030-MB2-003 19035-MB2-003 19035-MB2-003 N949194-0046 19040-611-003 N949197-0180 19041-611-003	1413988 0845313 0667469 1427848 1462472 1435809 1503358 1708254 1427963 1708262 0614610 0341040 0614628 0357103 1245380 1781491 1413996
1 RADIATOR COMP (A) 2 GAS(ET DRAIN VALVE 3 VALVE DRAIN 4 SHROLD COMP R 5 SHROUD COMP L 6 FAN. COOLING (ND) 8 MOTOR ASSY FAN (ND) 9 GRILLE RADIATOR 10 MOTOR ASSY FAN (ND) 11 BUSH (ND) BUSHING (ND) 12 RUBBER RUSHING (ND) 13 CAP COMP RADIATOR (ND) 13 CAP COMP RADIATOR (ND) 14 RADIATOR COMP (B) 15 RUBBER, RADIATOR MOUNTING 16 RUBBER RADIATOR MOUNTING	3 3 3 3 3 3 3 3 3 3 3 3 3 3 3 3 3 3 3					19010-MB2-003 19012-PA0-003 19013-415-004 19015-MB2-003 19016-MB2-003 19025-KE8-000 19025-MB2-003 19032-MB2-003 19032-MB2-000 19035-MB2-003 N949194-0046 19040-611-003 N949197-0180 19041-611-003 19045-MB0-013 19050-MB2-003	1413988 0845313 0667469 1427848 1462472 1435809 1503358 1708254 1427863 1708262 0614610 0341040 0614628 0357103 1245380 1781491
1 RADIATOR COMP (A) 2 GAS(ET DRAIN VALVE 3 VALVE DRAIN 4 SHROLD COMP R 5 SHROUD COMP L 6 FAN. COOLING 7 FAN. COOLING (ND) 8 MOTOR ASSY FAN (ND) 9 GRILLE RADIATOR 10 MOTOR ASSY FAN (ND) 11 BUSH (ND) 8 BUSHING (ND) 12 RUBBER RUSHING (ND) 13 CAP COMP RADIATOR (ND) 14 RADIATOR COMP (B) 15 RUBBER, RADIATOR MOUNTING	3 3 3 3 3 3 3 3 3 3 3 3 3 3 3 3 3 3 3				1 1 1 1 1 1 1 1 1 1 1 1 1 1	19010-MB2-003 19012-PA0-003 19013-415-004 19015-MB2-003 19016-MB2-003 19025-KE8-000 19025-MB2-003 19030-MB2-003 19032-MB2-000 19035-MB2-003 N949194-0046 19040-611-003 N949197-0180 19041-611-003 19045-MB0-003 19050-MB2-003 19050-MB2-003	1413988 0845313 0667469 1427848 1462472 1435809 1503358 1708254 1427963 1708262 0614610 0341040 0614628 0357103 1245380 1781491 1413996 1042266

VF750F 84		F 7	A				BLOCK NO F-30	CONTEN	rs
	5 0 F	7 5 0 F	R E A		QT			TITLE	GRID
EF	83	8	COD	SERIAL NUMBER	Y R E		HONDA	AIR CLEANER ALTERNATOR BATTERY BRAYT CALIPER FR	:-E9 :-B8 :-E6 :-D''
DESCRIPTION	3	4	E	FROM TO	à	PART NUMBER	CODE	BRAKE CALIPER BR BRAKE MASTER CYL FR	1-E2 1-D4
8 GROMMET, RADIATOR	3	4	ſ		2	19053-MB2-000	1427889	BRAKE MASTER CYL RR CABLES	1-E1
19 TANK RESERVE	3	4	1		1	19101-MB2-000	1427897	CAM CHAIN CAMSHAFT	1-85 1-84
20 TUBE, LEVEL	3	4	1		1	19102-463-000	0881896	CANISTER CARBURETOR (ASSY LINK)	1-F12 1-C8
TUBE LEVEL	3	4			1	19205-MF5-000	1400175	CARBURETOR COMPONENTS	1-09
21 JOINT, TUBE	3	4			1	;9103-463-000	0881904	CLUTCH MASTER CYLINDER	1-86 D5
22 CAP, RESERVE TANK	3	4			1	19104-MB0-700	1308071	CONTROL LEVERS	1-D3 1-F11
23 TUBE OVER FLOW	3	4	1	'	1	19107-MB0-000	1245463	COWL RR CRANKCASE COVER	1-E5 1-B9
24 TUBE, OVER FLOW	3	4			1	19107-MB2-000	1425396	CRANKCASE COVER R CRANKSHAFT	1-86
TUBE, OVER FLOW	3	4			1	19107-MB2-010	1853688	CYLINDER BLOCK	1-C2 1-C1
25 COVER, R RADIATOR .	3	4			1	19110-MB2-000	1427905	CYLINDER HEAD COVER CYLINDER HEAD FR CYLINDER HEAD RR	1-B1 1-B1
26 COVER, L. RADIATOR	3	4			1	19111-MB2-000	1427913	EMBLEMS	1-83 1-62
27 HOSE A. RADIATOR	3	4		'	1	19115-MB2-000	1427921	FENDER FR FENDER RR	1-D8 1-F3
28 HCSE B, RADIATOR	3	4		'	1	19116-MB2-000	1427939	FRAME BODY	1 - F 8
29 HCSE, RADIATOR (C)	3	4			1	19117-MB2-000	1427947	FRONT SHOCK ABSORBER FUEL PUMP	1-D9 1-E7
30 STAY, RADIATOR LOWER	3	4			1	19118-MB2-000	1427954	FUEL TANK GASKET KIT B	1-E4 1-C11
31 RUBBER, RADIATOR UPPER COVER	3	4			1	19126-MB2-000	1438761	GASKIT KIT A GEARSHIFT DRUM	1-C1 1-C6
32 CEVER ASSY . RADIATOR UPPER	3	4	1		1	19130-MB2-000	1438779	HANDLEBAR HEADLIGHT	- D6 1-D1
33 PROTECTOR, RADIATOR HOSE A	3	4			1	19510-MB2-000	1428028	HORN IGNITION COLL	1-D8 1-F6
34 PROTECTOR, RADIATOR HOSE B	3	4			1	19511-MB2-000	1428036	INSTRUMENTS	1-D1
35 PROTECTOR, RADIATOR HOSE C	3	4			1	19512-MB2-000	1420069	LABELS MUFFLER EXHAUST Dil Filter	1-G2 1-E10 1-B1
36 CLAMP B, WATER HOSE	3	4			2	19513-MB2-003	1441799	OIL PAN	1-B11
37 REFLECTOR, FR. REFLEX	3	4			2	33741 MB2-671	1429042	OIL PUMP PEDAL BRAKE	1-81 1-61
38 BASE, REFLEX REFLECTOR	3	4			2	33752-MB2-670	1429059	PEDAL GEARSHIFT	1-611
39 BRACKET, REFLEX REFLECTOR	3	4	1	'	2	33753-MB2-670	1429067	PISTON PULSE GENERATOR	1-C2 1-87
40 THERMOSWITCH ASSY	3	4	l		1	37760-MC7-003	1215458	PURGE CONTROL VALVE RADIATOR	1-F12 1-F7
41 CLAMP, WATER HOSE	3	-		'	4	50228-MB0-000	1243328	SEAT SHOCK ABSORBER RR	1-E5 1-F2
CLAMP, WATER HOSE	-	4		'	4	19503-MB1-870	1707991	SIDE COVER	1-E6 1-E12
42 LABEL. RESERVE TANK	3	4	1		1	87507-MB4-670	1425818	STARTER MOTOR	1-B11
43 SCREW-WASHER, 4X18 (ND)	3	4	1		6	90041-679-003	0736678	STARTING CLUTCH STEERING STEM	1-87 1-D8
44 BOLT-WASHER, 6X10 (ND)	3	4			6	90042-679-003	0786343	STEP STRIPES	1-E11 1-G2
45 WASHER, SPRING, 5MM (ND)	3	4			2	90401-679-003	0736850	SWINGARM SWITCHS	1-F1 1-D3
46 WASHER, 5MM (ND)	3	4	1	'	2	90402-679-003	0736884	TAILLIGH? TENSIONER	1-F5 1-B5
47 WASHER, PLAIN, 6.8MM (ND)	3	4	1		2	90403-679-003	0736900	THERMOSTAT	1-C7
WASHER, PLAIN, 6.8MM (ND)	3	4			2	90501-571-003	0736983	TOP BRIDGE	1-71 1-D6
48 WASHER 6MM	3	4			2	90501-MA6-000	1544808	TRANSWISSION TURN SIGNAL	1-C5 1-F4
49 O-RING, 13.5X1.4	3	4			1	91307-PH7-650	2514651	VALVE WATER PIPE	1-84 1-C7
0-RING, 13.5X1.4	3	4	1		1	91307-611-000	0347906	WATER PUMP WHEEL FR	1-89 1-D1
50 BOLT-WASHER, 6X12	3	4	ĺ		2	93104-06012-00	2871085	WHEEL RR WIRE HARNESS	1-E3 1-E6
BOLT-WASHER 6X12	3	4			2	93494-06012-00	0474049	WINE DAMESS	
51 SCREW-WASHER, 4X10	3	4			4	93891-04010-07	1218635		
SCREW-WASHER, 4X10	3	4	1		4	93891-04010-08	0737775		
52 SCREW, TAPPING, 3X8	3	4			1	93901-22180	0786772		
	1		1 .		1				

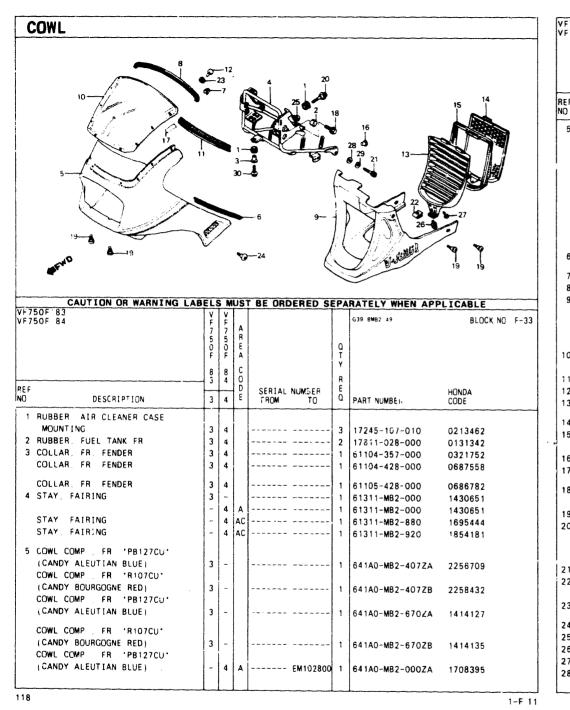
RC150* FRAME NO DM000017 TO DM008120 RC150* FRAME NO. EM100006 TO EM103270

RC151* FRAME NO . EM100002 TO EM100437



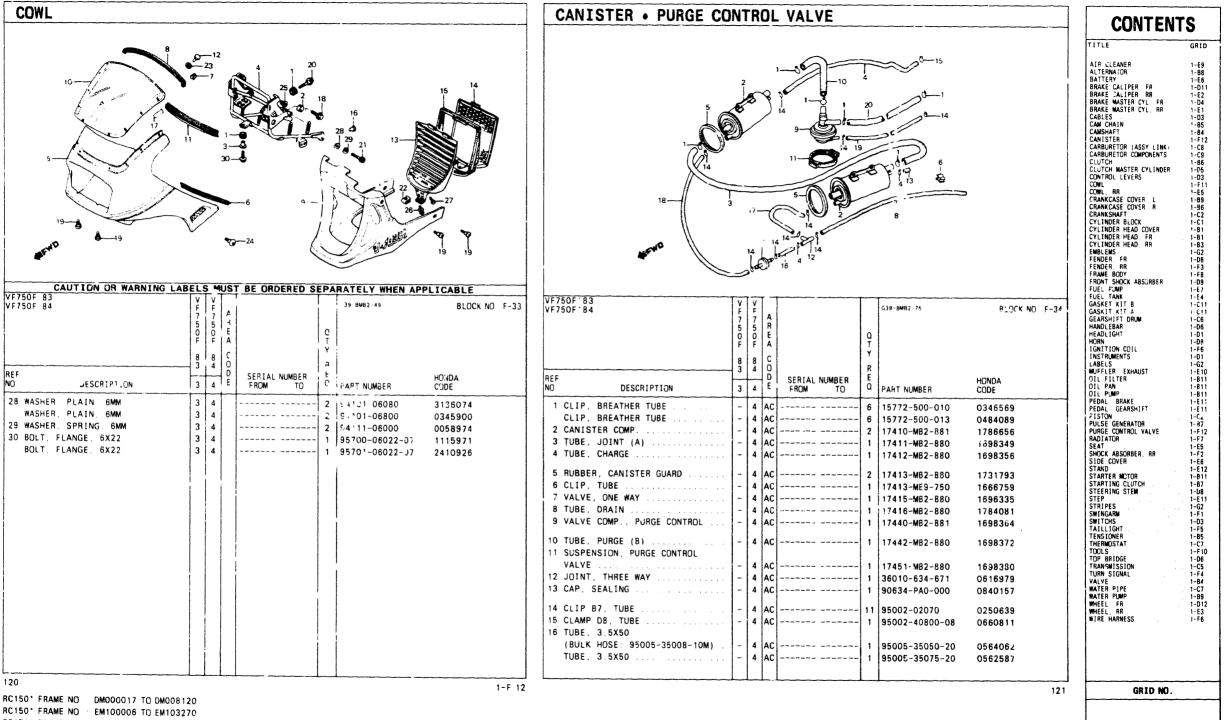
FRAME BODY	VF750F 83 VF750F 84		BLOCK NO F-31	CONTENTS
23 10 5 24 17 9 11 24 7 11 25 7 11	REF NO DESCRIPTION	F F A T 8 8 C Y 3 4 O F D SERIAL NUMBER F	Q T Y R E PART NUMBER CODE	TITLE GRIC - R CLEANER 1-E9 A.TERMATOR -88 BATTERY 165 BRAKE CALIPER FR 1-L1 BRAKE MASTER CYL FR 1-D4
	29 SCREW WASHER, 5x12	3 4 1	PART NUMBER CUDE 1 93891-05012-0A 0380634 3 94050-10000 0483867	CABLES 1-03 CAMCHAIN 1-95 CAMGHAFT 1-94 CANSHAFT 1-94 CANSHAFT 1-94 CANSHAFT 1-94 CANBURETOR LASSY LINK, 1-08 CARBURETOR COMPONENTS C9 CLUTCH 1-85 CONL 1-95 CONL 1-11 COWL 1-11 COWL 1-15 CRANKCASE COVER 1-15 CRANKCASE COVER 1-15 CRANKCASE COVER 1-16 CVUNDER HEAD COVER 1-61 CYLINDER BLOCK 1-01 CYLINDER HEAD FR 1-83 EMBLEMS 1-02 FENDER 1-62 FENDER 1-72 FENDER 1-73 FRAME BDOY 1-74 FRAME BDOY 1-75 FRAME BDOY 1-78
CAUTION OR WARNING LABELS MUST BE ORDERED SEPARATELY WHEN APPLICABLE F750F 83 V V V V F F750F 84 F F A BLCCK NO F-31 5 F 0 E 0 0 F F A T 8 8 C R R 16F 0 D SERIAL NUMBER E 0 DESCRIPTION 3 4 F FROM TO				GASKIIKITA
13 COLLAR R FR ENGINE A 1 50362-MB2-000 1401629 14 COVER HEAD PIPE GUSSET 3 4 1 61401-MB2-000 1425099 15 COVER FR 3 4 1 84601-MB2-000 1435817 16 LABEL RR CUSHION 3 4 1 84601-MB2-000 1435817 16 LABEL RR CUSHION 3 4 1 87518-MB2-610 1401678 17 BOLT SOCKET 10X244 3 4 1 90100-MB2-000 1431725				OIL PUMP 1 PEDAL GEARSHIFT 1 PEDAL GEARSHIFT 1 PUISE GENERATOR 1 PUISE GENERATOR 1 PUISE GENERATOR 1 SEAT 1- SHOCK ABSORBER, RR 1 SIDE COVER 1 SIDE COVER 1
18 BOLT, FLANGE, 10X300 3 4 1 90101-MB2-000 1431162 19 BOLT, SJCKET, 10X15 3 4 2 90103-MB2-000 1425214 20 BOLT, SJCKET, 10X23 3 4 2 90104-MB7-000 1425222 BOLT, SJCKET, 10X20 - 4 2 90109-MF2-000 1401686 21 BOLT, SJCKET, 10X20 - 4 1 90105-MB2-000 1431170 22 BOLT, SJCKET, 10X20 3 4 1 90106-MB0-000 1250927				STARTER MOTOR STARTER MOTOR STARTING CLUTCH STERING STEM 1 STEPING STEM 1 STRIPES 1 SWINGARM 1 TENSIONER 1 TENSIONER 1 THERMOSTAT 1- TOP BRIDGE 1- TRANSMISSION 1- TURN SIGNAL 1-
23 BOLT. FLAMGE. 8X16 3 4				VALVE 1- WATER PIPE 1- WATER PIMP 1- WHEEL, FR 1- WHEEL, RR 1-
28 0-RING 14 8X2 4 3 - - 91212-422-006 0693481 0-RING 13 8X2 5 - 4 - - 2 91303-MG7-003 2995447 0-RING 13 8X2 5 - 4 - - 2 91303-377-000 0499525 0-RING 13 8X2 5 - 4 - - 2 91303-426-000 1113372				WIRE HARNESS 1.
114 1-F 9 RC150* FRAME NO.: DM000017 TO DM008120 RC150* FRAME NO.: EM100006 TO EM103270 RC151* FRAME NO.: EM100002 TO EM100437			115	⁵ GRID NO. 1-F 9

TOOLS	VF750F 83 VF750F 84		BLOC	K NO F-32
	REF NO DESCRIPTION 18 WRENCH EYE 27MM	5 5 7 R 0 0 E F F A 8 8 C 3 4 0 D SERIAL NUMBER 3 4 FROM TO	G T P ART NUMBER HONDA CODE 1 99006-27000 1311539	CURTELITS 11 LE GRID 11 LE GRID 11 LE GRID 11 LEANCA 1-88 12 FERATTA 1-88 13 TERNATTA 1-88 14 TERNATTA 1-88 14 TERNATTA 1-88 15 TERNATTA 1-88 16 BRAKE CALIPER FR 1-01 17 BRAKE LALIPER FR 1-01 18 BRAKE ALIPER FR 1-01 18 BRAKE MASTER CV_ FR 1-01 18 CAMISTER 1-03 19 CAM CARIN 1-85 19 CAMISTER 1-03 19 CAMISTER 1-03 19 COMTROL LEVERS 1-03 10 COMTROL LEVERS 1-03 10 COMTROL LEVERS 1-03 10 COMTROL LEVERS 1-03 10 COMTROL LEVERS 1-03 10 COMTROL LEVERS 1-03 10 COMTROL LEVERS 1-03 10 COMTROL
VF750F 83 / </th <th></th> <th></th> <th></th> <th>IFENDER IFENDER IFENDER FROMT SHOCK ABSORBER I-09 FUEL PAUR I-E1 GASKET KIT B I-C11 GASKET KIT BRUW I-C6 HANDLEBAR I-D1 HORN I-D1 HORN I-D1 HORN I-D1 IGNITION COLL I-F6 INSTRUMENTS I-D1 DIL PLER I-B11 DIL PLER I-B11 DIL PAN I-E1 PUAE COMTROL VALVE I-F12 RADIATUR I-B1 PUAE GARASHIFT I-E1 PUAE GONTROL VALVE I-F12 RADIATUR I-F12 RADIATUR I-F12 RADIATUR I-F12 RADIATUR I-F12 RADIATUR I-F12</th>				IFENDER IFENDER IFENDER FROMT SHOCK ABSORBER I-09 FUEL PAUR I-E1 GASKET KIT B I-C11 GASKET KIT BRUW I-C6 HANDLEBAR I-D1 HORN I-D1 HORN I-D1 HORN I-D1 IGNITION COLL I-F6 INSTRUMENTS I-D1 DIL PLER I-B11 DIL PLER I-B11 DIL PAN I-E1 PUAE COMTROL VALVE I-F12 RADIATUR I-B1 PUAE GARASHIFT I-E1 PUAE GONTROL VALVE I-F12 RADIATUR I-F12 RADIATUR I-F12 RADIATUR I-F12 RADIATUR I-F12 RADIATUR I-F12
17 WRENCH, EYE. 22MM 3 4 99006-22000 026822 116 RC150* FRAME NO.:: Фиосо017 ТО Фиоов120	1-F 10			117 GRID NO.
RC150' FRAME NO. EM100006 TO EM103270 RC151' FRAME NO. EM100002 TO EM10C437				1-F 10

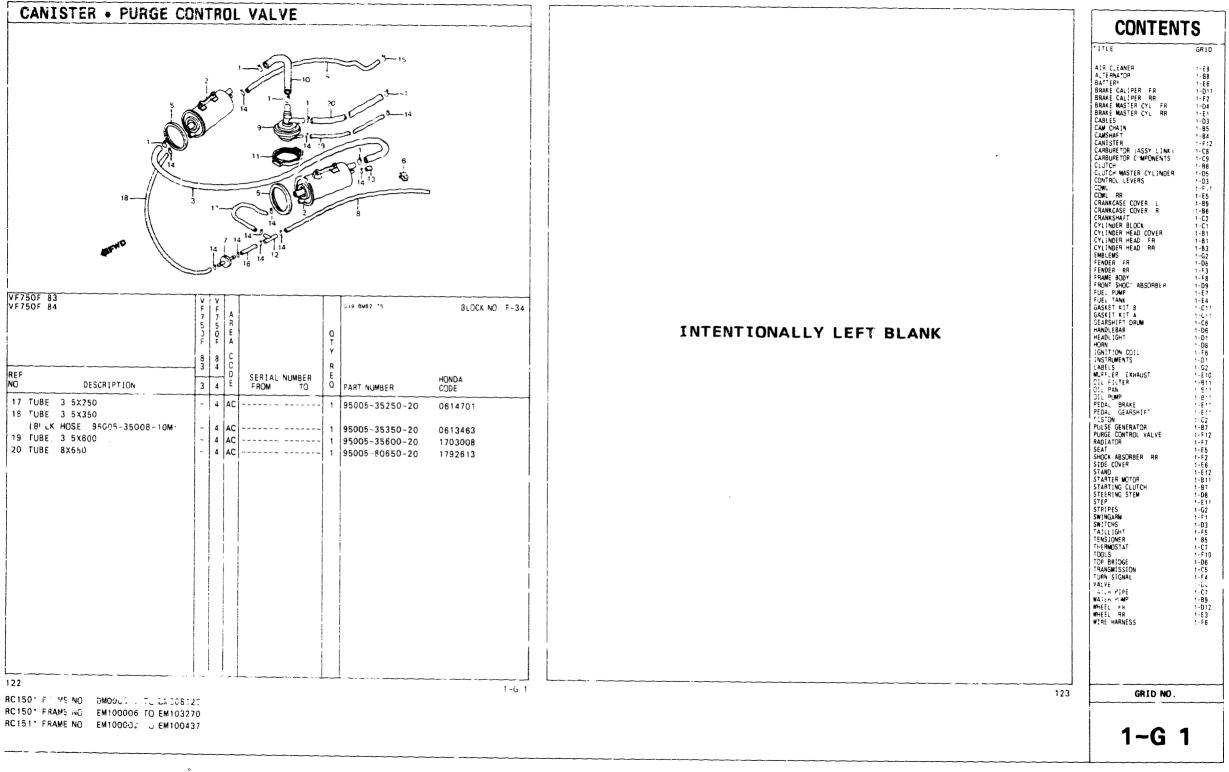


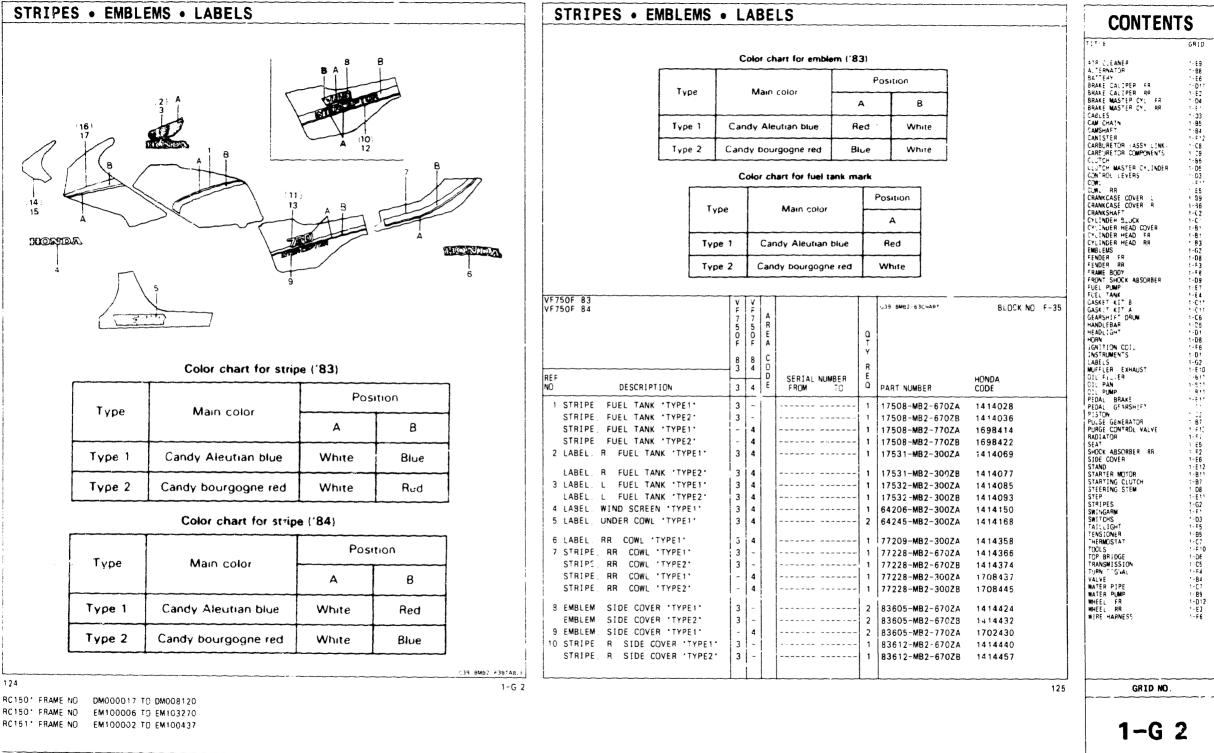
	OF 83 OF 84	V F 7	F 7	A				BLOCK NO F-33	CONTEN	TS
		505	5 0 F	R E A		Q			TITLE	GRI
		8	8	c 0		Y R			AIR CLEANER ALTERNATOR BATTERY	1-E 1-B 1-E
EF 0	DESCRIPTION	3	4	D E	SERIAL NUMBER FROM TO	E Q	PART NUMBER	HONDA CODE	BRAKE CALIPER FR BRAKE CALIPER RR BRAKE MASTER CVL FR	1-D 1-E 1-D
	COWL COMP., FR. *R107CU* (CANDY BOURGOGNE RED) COWL COMP., FR. *PB127CU*	-	4	A	EM1028	00 1	641A0-MB2-000ZB	1708403	BRAKE MASTER CYL RR CABLES CAM CHAIN CAMSHAFT CANISTER	1-E 1-D 1-B 1-B 1-F
	(CANDY ALEUTIAN BLUE) COWL COMP , FR *R107CU*	-	4			- 1	641A0-MB2-010ZA	1815943	CARBURETOR (ASSY LINK) CARBURETOR COMPONENTS CLUTCH CLUTCH MASTER CYLINDER	1-CI 1-CI 1-BI 1-DI
	(CANDY BOURGOGNE RED)	-	4			- 1	641A0-MB2-010ZB	1815950	CONTROL LEVERS CONVL COWL AR	1-D. 1-F 1-E!
	COWL COMP., FR. *PB127CU* (CANDY ALEUTIAN BLUE) COWL COMP., FR. *R107CU*	-	4			- 1	641A0-MB2-4067A	2289171	CRANKCASE COVER L CRANKCASE COVER R CRANKSHAFT CYLINDER BLOCK	1-8 1-6 1-0 1-0
	(CANDY BOURGOGNE RED)	-	4			- 1	641A0-MB2-406ZB	2237378	CYLINDER HEAD COVER CYLINDER HEAD FR	1-B 1-B
6	RUBBER. RR. COWL SEAL	3	4			- 2	64101-MB2-000	1435288	CYLINDER HEAD RR EMBLEMS	1-8 1-6
	CLIP, SCREEN MOULDING	3	4			- 2	64102-MA3-720	1435833	FENDER FR FENDER, RR	1 - DI 1 - F
	MOULDING, WIND SCREEN COWL COMP UNDER 'NH'21PA'	3	4			- 1	64105-MB2-000	1435841	FRAME BODY FRONT SHOCK ABSORBER FUEL PUMP	1-f(1-D) 1-E
	(PEARL SHELL WHITE-A) COWL COMP. UNDER "NH121PA"	3	-			- 1	642A4-MB2-000ZA	1414143	FUEL TANK GASKET KIT B GASKIT KIT A	1-E4 1-C
	(PEARL SHELL WHITE-A)	3	4			- 1	642A4-MB2-010ZA	1539451	GEARSHIFT DRUM HANDLEBAR	1-C 1-D
0	SCREEN, WIND	3	4			- 1	64200-MB2-000	1435874	HEADLIGHT HORN	1 - D 1 - D
	SCREEN, WIND	3	4			- 1	64200-MB2-405	2160356	IGNITION COIL INSTRUMENTS	1-F 1-D
1	RUBBER, SCREEN BASE	3	4			- 1	64201-MB2-000	1435882	LABELS MUFFLER EXHAUST	1-G
2	PIN, SCREEN SETTING	3	4			- 8	64202-KE8-000	1435890	OIL FILTER	1 - E 1 - B
3	GRILL, RADIATOR	3	4			- 1	64241-MB2-000	1430685	OIL PAN OIL PUMP	1 - B 1 - B
	PROTECTOR, RADIATOR	3	4			- 1	64242-MB2-000	1430693	PEDAL BRAKE PEDAL GEARSHIFT PISTON	1-E 1-E 1-C
	RUBBER, PROTECTOR UNDER	3				1.	64242 402 600		PULSE GENERATOR PURGE CONTROL VALVE	1-8 1-F
		3				- 1	64243-MB2-000	1425123	RADIATOR	1-F
	CAP, PIPE END	3	4	1		- 2	84102-MA3-770	1768159	SEAT SHOCK ABSGRBER RR	1-E 1-F
		1					87522-463-930	1435908	SIDE COVER STAND	1-E 1-E
	BOLT, FLANGE, 8X16	1				1'	90112-MA6-700	1435916	STARTER MOTOR STARTING CLUTCH	1-6 1-6
	BOLT, FLANGE, 8X16	1	4			- 1	95700-08018-07	1794411	STEERING STEM	1-[1-[
	SCREW, FAIRING MOUNT	3	4			- 6	90112-MC7-000	1210715	STRIPES	1-1
	BOLT, FLANGE, 6X24	13				- 2	90114-170-000	1706001	SWINGARM SWITCHS	1- 1-
	BOLT, FLANGE, 6X22	-	4			- 2	95700-06022-08	0252288	TAILLIGHT TENSIONER	1-
	BCLT, FLANGE, 6X22	-	4			- 2	95701-06022-08	2129682	THERMOSTAT	1-(
1	BOLT, SOCKET, 6X12	3	4	1		- 2		1718352	TOOLS TOP BRIDGE	1-1 1-1
2	NUT. FLOATING, 4MM	3	4			- 1	90300-MA3-770	1708551	TRANSMISSION TURN SIGNAL	1-1 1-1
	NUT, FLOATING, 4MM	3	4	1		- 1	90305-SA0-000	0994897	VALVE	1-
3	NUT B. PUSH 3MM	3	4	İ		- 8	90313-329-000	0293837	WATER PIPE WATER PUMP	1-(1-
			.		1				WHEEL FR WHEFL RR	1- 1-
	SCREW, SPECIAL, 6X11	3	4			- 2		1457662	WIRE HARNESS	1-1
	NUT. CAP, 8MM	3	4			- 1	90443-379-690	0693051		
	SCREW-WASHER, 4X12	3	4	1		- 1	93894-04012-07	1768577		
	SCREW, TAPPING, 4X12	3	4			- 1	93903-44380	1434646		
28	WASHER, FLAT, 6MM	3	4			- 2	94101-06000	0059071		
		1	1	1	L		1			
								119	GRID NO.	

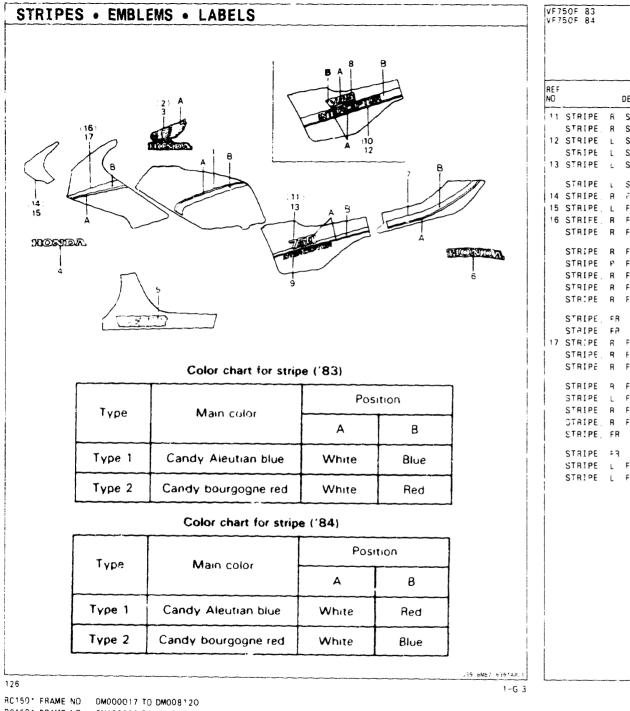
RC150* FRAME NO.: DM000017 TO DM008120 RC150* FRAME NO.: EM100006 TO EM103270 RC151* FRAME NO.: EM100002 TO EM100437



RC151* FRAME NO ... EM100002 TO EM100437







1F 83 2F 84			4		ļ	1	3L_CK NG F-	CONTENTS
	5	õ	R I E I		9			TITLE GR
	8	8						AIR CLEANER :-E ALTERNATOR :-B
DESCRIPTION	3			NUMBER	E	PAPT NUMBER	HONDA JOCE	BATTERY 1-E BRAKE CALIPER FR 1-D BRAKE CALIPER RR 1-E
TRIPE & SIDE COVER 'TYPE1'	+-+	4				83612-MB2-7702A	1702448	BFAKE MASTER CYL FR 1-0 BR, KE MASTER CYL RR 1-E CAB ES 1-D
TRIPE R SIDE COVER 'TYPE2'	-	4				83612-ME2-77028	1762455	CAM CHAIN 1-B
TRIPE L SIDE COVER 'TYPE1'	3	-1			1,	836'3-M82-6702A	414465	CAMSEAFT 1-B CANIS ER 1-F
TRIPE L SIDE COVER 'TYPE2'	3	-	1		1	-83613-MB1-67028	: 14473	CARBUR TOR LASSY LINK 1-C CARBURE TOR COMPONENTS 1-C
TRIPE L SIDE COVER "TYPE1"		4			1	83613 MB2 770ZA	1702463	CLUTCH -B CLUTCH -B CLUTCH No STER CYLINDER 1-D
TRIPE L SIDE COVER 'TYPE2'		4				07212 4020 77 176	1202424	CONTROL L VERS 1-D
TRIPE R FR COWL INNER	3	4				83613-M82-77028 27115-M82-300	1102471 1708452	COWL 1-F COWL RR 1-E
TRIPE, L FR COWL INNER	3	4				8-115-M82-300	1708460	CHANKCASE CLVER L 1-B CRANKCASE CD/ER P 1-B
TRIFE R FR COWL TYPE1	3]				871'7-MB2-570ZA	14:4507	CRANKSHAFT 1-C
TRIPE R FR COWL TYPE2	3	-				87117 V82-670ZB	14-4515	CYLINDER BLOCK 1-C
					ļ '	U	·	CYLINDER HEAD FR 1-B CYLINDER HEAD FR 1-B
TRIPE R FR COWL 'TYPE1'	3	- [1	87117 MB2-671ZA	1666748	EMPLEMS 1-G
TRIPE P FR COWL TYPE2.	3	-			1	87117-MBI-671ZB	0E3358	ENDER RR 1-F
TRIPE, R FR COWL TYPE1	3	-			1	87119-MB2-67CZA	1414523	FRAME BUDY 1-F
TRIPE R FR COWL TYPE1	-	1	A	EM102800	1	87117-MB2-300ZA	1708475	E TUEL PUMP 1-E
TRIPE R FR COWL 'TYPL?'	-	4	A	EM102800	1	87117-MB2 3002B	1708486	1 - E TANK 1-E . GASHET KIT B 1-C . GASHET KIT A 1-C
RIPE FR COWL "TYPE1"	1.	4	1		1	 87117-NB2-310ZA	1729895	LASK_T KIT A 1-C LEARSHTFT DRUM 1-C
TAIPE FA COWL "TYPE2"		4			11	87117-MB2-3102E	1729964	I HANDLEBAR 1-D
TRIPE & FR COWL 'TYPE2'	3	_			1	87117-M82-670ZB	14515	4640116H2 1-D 408N 1-D
TRIPE, R FR COWL "TYPEI"	1	- !			1	87117-M52 671ZA	1668748	IGNITION COL 1-F INSTRUMENTS 1-D
TRIPE R FR COWL 'TYPE2'	3	- 1			1	37117-MB2-671ZB	1653368	_ABE_5 !-G
						1		MUFFLER EXHAUST 1-E
TRIPE R FR COWL TYPET	3				1	87118-MB2-670ZA	1414520	CIL PAN 1 B G.L PUMP 1=E
TRIPE L FR COWL TYPE2*	3	-				87:18-MB2-67CZB	4 453	PELAL BRAKE 1-E
TRIPE R FR COWP TYPE1.	-	4			1	87 7-MB2-30CZA	1708478	PEDAL GEARSHIFT 1-E PISTON 1-C
TRIPE, R FR COWL "TYPE2" TRIPE, FR COWL "TYPE1	1-1	4				87117-MB2-300ZB	1708486	PULSE GENERATOR 1-B PURGE CONTROL VALVE 1-F
TRIPE, FR COWL TYPE1	1	4			† 1	87117-MB2-310ZA	1729896	PADIATOR 1-F
TRIPE FR COWL 'TYPE2"	-	4			1	87117-ME2-31028	1729904	SEAT 1-E SHOCK ABSORBER RR 1-F
TRIPE L FR COWL 'TYPE'		4			1	8/118 MB2-300ZA	1708494	SIDE COVER 1-E
TRIPE L FR COWN TTPE2*		4			1	87118-MB2 300ZB	1708502	STARTER WCTUH 1-B STARTING CLUTCH 1-B
			and a second second second second second second second second second second second second second second second		n men samber (same			STEERING STEM 1-D STEP 1-E STPIPES 1-G SWIVGARM 1-F SWIVGARM 1-F TALLIGHT 1-F TRIGHT 1-F TOUGS 1-F TOP BRIDGE 1-D TRANSMISSION 1-C TORN SIGNAL 1-F VAIVE 1-B WATER PIPE 1-C WATER PIPE 1-C WATER RASS 1-F WHEEL RR 1-E WIPE HARNESS 1-F
					L	L	1	27 GRID NO.

RC150' FRAME NO EM100006 TO EM103270 RC151' FRAME NO EM100002 TO EM100437

126

۱4 15

1-G 3

PART NUMBER	6310		PART NUMB			-	693 -			a-		PART NUME	_				
	GAID	PAUE	PART NUMBER	GRID	PAGE	PART NUMBER	GRID	PAGE	PART NUMBER	GRID		PART NUMBER	GRID	PAGE	PART NUMBER	GRID	PAGE
(₩)			12211 MBU-773	1-B1	3	13224-MB0-305	1-C3	31	14560-MB0-8/1	1-85	11	16051-MB0-671	1-C9	43	16900-371-004	1-E7	87
N949194-0040	1 - F 7	110	12212-MB0-771	1-B3	6	13224-MB0-891	1-C3	31	14560-MB0-872	1-85	11	16052-MB0-671	1-C9	43	16950-MB2-003	1-E4	80
N949197-0180	1-F7	110	12212~MBU+771	1-B1	3	13224-M90-892	1-C3	31	14611-MB0-000	1-B4	8	16053-MB0-671	1-09	43	16950-MB2-013	1-E4	80
N343137-0150	1-+/	110	12212 400 772	1-B3	6	13225-MB0-003	1-03	31	14631-KEB-000	1-84	8	16080-MB0-671	1-C8	40	16952-MB2-000	1-E4	80
			12212-MB0-773	1-B1	3	13225-MB0-891	1-C4	33	14711-MB2-000	1-B4	8	16094-MB2-671	1 – C 8	40	16952~MJ4-870	1-E4	80
(0)			12220 402 010	1-83	ь С	3225-MB0-892	1-C4	33	14721-MB2-000	1-E4	8	16100-MB2-671	1-C8	40	16953-MB2-000	1 - E 4	80
(0)			12220-MB2-010	1-83	6	13226-MB0-003	1-C4	33	14751-MB2-CO3	1-B4	8	16100-MB2-672	1-08	41	16953-MB2-010	1-E4	80
04101-MB2-000		•	12220-MB2-020	1-B3	6	13226-MB0-891	1-C4	33	14761-MB2-003	1-B4	8	16100-MB2-673	1-08	41	16954-MB2-000	1-E9	90
	1-84	8	12220-MB2-030	1-B3	ô	13226-MB0-892	1-C4	33	14771 MB4-000	1-B4	8	16100-MB2-771	1-08	41	16956-MB2-000	1-E7	87
04102-MB2-000 04103-MB2-000	1-84	8	12220-MB2-040	1-B3	6	13227-MBC-003	1-C4	33	14775-422-000	1-B4	8	16100-MB2-881	1-C8	41	16958-MB2-000	1-E7	87
	1-84	õ	12230-MB0-000	1-B1	3	13227-MB0-891	1-C4	33	14776-MB0-770	1-B4	8	16101-MB2-671	1-C8	41	1 5958-MB4-905	1-E4	80
04104-MB2-000	1-B4	8	10000 4000 010	1-83	6	13227-MB0-892	i-C4	33	14781-MB4-000	1-B4	8	16101-MB2-672	1-C8	41	16959-MB: 100	1-E7	87
061A1-MB2-000	1-011	46	12230-MB0-010	1-B1	3	1322B-MB0-003	1-C4	33	15100-MB2-000	1-B11	23	16101-MB2-771	1-C8	41	16961-MB2-000	1-E7	87
061B1-MB2-010	1-011	47		1-83	6	13228-MB0-891	1-C4	33	15131-MB0-000	1-B6	13	16101-MB2-881	1-C8	41	16969-MB1-000	1-E7	87
			12240-MB2-000	1-81	3	13228-MB0-892	1-C4	33	15134-MB0-000	1-B11	23	16102-MB2-571	1 – C 8	41	17210 182-000	1-E9	90
			12251-MB0-003	1-B1	3	13300-MB0-010	1-01	33	15134-MB0-010	1-811	23	16102 -MB2-672	1-C8	41	17210-MB2-880	1-E9	90
(1)				1-83	6	13300-MB0-020	1-C4	33	15136-MB0-003	1-B11	23	16102-MB2-771	1-C8	41	17211-MB2-880	1-E9	90
				1 - C 1 1	46	13300-MB0-030	1-C4	33	15151-MB2-000	1-B11	23	16102-MB2-881	1-C8	41	17212-GJ5-000	1-E9	90
11000-MB2-000	1 – C 1	26	12311-MB0-000	1-B1	2	13300-MB0-040	1-C4	33	15153-MB0-000	1-B11	23	16103-MB2-671	1-C8	41	17215-MB2-000	1-E9	90
11000-MB2-010	1-01	26	12391-MB0-000	1~B1	2	13314-MB0-003	1-C4	33	15153-MB2-000	. 1-B11	23	16103-MB2-672	1-C8	41	17216-MB2-000	1-E9	90
11000-MB2-030	1-C1	26		1-011	46	13314-MB0-013	1-C4	33	15154-425-000	. 1-B11	23	16103-MB2-771	1-C8	41	17218-MB2-000	1-E9	90
11000-MB2-040	1-01	26	12391-MB0-010	1-81	2	13315-MB0-003	1-C4	33	15220-MB0-010	1-B11	23	16103-MB2-881	1-C8	41	17219-MB2-000	1-E9	90
11105-MB2-000	1 - C 1	26		1-011	46	13315-MBO-013	1-C4	33	15410-MB0-003	i 811	23	16104-MB2-671	1-C8	41	17222-MN4-405	1-E9	90
11140-MB0-000	1 - C 1	26	13011-M80-003	1-C2	29	13316-MB0-003.	1-C4	33	15410-MB3-003	1-811	23	16104-M62 272	1-C8	41	17231-MB2-000	1-E9	90
11207-MB0-000	1 - C 1	26	13011-MB0-004	:-C2	29	13316-MB0-013	1-04	33	15410-MJ0-003	1-B11	23	16104-MB2-771	1-C8	41	17232-MB2-000	1-E9	90
11210-MB2-000	1-811	23	13011-MB0-014	1-C2	29	13317-MB0-003	1-C4	33	154:0-MJ0-004	1-811	23	16104-MB2-881	1-C8	41	17245-107-010	1-E6	84
11210-ME2-010	1-B11	23	13021-MB0-003	1-02	29	13317-MB0-013	1-C4	33	15511-MB0-000	1-811	23	16107-MB0-671	1-09	43		1-F11	118
11315-MBC 010	'-B11	23	13021-Md0-004	1-C2	29	13318-MB0-003	1-C4	33	15650-MB2-000	1-86	12	16108-ME5-671	1-C10	44	17251-MB2-000	1-E9	90
	1-C11	47	13021-MB0-014	1-02	29	14111-MB2-020	1-B4	8	15772-500-010	1-F12	121	16111-MB1-771	1-010	44	17254-MB2-000	1-E9	90
1133:182-000	1-86	12	13031-MB0-003	1-02	29	14121-MB2-020	1-B4	8	15772-500-013	1-F12	121	16111-MB2-671	1-010	44	17255-MB2-000	1-E9	90
11394-MB0-000	1-B6	12	13031-MB0-004	1-C2	29	14131-MB2-020	1-B4	8	16010-MB0-671	1-C9	43	16131-MB1-701	1-010	44	17316-611-000	1-B9	19
	1-C11	47	13031-MBC-C14	1-62	29	14141-MB2-020	1-94	8	16010-MB0-871	1-09	43	16131-MB2-671	1-010	44	17356-MB2-000	1-E9	90
11631-MB2-000	!-B8	17	13041-MB0-003	1-C2	29	14321-MB0-000	1-85	10	16010-MB4-621	1-09	43	16131-MB4-621	1-010	44	17358-MB2-000	1-E9	90
11631-MB2-010	1-88	17	13041-MB0-004	1-C3	31	14401-MB0-003	1-85	10	16010-MB4-622	1-C9	43	16131-MB4-671	1-010	44	17359-MB0-000		87
11636 MB0-000	:-88	17	13041-MB0-014	1-03	31	14510-MB0-000	1-B5	10	16010-MB6-681	1-C8	43	16141-MB0-672	1-08	41	17370-419-700	1-E7	
	1-011	47	13051-MB0-003	1-03	3 :	14510-MB0-870	1-B5	:0	16011-MB1-671	1-09	43	16143-MB2-881	1-08	41	17410-MB2-881	1-E9	90
11641-MB2-000	1-88	17	13051-MB0-004	1-03	31	14510-MB0-871	1-B5	10	16013-MB0-671	1-09	43	16151-MB2-671	1-010	44	17411-MB2-880	1-F12	
11642 MB0-000	1-88	17	13051-MB0-014	1-03	31	14510-MB0-872	1-85	10	16015-MB0-671	1-09	43	16151-MB2-771				1-F12	
	1-011	47	13101-MB0-010	1-03	31	14510-MB0-873	1-85	10	16016-MB0-671	1-09	43		1-010	44	17412-MB2-880	1-F12	
11651-MB2-000	1-83	19	13102-MB0-010	1-03	31	14510-MB0-874	1-85	10	16017-MB0-672		43	16165-MB1-771	1-010	44	17413-MB2-880	1-F12	
11661-MB2-000	- B9	13	13103-MB0-010	1-03	3 1	14510-MK3-000	1-85	10	16018-MB0-671	1-08	-	16165-MB2-671	1-010	44	17413-ME9-750	1-F12	
1:663-MB2-000	1 89	19	13104-MB0-01C	1-03	31	14510-MN0-000	1-85	10	16018-MB0-871	1-08	40	16167-MBO-671	1-010	44	17415-MB2-880	1-F12	
11566-MB2-000	1-89	19	13105-MB0-010	1-03	31	14514-MB0-000	1-85	1		1-CB	40	16178-MB0-671	1-C8	41	17416-MB2-880	1-F12	
	1-011	47	13111-GK8-000	1-B7	15	14515-MB0-000		10	16019-MB0-671	1-08	40	16179-MB2-881	1-C8	41	17440-MB2-881	1-F12	
11668-MB2-000	1-B9	19	13111-MB0-000	1-07	31	14515-MB0-000	1-85	10	16022-MB1-771	1-08	40	16180-MB2-881	1-C8	41	17442-MB2-880	1-F12	
12204-MB0-405	1-81	2	13111-122-000	1-87	15		1-85	11	16025 MBC-671	1 - C B	40	16188-MB2-014	1-C8	41	17451-MB2-880	1-F12	
	1-83	6	13201-MB0-010	1-03	31	14520-MB2-000	1-85	11	16026-MB0-671	1-08	40	16188-MB2-671	1-C8	41	175A1-MB2-670ZA	1-E4	80
12209-422-005	! - B4	9	13202-MB0-010			14521-MB0-000	1-85	11	16027-MB4-E21	1-C8	40	16188-MB2-672	1-C8	41	175A1-MB2-670ZB	1-E4	80
12203 422 003	1-011	46	13203-MB0-010	1-03	31	14522-MB0-003	1-B5	11	16028-KR3-671	1-C8	40	16198-MB2-881	1-C8	41	175A1-MB2-770ZA	1-54	80
12210-MB2-000	1-81	40 2	1	1-03	31	14525-MB0-000	1-85	11	16028-MB0-671	+-C8	40	16199-MB4-621	1-08	41	175A1~MB2-770ZB	1-64	80
12210-MB2-010	1-81	ა ა	13204-MB0-010	1-03	31	14525-MB0-010	:-R5	11	16029-MB0-671	1 - C 9	43	16211-MB0-000	1-B1	3	175A1-MB2-880ZA	1-E4	80
12210-MB2-020		3	13204-689-004	1-03	31	14526-MB0-000	1-85	11	16031-MB0-671	1-C8	40		1-B3	6	175A1-MB2-880ZB	1-E4	80
	1-81	3	13205-MB0-010	1-03	31	14530-MB2-000	1-B5	11	16032-MB0-671	! - C 8	40	18212-MB0-770	1-51	3	17508-MB2-670ZA	1-G2	125
12210-MB2-030	1-B!	3	13205-634-010	1-03	31	14533-MB0-000	1-B5	11	16035-MB2-671	1-08	40		1-83	6	17508-MB2-670ZB	1-62	125
12210-MB2-040	1-81	£ _	13206-MB0-010	1-03	3 !	14540-MB2-000	:-B5	11	16037-MB0-67	1-C9	43	16219-MB0-770	1 – B 1	3	17508-MB2-770ZA	1-G2	125
12210 -MB2-050	1 - B 1	3	13207-MB0-010	•-03	31	14541-MBu-000	1-B5	; 1	16037-MB4-671	!-C9	43		1-B3	6	17508-MB2-770ZB	1-62	125
12210-MB2-305	1-B1	3	13208-MB0-010	1-03	31	14550-MB0-000	1 B5	11	16042-MB1 771	1 ~ C 8	40	16700-MB1-015	1 – E 7	87	17516-MB2-000	1-E4	80
12211-MBO-771	1-B1	3	13209-MB0-010	1.03	31	14550-MLC 870	1-B5	11	16046-MA6-003	1-09	43	16700-MB1-025	1-E7	87	17531-MB2-300ZA	1-G2	125
	1-B3	6	13210-MB0-010	1-63	31	14550-MB0-871	1-B5	11	16047-MB0-671	1-C8	40	16711-605-300	1-E7	87	17531-MB2-300ZB	1-G2	125
12211-MB0-772	1-81	3	13213-422-004	1-03	31	14560-MB0-000	1-85	11	:6047-MB0-771	1-C8	40	16712-MB1-000	1-E7	87	17532-MB2-300ZA	1-G2	125
	1-83	6	13224-MB0-003	1-63	31	14560-MB0-870	1-B5	11	6050-MB0-671	1-C9	43	16715-MB1-700	1-E7	87	17532-MB2-300ZB	1-G2	
						1						1.0.00		Ų,	1	1 0 4	140

GRID

1-H 1

			PART NUM	BER II	NDE)	(PART NUME	RER IN	VDF)	(
PART NUMBER	GRID	PAGE	PART NUMBER	GRID	PAGE	PART NUMBER	GRID	PAGE	PART NUMBER	GRID	PAGE	PART NUMBER	GRID	PAGE	PART NUMBER	GRID	PAGE
17551-MB2-000	1-E9	90	19040-611-003	1-F7	110	22116-MB0-000	1-B6	13	24302-MB6-000	1-C6	36	31120-MB2-691	1-88	17	33701-MB2-672	1-F5	106
17552-MB2-000	1- £9	91	19041-611-003	1-77	110	22120-MB2-003	1-B6	13	24305-MB2-000	1-C6	36	31130-MB0-000	1-88	17	33703-MB2-671	1-F5	106
17554-MB0-000	1-01	26	19045-MB0-003	1-F7	110	22131-MB0-770	1-86	13	24305-MB6-000	1-C6	36	31130-MB4-000	i - 88	17	33708-MB2-671	1 - F 5	106
	1-E9	91	19045-MB0-013	1 - F 7	110	22141-MB0-770	1-B6	13	24320-MB0-000	1-C6	36	31200-MB2-008	1-811	22	33709-MB2-003	1-F5	106
17611-028-000	1-F11	118	19050-MB2-003	1-F7	110	22151-MB0-770	1-B6	13	24321-MB0-000	1-C6	36	31201-KG7-000	1-B11	22	33720-MB2-003	1-F5	106
17613-MA5-770 17613-MA5-771	1-E4 1-E4	81 81	19051-KA4-000	1-F7	110	22201-MB0-003	1-B6	13	24420-MB0-000	1-C6	36	31201-MA6-000	1-B11	22	33721-MB2-003	1-F5	106
17613-425-730	1 E 4	81	19051MB2-000 19052MB0-000	1-F7	110	22321-283-000	1-B6	13	24430-MB0-000	1-C6	37	31204-MA6-000	1-811	22	33722-MB1-003	1 - F 5	106
17620-MB2-000	1 E 4	31	19053-MB2-000	1 - F 7 1 - F 7	110	22351 MB0-771 22351-MB2-000	1-B6	13	24432-413-000	1-C6	37	31205-MB0-000	1-811	22	33722-MB1-013	1-F5	106
17620-MB2-013	1-E4	81	19101-MB2-000	1-F7	111	22352-MB0-770	:-B6 1-B6	13 13	24434-MB0-000	1-C6	37	31206-KG7-000	1-B11	22	33725-MB2-003	1-F5	106
17620-MB2-023	1-E4	81	19102-463-000	1-F7	111	22366-MB0-000	1-B6	13	24435-MB0-000 24436-MB0-000	1-C6 1-C6	37 37	31206-MA6-000 31207-179-711	1-B11	22	3372/-ME4-671	1-F5	106
17620-M82-881	1 . E.4	81	19103-463-000	1-F1	98	22425-MB0-772	1-B6	13	24430-MB0-000	1-06	37	31500-MB1-671	1-B11	22	33729-MB1-003	1-F5	106
17724-102-700	1 - E 9	91		1. F7	111	22441-MB2-003	1-B6	13	24641-MB0-000	1-C6	37	31500-MB1-672	1-E6 1-26	84 84	33741-MB2-671 33741-MC7-611	1-F7 1-F3	111
17908-M82-000	1-D6	61	19104-MB0-700	1-57	111	22850-M82-000	1-86	13	24641-MB0-010	1-C6	37	31521-MB0-000	1-E6	84	33741-MC7-612	1-F3	102
17908-MB2-010	1-D6	61	19107-MB0-000	1-F7	111	22860-MB2-003	1-B9	19	24651-MB0-000	1-C6	37	31600-MB0-008	1-E7	87	33742-MB2-671	1-F5	102
17910-MB2-000	1-D3	54	19107-MB2-000	1-F7	111	22863-MB0-003	1-B9	19	24652-259-000	1-C6	37	31700-124-003	1-F6	108	33742-MB2-672	1-F5	106
17910-MB2-010	1-D3	54	19107-MB2-010	1-F7	111	22864-MB0-003	1-B9	19	24700-MB2-000	1-E11	94	31700-124-008	1-F6	108	33752-MB2-670	1-F7	111
17910-MB2-020	1 D3	54	19110-MB2-000	1 - F 7	111	22865-MB0-003	1-B9	19	24705-KE8-000	1-E11	94	32100-MB2-000	1-F6	108	33753-MB2-670	1-F7	111
17920-MB2-000	1-D3	54	19111-MB2-COO	1-F7	111	22880-MB2-671	1-D5	58	24710-MB2-000	1-E11	94	32100-MB2-700	1-F6	109	34616-568-671	1-F5	106
17929-MB2 770	1-D3	54	19115-MB2-000	!-F7	111	22880-MB2-672	1D5	58	24720-MB2-000	1-E11	94	32126-463-770	1-F6	109	34901-MC7-601	1-D1	50
17920-MB2-771	1-D3	54	191:6-MB2-000	1-F7	111	22880-MB2-673	1-D5	58	24724-422-000	1-E11	94	32127-MB0-701	1-F6	109	34902-500-003	-F5	107
17920-MB2-772	1-D3	54	19117-MB2-000	1-F7	111	22884-MB0-006	1-D5	58	28101-MB0-000	1-B7	15	32161-393-003	1 - F 6	109	34905-268-671	- F 4	104
17950 MB2-000 17950 MB2-700	1-D3	54	19118-MB2-000	1-F7	111	22885-MB0-006	1-D5	58	28110-MB0-000	1-87	15	32161-404-000	1-D3	54	34905-425-671	1-F4	104
17962 KE8-000	1 D3 1-D3	54 54	19119-MB2-000	1-F6	108	22886-MB0-305	1-D5	58	28110-MB0-010	1-B7	15	32401-MB2-000	1-E6	84	34906-MG9-771	1-F5	107
17962 - KE8-003	1-03	54	19125-MB2-000 19126-MB2-000	1-F8 1-F7	113	22900-MB2-000	1-D5	58	28115-MB2-000	1-87	15	32402-MB2-000	1-E6	84	34906-341-671	1-F5	107
17962-KE8-700	1.03	54	19127-MB2-000	1-F8	113	23103-MB2-000 23211-MB2-000	1-B6	13	28120-MB2-000	1-B7	15	32411-MB2-000	1-E6	84	34908-MB0-003	1-D1	51
17962 KE8-701	1 D3	54	19130-MB2-000	1-F7	111	23212-MB0-000	1-C5 1-C5	34 34	28125-516-030	1-B7	15	32411-230-000	1-E6	84	34908-272-000	1-F5	107
17962-MB2-000	1-D3	54	19200-MB2-000	1-89	19	23212-MB0-010	1-05	34	28126-415-000	1-87	15	32411-253-000	1-E6	84	34909-505-003	1-55	107
18231 MB0-000	' E 10	92	19200-MB2-010	1-B9	19	23220-MB2-000	1-05	34				32412-443-900 32601-MB2-000	1-E6	84	134909-505-610	1-F5	107
18291-216-000	1-011	46	19205-MF5-000	1-F7	111	23220-MB2-020	1-C5	34	(3)			32802-MB2-000	1-E6 1-F6	84 109	1-5010-MB2-000	1-D6	6
	1 - E 1 O	92	19221-MB2-000	1-B9	19	23220-WB6-680	1-05	34	(3)			32922-MB2-000	1-B9	19	35010-MB2-010 35010-MB2-020	1-D6 1-D6	61
18300 -MB2-003	1 E10	92	19226-MB2-000	1-B9	19	23421-M92-000	1-05	34	30300-MB0-154	1-B7	15	33100-MB2-671	1-D1	50	35010-MB2-020	1-D6	61
18316-MB2 003	· E10	92	19300-MB0-003	1-C7	38	23421-MBE-000	1-C5	34	30300-MB0-174	1-B7	15	33102-692-671	1-D1	50	35010-MB2-700	1-06	61
18330-MB2-571	1 E 10	92	19311-MB2-000	1-C7	38	23422-MB2-000	1-05	34	30301-MB0-000	1-B6	12	33112-MM9-013	1-D1	50	35010-MB2-880	1-D6	61
18330-MB2-672	-E1C	32	19311-MB2-010	1-C7	38	23431-MB2-000	1-C5	34	30301-MB4-010	1-B7	15	33120-MB0-771	1-D1	50	35100-MB2-007	1-D6	61
18370-MB2-003	1 - E 10	92	19315-MB2-000	1-C7	38	23441-MB2-000	·-C5	34	30310-MB0-154	1-B7	15	33136-MB2-000	1-D1	50	35100-MB2-701	1-D6	61
18373-MB4-003	' E 10	92	19502-MB2-000	1-C7	38	23441-MB6-000	1-05	34	30320-MB0-154	1-B7	15	33143-692-672	1-D1	50	35101-MB2-007	1-D6	61
18373-ML8-003 18374-M84-003	1 E10 1-E10	92	19503-MB1-870	1-F7	111	23451-MB2-000	1-C5	34	30400-MB0-005	1 - F 3	102	33144-692-671	1-D1	50	35101-MB2-701	1-D6	61
18374-ML8-003	1-610	92 92	19504-MB0-000	1-C7	38	23462-MB2-010	1-05	34	30400-MB1-701	1-F3	102	33145-657-671	1-D1	50	35121-KW3-771	1-D6	61
18375 - MB2-003	1 E10	92 92	19506-KA4-000 19507-MB0-0CJ	1-07	38	23471-MB2-000	1-05	35	30410-MB2-004	1-F3	102	33153-MB2-671	1-D1	50	35121 MA6-811	1-D6	61
13377 MB2-003	1 E 10	92	19503-MB0-000	1-C7 1-C7	38 38	23472MB2-000 23481MB2-000	1-05	35	30410-MB2-005	1-F3	102	33154-MB2-671	1-D1	50	35122-KW3-771	1-D6	61
18391 110-000	£ 0	92	19509-MB0-000	1-C7	38	23481-MB2-000	1-05	35	30501-428-003	1-F6	108	33180-MC5-003	1-D1	50	35122-MA6-811	1-D6	61
18392 449-000	1.2.5	92	19510-MB2-000	1-F7	111	23491-MB2-000	1-C5 1-C5	35 35	30502-428-003	1-F6	108	33400-MB2-671	1-F4	104	35130-MB2-671	1-D3	54
18420 MB2 003	1 210	92	19511 MB2-000	1 F7	111	23492 -MB2-000	1-05	35	30503-428-003 30510-MB2-701	1-Fö 1-F6	108 108	33401-MB2-003 33405-MB2-671	1-F4	104	35130-MB2-770	1-D3	54
1842 MB0-000	1 510	92	19512-MB2-000	1 - F 7	111	23501-MB2-000	1-05	35	30515-MB2-000	1-F6	108	33406-MB2-671	1-F4 1-F4	104 104	35130-MB2-900 35130-MB2-901	1-D3 1-D3	54
'3422 MB0 000	1 810	92	19513-MB2-003	1 – F 7	111	23801-438-000	1-05	35	30515-MB2-010	1-F6	108	33407-MB2-003	1-F4	104	35200-MB2-671	1-D3	54 54
18430 MB2 671	1 é 10	92	19514-ME9-000	1-07	38	23820-438-003	'-C5	35	30516-MB2-000	1-F6	108	33450-MB2-671	1-F4	104	35200-MB2-771	1-D3	55
18430 MB2 612	1 510	92	19520-MB2-000	1 C7	38	23821-MB2-000	1-05	35	30516-MB2-010	1-F6	108	33455-MB2-671	1~F4	104	35200-MB2-772	1-03	55
19010-MB2-003	1 F.7		13524 MB0-000	1-C7	38	23901-567-319	1-C5	35	30731 MB2-000	1-F6	108	33518-MB2-003	1-F4	104	35211-443-760	1-86	12
19012 PAG 003	1 87	۰۰ò	19526-MB2-000	• C7	38	24211-MB0-870	1 · C 6	36	30732-MB2-000	1 - F 6	108	33518-SA2-003	1-F5	106	35330-MB0-003	1-D5	58
19013-415 004	• F.7	••0	19530-MB2-000	1 C7	38	24211-MB2-000	1-06	36	30/33-MB2-153	1-F6	108	33600-MB2-671	1-F4	104	35340-MA5-671	1-D4	56
(*9015 MB2-003	• F 7	1.0	19531 MB2-000	1 - C 7	38	24212-MB2-000	1 - C 6	36	30734-MB2-153	1-F6	108	33601-MB2-003	1-F4	104	35350-MB2-000	1-E11	
19016 MB2 003		10	19536 MB2-000	1 C7	38	24213-MB2-000	1-06	36	31100-MB2-004	1-88	17	33605-MB2-003	1-F4	104	35357-MB2-000	1-E11	
19025 KE8 000	67	110				24213-MB6-000	1-06	36	31100-MB2-691	1-88	17	33650-MB2-671	1-F4	104	35500-MB9-004	1-C1	26
19025-M82-003 19030-M82-003	• -F7	· 0				24261-MB2-000	1-06	36	31110-MB2-004	1-B8	17	33655-MB2-003	1-F4	104	35500-MJ0-004	1-C1	26
19032-MB2-003	1 F7 1-F7	11) 11((2)			24300-MB2-000	1-06	36	31110-MB2-690	1-B8	17	33691-MB2-003	1-F4	104	35500-MJ4-004	1-C1	26
19035 - MB2 - 003	1 E7	110	22130-MB2-003	1.04		24300-MB6-000	1-06	36	31120-MB2-004	1-B8	17	33701-MB2-670	1-F5	106	35500-MJ4-014	1-C 1	26
			124 JU-WDZ-UU3	1 B6	13	24302-MB2-300	1-06	36	31120-MB2-690	1-68	17	33701-MB2-671	1-F5	106	35550-MB2-670	1-F3	102
- 3.2								· • :									.3.

GRID 1-H 2

PART NUMBER 35550-MB2-771 35550-MB2-772 35610-MB2-003 35753-MB2-000	GRID 1-F3	PAGE	PART NUMBER	0010								PART NUMB			•		, i
35550-MB2-772 35610-MB2-003 35753-MB2-000				GRID	PAGE	PART NUMBER	GRID	PAGE	PART NUMBER	GRID	PAGE	PART NUMBER	GRID		PART NUMBER	GRID	PAGE
35610-MB2-003 35753-MB2-000		102	42311-MB2-000	1-E3	78	44650-MB2-770	1-012	72	45513-MB4-671	1-D4	56	50541-MB0-000	1-E12	97	51444-MB1-771	1-09	67
35753-MB2-000	1-F3	102	42313-422-000	1-E3	78	44680-410-000	1 D12	72		1-D5	58	50548-356-700	1-E12	57	51445-MC7-003	1-D9	67
	1-88	17	42604-438-710	1-E3	78	44710-MB2-671	1-D12	72	45517-MB0-006	1-D4	57	50549-356-700	1-E12	97	51447-463-003	1-09	67
	1-88	17	42605-393-000	1-E3	78	44710-M62-672	1-D12	72		1-05	58	50574-MB0-000	1-E12	97	51448-MB1-771	1-D3	67
35753-MB2-010	1-B8	17	42610-MB2-670	1-E3	78	44800-MB2-672	1-D12	72	45518-MB4-671	1-D4	57	50%10-MB2-000	1-E11	95	51450-ME5-003	1-D9	67
35850-MB0-007	1 - E 6	84	42620-422-010	1-E3	78	44830-MB2-000	1-D2	52		1-D5	58	50617-MB2-000	1-E11	95	51454-MB2-671	1-09	67
35852-MB0-007	1-66	84	42650-MB2-670	1-E3	78	44830-MG9-000	1-D2	52	45520-MA5-671	1-D4	57	50618-KE8-000	1-E11	95	51456-MB2-003	1-09	67
35856-M80-007 35857-M82-000	1 E 6	84	42650-MB2-770	1-E3	78	44830-MJ1-000	1-D2	52		1-D5	58	50620-MB2-000	1-E11	95	5:456-469-013	1-F2	100
	1-F8 1-F12	113	42704-MB0-000	1-012	72	44831-KJ9-000	!-D2	52	45520-MA5-672	1-D4	57	50630-MB2-000	1-E11	95	51458-MG5-611	1-D9	67
36010-634-671 36100-MB1-701	1-67	121 87	42705-MB0-000	1-E3	78 72	44831-371-000	1-D2	52	15520 200 000	1-05	58	50630-MB2-010	1-E11	95	51490-MB9-781	1-D9	67
36101-MB1-000	1-E7	87	42705-MBU-000	1-D12 1-E3	78	44831-3/1-010 44832-MA3-000	1-D2	52 70	45520-300-000	1-E1	74	50630-MB2-305	1-E11	95	51490-MB9-782	1-09	67
36130-MC7-003	1-E7	87	42706-MB0-000	1-E3	72	44832-MA3-000 45100-MB2-007	1-D11 1-D11	70	45521-MJ6-006	1-E1	74	50631-MB2-000	1-E11	95	51490-MG2-305	1-D9	67
37100-MB2-671	1-D1	51	42700-1100-000	1-E3	78	45100-MB2-007	1-D11	70	45521-300-010 45522-422-000	1-E1	74 57	50631-MB2-010	1-E11	95	51490-463-305	1-D9	67
37100-MB2-771	1-D1	51	42710-MB2-671	1-E3	78	45101-MB9-781	1-D11	70	43522-422-000	1-D4 1-D5	57	50632-MB2 000 50632-MB2-305	1-E11 1-E11	95 95	51496-MC7-670	1-D9	67
37100-MB2-772	'-D1	51	42710-MB2-672	1-E3	78	45105-MB1-701	1-D11	70	45530-MA5-671	1-D4	58	50635-MB2-000	1-E11	95	51500-MB2-672 51510-MB2-671	1-D9	67 67
37200-MB2-671	1-01	51	42753-425-003	1-D12	72	45105-MB1-702	1-D11	70	45540-MB4-671	1-D4	56	50636-MB2-000	1-E11	95	51510-MB2-003	1-D9	67
37200-MB2-771	1-D1	51	42/03 425 005	1-E3	78	45105-MJ1-672	1-D11	70	45540-1064-671	1-04	50	50636-MB2-305	1-E11	95 95	51521-MB2-013	1-D9 1-D9	67
37204-MB2-008	1-D1	51	42733-425-004	1-D12	72	45105-MJ1-673	1-D11	70		1-D4	58	50639-MB2-000	1-E11	95	51530-ME7-671	1-09	67
37244-MB2-008	1-D1	51		1-E3	78	45108-MA3-006	1-D11	70		1-D5	59	50640-MB2-000	1-E11	95	51532-MB2-300	1-09	67
37250-MB2-00B	1-D1	51	43100-MB2-007	1-E2	76	45109-MA7-006	1-D11	70	46182-500-013	1-E1	74	50040 MD2 000	1-E12	96	51536-MB2-000	1-D11	
37250-ME2-701	1-D1	51	43100-MB2-008	1-E2	76	45110-MB2-006	1-D11	70	46500-MB2-000	1-E11	94	50640-MB2-010	1-E12	96	51540-MB2-003	1-D9	67
37300-MB2-008	1 - D 1	51	43101-MB2-006	1-E2	76	45111-MA3-006	1-D11	70	46500 -MB2-010	1-E11	94	50640-MB2-305	1-E12	96	51634-410-003	1-D9	67
37300-MB2-701	1-D1	51	43105-MB4-007	1-E2	76		1-E2	77	46502-MB2-000	1-E11	94	50641-MB2-000	1-E12	96	52102-MA6-000	1-F1	98
37400-MB2-008	1 - D 1	51	43105-MB4-008	1 - E 2	76	45112-445-631	1-D11	71	46503-371-000	1-E1	74	50641-MB2-010	1-E12	96	52102-MB2-000	1-F1	98
37400-MB2-701	1 - D 1	51	43107-MA3-006	1-E2	76	45113-MB7-610	1-D11	71	46504-MB2-006	1-E1	74	50645-MB2-000	1-E12	96	52105-MB2-000	1-F1	98
37400-MB2-770	1-D1	51	43107-MA7-006	1~D11	70	45124-MB2-003	1-D4	56	46514-MB2-000	1-E11	94	50712-MB2-000	1-E12	96	52106-MB2-000	1-F1	98
37400-MB2-771	1 - D 1	51	43108-M89-781	1-E2	76	45124-MB2-013	1-D4	56				51400-MB2-671	1-D9	66	52110-MB2-000	1-F1	98
37612-MB2-671	1-D1	51	43109-MA3-006	1-E2	76	45125-MB2-003	1-D4	56				51400-MB2-672	1-D9	66	52110-MB2-010	1-F1	98
37612-MB2-771	1 – D 1	51	43110-MB2-005	1 – E 2	76	45125-MB2-013	1-D4	56	(5)			51401-MB2-671	1-D9	66	52110 MB2-700	1-F1	98
37617-MB2-671	1 - D 1	51	43112-445-631	1 - E 2	76	45126-MB2-003	1-D4	56				51402-MB2-671	1-D9	66	52115-MB2-000	1-E2	77
37618-MB2-008	! -D !	51	43209-MA3-006	1-E2	76	45126-MB2-013	1-D4	56	50100-MB2-670ZA	1-F8	113	51403-MB2-003	1-D9	66	52136-MA2-000	1-F1	98
37620-MB2-671	1 -D2	52	43310-M82-003	1 - E 1	74	45127-MA1-003	1-D4	56	50100-MB2-770ZA	1-F8	113	51403-ME5-003	;-D9	66	52170-MB2-000	1-F1	98
37750-PC1-004	• -C ;	38	43310-MB2-013	1 - E 1	74	45128-ME2-003	1-D12	72	50100-MB2-771ZA	1-F8	113	51404-MA6-003	1-D9	66	52170-MB2-010	1 - F 1	98
37760-MC7-003	1 - F 7	111	43351-MB2-000	1-E3	79	45131-MA3-006	1-D11	71	50200-MB2-000	1-FE	113	51405-MA6-003	1-D9	66	52171-MB2-000	1 – F 1	98
37800-MB2-C08	1-E4	81	43352-568-003	1-89	19		1-E2	77	50208-MB2-000	1-F8	113	51405-MC7-003	1-D9	66	52400-MB2-003	1-F2	100
37800-MB2-018	1-E4	81		1-C7	38	45133-MA3-006	1-D11	71	50209-MB2-000	1 - 78	113	51406-WB1-771	1-D9	66	52400-MB2-771	1-F2	100
38102-M52-000	1-D8	64		1-011	70		1-E2	77	50210-MB2-000ZA	1F8	113	51410-MB2-671	1-D9	66	5240F-MA1-731	1-F2	100
38110-MB2-004	1-D8	64		1-E2	76	45133-166-016	1-D11	71	50210-MB2-010ZA	1-F8	113	51411-ME5-003.	1-D9	66	52425-169-003	1-F2	100
38200-MB2-000	1-D6	61	43353-461-771	1-89	19		1-E2	77	50226-MB2-000	1-F8	113	51412-463-003	1-D9	66	52432-MB2-003.	1-F2	100
38210-M82-000 33301-M80-004	1-DF	61		1-07	30	45200-MB2-007	1-D11	71	50228-MB0-000	1-C7	39	51412-463-305	i - D9	66	52432-MB2-701	1-F2	100
38301-MF8-771	1 E7 1-E7	67 87		1-D11	70	45200-MB2-008	1-D11	71		1-F7	111	51414-463-003	1-D9	66	52452-MA1-731	1-F2	100
38306 KJ3-740	1-67	87	43431-MB2-000	1-E2	76	45201-MB4-006	1-D11	71	50238-MB2-000	1-E6	84	51415-MB9-781	1-D9	66	52453-MB2-003	1-F2	100
38306 292-000	1-69	88	43431-MB2-000 43434-MA5-640	1-E2	76	45209-MA7-006	1-D11	71	50320-MB2-000	1-E6	84	51415-463-003	1-D9	66	52462-MB2-000	1-F2	100
SUSCE AND DOD	L 3	00	43435-MC7-000	1-E2 1-E2	76 76	45210-445-632 45215-MA2-006	1-D11	71	50324-MB2-000	1-E6	84	51417-ME1-671	1-D9	66	57462-MB2-700	1-F2	100
			43500-MB2-672	1-E1			1-E2	1	50325-MB2-000	1-E8	88	51418-ME1-671	1-D9	66	52463-MB2-000	1-F2	100
(4)			43503-MB2-006	1-E1	74 74	45215-MA3-G06 45217-MA3-006	1-D11	71	50325-MB2-770	1-E8	88	51421-MB2-003	1-D9	66	52463-MB2-700	1-F2	100
			43504-MB2-006	1-E1	74	40217-MA3-000	1-D11 1-E2	77	50325-MB2-771	1-E8	88	51423-MB1-771	1-D9	67	52463-MC7-0C3	1-F2	100
405A3 MB2-670	1 F 1	98		1~E1	74	45251-MB0-700	1-E2 1-D12	72	50327-MB2-000	1-E6	84	51432-MB2-003	1-D9	67	52463-MC7-013	1F2	100
405B3-MB2-670	1 F.1		43511-443-761	1-E1	74	45319-634-003	1-612	81	50329-MB2-000 50330-MB2-000	1-E6	84	51432-MB7-611	1-D9	67	52464-MB2-000	1-F2	100
40510-MB2-000	1 6 1	98	43512-438-026	1 E1	74	45351-MB0-700	1-D12	72	50356-MB2-000	1-E8 1-F8	88	51433-MB1-771	1D9	67	52464 MB2-700	1-F2	
40510-MB2 010	1 - F 1	98	43514-445-771	1 - E 1	74	45451-473-000	1-D8	65	50361-MB2-000	1-F8	113 113	51434-MC7-003 51435-MC7-003	1-D9	67	52466-MB2-000	1-F2	
40510-MB2-020	1 61	98	43520-MB2-305	1-E1	74	45500-MB4-671	1 D4	56	50362~MB0-000	1-+8 1-F8	113	51435-ML7-013	1-D9 1-D9	67 67	52470-MB2-000 52470-MB2-700	1-F2	
40512-MB2 000	: =:	98	43530 -MB2 -006	E I	74	45500-MB4-672	1 D4	56	50362-MB2-000	1-F8	114	51437-ME5-003	1-D9 1-D9	67 67	52-172-MC7-003	1-F2 1-F2	
40514-310-000	1 - F 1	98	44301-MG5-670	1-D12	72	45500-MB4-673	1 D4	56	50500-MB2-003	1-E12		51437-ME5-003					
40543-MB2-000	1-E3	78	44311-410-000	1-D12	72	45504-410-003	1-D4	56	50522-MB2-000	1-E12		51430-MB9-781	1-D9 1-D9	67 67	52477-MC7-013 52480-MB2-000	1-F2	
41200-438-000	1 - E 3	78	44311-425-870	1-D12	72		1-D4	58	50526-MB2-000	1-E12		51440-MB2-003	1-D9 1-D9	67 67	52480-MB2-000	1-F2 1-F2	
41241-422-000	1 - E 3	78	44620-ME5-000	1-D12	72	45512-MA6-006	1-D4	56	50540-MB2-000	1-E12		51441-MC7-003	1-D9	67	52480-MB2-700	1-F2	
42301-MB2-000	1-E2	78	44650-MB2 670	1-D12	72		1-D5	58	50540-MB2-020	1-E12		51442-MC7-003	1-D9	67	52611-MB2-003	1-F2	
3:													, - 03		102011 mbz-003	. I=F X	

GRID

1-H 3

			PART NUMBE	ERIN	IDE)	(PART NUME	BER IN	NDEX	{]
PART NUMBER	GRID		PART NUMBER	GRID	PAGE	PART NUMBER	GRID	PAGE	PART NUMBER	GRID	PAGE	PART NUMBER	GRID		PART NUMBER	GRID	PAGE
52612-MA2-003	1-F2	101	. 1102-MA3-720	1-F11	119	836A0-MP2-670ZB	1-E6	85	88110-MB2-003	1-D3	55	90100-MB2-000	1-F9	114	90145-MG5-670	1-D4	57
53100-MB2-307	1-29	61	64105-MB2-000	1-F11	119	836A0-MB2-770ZA	1-E6	85	88110-MB2-671	1-D3	55	90101-GG2-008	1-D2	52	90145-VM0-000	1-D4	57
53100-MB2-671	1-06	61	64120-MB2-610	1-D2	52	836A0-MB2-770ZB	1-E6	85	88114-MB2-003	1-D3	55	90101-MB2-000	1-FS	114	1	1-D5	59
53100-MB2-770	1-D6	61	64121-MB2-000	1-D2	52	8360/5-MB2-670ZA	1-G2	125	88120-MB2-003 .	1-D3	55	90102-MB2-000	1-E4	81		1-E1	75
53104-MB2-670	1-D6	61	642A4-MB2-000ZA	1-F11	119	83605-MB2-670ZB	1-G2	125	88120-MB2-671.	1-D3	55	90102-MB2-505	1 E4	81	90145-961-010	1-D4	57
53104-MB2-671	1-06	61	642A4-M82-010ZA	1-F11	119	836/35-MB2-770ZA	1-G2	125	89010-MB2-000	1-F10	116	90103-MB2-000	1-F9	114		1-D5	59
53134-MG5-671	1-D9	67	64200-MB2-000	1-F11	119	83#12-MB2-670ZA	1-G2	125	89010-MB2-010	1-F10	116	90104-MB2-000	1-F9	114		1-É1	75
53135-MG5-671 53137-MB2-003	1-D9	67	64200-MB2-405 64201-MB2-000	1-F11	119	83/512-MB2-670ZB	1-G2	:25	89010-MB2-730	1-F10	116	90104-MJ1-000	1-D6	61	90151-MB2-000	1-D6	61
53139-MG5-671	1-D9 1-D9	67 67	64202-KE8-000	1-F11 1-F11	119 119	83612-MB2-770ZA	1-G3	127	89101-300-010	1-F10	116	90105-MA6-000	1-D6	61	9C152-MB0-000	1-D8	64
53141-300-010	1-03	55	64202-NE8-000	1-62	125	83612-MB2-770ZB 13613-MB2-670ZA	1-G3 1-G3	127 127	89103-371-000 89216-MB2-000	1-F10	116 116	90105-MB0-000 90105-MB0-010	1-E3	79	90152-MB2-000	1-E12	1
53150-MB2-307	1-D6	61	64241-MB2-000	1-F11	119	83613-MB2-670ZB	1-G3	127	89221-MB0-000	1-F10 1-F10	116	90105-MB2-000	1-E3 1-F9	79 114	90153-MB0-000 90158-MB1-000	1-D10 1-E10	-
53150-MB2-671	1-D6	61	64242-M82-000	1-F11	119	83613-MB2-770ZA	1-63	127	89221-429-000	1-F10	116	90105-MC7-610	1-D6	61	90162-692-003	1-E10	50
53150-MB2-770	1-D6	61	64243-MB2-000	1-F11	119	83613-MB2-770ZB	1-G3	127	89222-371-000	1-F10	116	90105-ME2-000	1-D12	72	90162-692-013	1-D1	5
53165-390-780	1-D3	55	64245-MB2-300ZA	1-G2	125	83618-323-000	1-E6	85	89227-461-000	1-F10		90106-MB0-000	1-F9	114	90166-MB2-000	1-D6	61
53166-390-780	1-D3	55				83642-171-000	1-E5	83				90106-MB2-000	1-F9	114	90167-SA0-930	1-F5	107
53'75-KE8-006	1-D4	57				83542-426-000	1-E5	83				90106-MF2-010	1-D12	72	90180-MA3-006	1-D11	71
53175-MJ6-006	1-D4	57	(7)			837A0-MB2-670ZA	1-E6	85	(9)			90107-MB2-000	1-F9	114		1-E2	77
53178-KE8-006	1-D5	59				837A0-MB2-670ZB	1-E6	85				90108-MB0-000	. 1-E12	97	90180-MA3-660	1-D11	71
53200-MB2-000	1-08	64	77100-MB2-670ZA	1-E5	82	837A0-MB2-770ZA	1-E6	85	90001-MB0-000	1-B2	4	90108-M82-000.	1-F9	114	90181-MB2-000	1 - F 2	101
53213-MB4-771	1-08	64	77102-MB2-300	1-E5	82	837A0-MB2-770ZB	1-E6	85		1-B3	6	90109-MB2-000	1-812	96	90182-MB2- 003	1-F2	101
53214-371-010	1-D8	64	772A0-MB2-000ZA	1-E5	82	84102-MA3-770	111	119	90003-MB0-770	1-B2	4		1-F9	114	90184-MB2-003	1 - F 2	101
53220-MB2-000	1-D8	64	772A0-MB2-000ZB	1-E5	82	84102-ME1-671	1-F3	102		1-B3	6	90110-MB2-000	1-F9	114	90184-MB2-701	1 - F 2	101
53223-371-010 53230-MB2-000	1-08	64	77240-MB2-670ZA	1-E5	82	84110-MB2-670	1-F3	102	90003-MB2-000	1-E10	93	90111-162-000	1-E8	88	90189-MA2-003	1-F2	101
53230-MB2-010	1-D6 1-D6	61	772AC-MB2-670ZB	1-E5	82	841'1-MB2-670	1-F3	102	90003-MC7-000	1-E10	93	90111-187-000	1-E5	83	90191-MB0-008	1-D2	52
53240-MB2-010	1-D9	61 67	77203-MB2-300 77207-MB2-000	1-25 1-65	82 82	84120-MB2-670	1-F3	102	90006-MB0-000	1-B2	4		1-F'	99	90192-MB0-008	1-D2	52
33240 1102 000	1 03	0,	77209-MB2-300ZA	1-G2	125	84121-MB2-670 84601-MB2-000	1-F3 1-F9	102 114	00000 MD0 010	1-B3	6	00110 000 700	1-F3	103	90201-MB0-770	1-B6	13
			7211-1480-000	1-E5	82	84701-MB2-67C	1-F5	107	90006-MB0-010	1-82 1-83	4	90112-MA6-700 90112-MB0-000	1-F11	119	90201-700-000	1-E11	94
(6)			77211-482-000	1-E5	82	84701-MB2-671	1-F5	107	90008-MB2-000	1-E6	85	90112-MC7-000	1-D6 1-F11	51 119	90203-MB0-000 90206-590-000	1-86 1-84	13
,			77220 - MB2-003	1-F5	82	84703-MB2-670	1-F5	107	90011-MB0-770	1-B2	4	90113-449-000	1-E8	88	90208-590-000 90300-MA3-770	1-84 1-F11	119
60108-MB2-000	1 - D 8	65	77225-ME4-003	1-E5	83	84703-425-000	1 · E 4	81	300.1 100 115	1-B3	7	90114-MA5-671	1-D4	57	90301-MB2-000	1-F3	103
60109-MB2-000	1 - D8	ð5	77228-MB2-300ZA	1-G2	125	84706-163-670	1-F5	107	90012-MB0-003	1-B2	4		1-D5	59	90302-MB2-000	1-F5	107
61100-MB2-000ZA	1 - D 8	65	77228-MB2-300ZB	1-G2	125	87115-MB2-300	1-G3	127		1-B3	7	90114-170-00C	1-F11	115	90302-18,-000	1-F5	107
61103-357-000	1-F5	107	77228-MB2-670ZA	1-62	125	87116-MB2-300	1-G3	127	90012-414-000	1-B4	8	90115-MB2-000	1-E1	74	90302-425-830	1-D8	64
61104-357-000	1-E4	81	77228-MB2-670ZB	1-G2	125	87117-MB2-300ZA	1-G3	127	90014-MB0-000	1-01	26	90115-463-000	1-F3	103	90303-MB2-000	1-F9	114
	1-E6	85	77302-124-000	1-E6	85	87117-MB2-300ZB	1-G3	127	90014-MBC-010	1 - C 1	26	90116-MC5-000	1-F11	119	90304-GA6-003	1-F2	101
61104 433 600	1-F1)	118	77330-MB2-000	1-E5	83	87117-MB2-310ZA	1-G3	127	90015-MB0-000	1-01	26	90116-MC7-003	'-D9	67	90304~MB2-000	1-E8	88
61104-422-000 61104-428-000	1-E5	88	77331-MB2-300	1-E5	83	87117-MB2-310ZB	1-G3	127	90016-MB0-000	1-01	26	90116-125-782	1-E11	94	90304-425-000	1-D6	61
61104-428-100	1-E4 1-E6	81 85	77332-MB2-000 77333-MB2-000	1-E5	83	87117-MB2-670ZA	1-G3	127	90017-MB0-000	1-B1	2	90:16-283-010	1-09	61	90304-438-000	1-E10	1
	1-F11	118	77334-MP2-000	1-E5 1-E5	83	87117-MB2-670ZB	1-G3	127	90019-MB0-000	1-811	23	90116-391-670	1-F2	101	90305-MB2-000	1-D12	1
51105 428-000	1-E4	81	77335-M82-000	1-E5	83 83	87117-MB2-671ZA 87117-MB2-671ZB	1-G3 1-G3	127	90020-438-000	1-05	35	90117-MB0-000	1-D4	57	90305-MB4-003	1-E3	79
	1-E6	85	77340-MB2-000	1-65	83	87118-MB2-300ZA	1-63	127	90021-KE8-000 90023-HA7-670	1-B12 1-B7	24 15	90118-MB2-000	1-D5	59 55	903C5-SA0-000	1-F11	119
	1 F11	118			00	87118-MB2-300ZB	1-G3	127	30023-NA7-070	1-87	15	90118-MB2-000	1-D3 1-D9	55	90309-375-003 90309-428-731	1-E3 1-F1	79 99
61311-MB2-000	1 F1.					87118-MB2-6702A	1-G3	127	90023-428-000	1-B0	15	90119-300-000	1-63	79	90313-329-000	1-F1 1-F11	119
61311-MB2-880	1-611	118	(8)			87118-MB2-670ZB	1-63	127		1-88	17	90120-WC7-000	1-E2	77	90324-ME2-000	1-E4	81
61311-MB2-920	1 - F 1 1	118				87135-MB2-880	1-E4	81	90025-MB0-771	1-B2	4	90121-MA3-640	1-E2	77	90380-MB2-000	1-F4	105
61401 MB2-000	1 - F 9	114	80100-MB2-000	1-F3	102	87505-MB2-670	1 - F 1	98	90026-ME9-000	1-85	11	90121-MB2-000	1-F1	99	90381-MB2-000	1-F11	
641A0-MB2-000ZA	1 - F 1 1		80100-MB2-010	1 - F 3	102	87506-MB2-670	1 - E 6	85	90037-422-003	1-C5	35	90122-MB2-000	1-F1	99	90401-679-003	1-F7	111
641A0-MB2-0007B	1-F11		80102-MB2-000	1-F3	102	87507-MB2-670	1 - F 1	99	90041-MB0-000	1-C6	37	90125-MB2 CO3	1-D10		90402-428-660	1-B4	9
64140-MB2-010ZA	1-F11		80102-323-000	1 - F 5	107	87507-MB4-670	1 - F 7	111	90041-679-003	1-F7	111	90131-MB2-000	1-D11	71	90402-679-003	1 - F 7	111
641A0-MB2-010ZB	1-E11		80103-MB2-000	1-F5	107	87508-415-670	1 - E 6	85	90042-679-003	1 - F 7	111	90141-MB0-000	1 - E 9	9 1	90403-679-003	1-F7	111
641A0-MB2-406ZA	1-F11		80104-MB2-000	1 · F5	107	87511-323-670	1 - F 3	103	90045-MB2-000	1-B2	4	90142-MB0-000	1-E9	91	90405-463-000	1 - B 5	11
641A0-MB2-406ZB	1 F11		80105-MB2-000	1-53	102	87512-MA4-670	1-F3	103	90049-MB0-000	1-89	19	90145-KE8-000	1-D4	57	90407-MB0-000	1-C6	37
641A0-MB2-407ZA 641A0-MB2-407ZB	1-F11		80105-M82-010	1-F3	102	87517-MB0-770ZC	1-E4	81	90051-MB2-000	1-89	19		1-D5	59	90425-300-000	1~B9	19
641A0-MB2-670ZA	1-F11	118 118	83551-GE2-000	1-E5	83	87518-MB2-610	1-F9	114	90063-235-000	1-B2	4		1-E1	75		1-C11	
64 1A0-MB2-670ZB			183551-300-000	1-F3	102	87522-463-930	1-F11		00005 1000 000	1-B3	7	90145 KM3-750	1-D4	57	90432-MB0-000	1-87	14
64101-M82-000			83640-M82-670ZA	1-E6 1-E6	85 85	87523-413-710 87560-181-760ZD	1-D2	52	90065-MB2-000	1-E11			1-D5	59	90432-MB0-010	1-B7	14
			103040 M02-0702A	===0	0.0	0/500-101-/002D	1 - E 4	81	90071-MB0-000	1-B11	22		1-E1	75	90442-MB0-000	1-01	26
' 34								· - 4									. 35

.

GRID 1-H 4

			PART NUM	BER IN	IDEX							PART NUME	BER IN	NDE)	(
PART NUMBER	GRID	PAGE				PART NUMBER	GRID	PAGE	PART NUMBER	GRID	PAGE	PART NUMBER	GRID	PAGE		GRID	PAGE
0443-379-690	. 1-F11	119	90899-MB2-000	1-F5	107	91303-426-000	1-F9	114	92900-06032-08	1-B3	7	94001-08000-05	1-E3	79	94201-20350	1-B12	24
0451-MB2-000	1-C5	35	91008-362-000	1-B7	14	91305-MC7-000	1-E4	81	92900-06032-0E	1-B2	4	94002-06000-05	1-F8	112		1-E2	77
0452-323-000	1-82	4	91015-MB4-771	1~D8	64	91305-323-000	1-F2	101		1-B3	7	94002-06020-05	1-E11	94	94201-25250	1-E12	97
	1-B3	7	91015-425-832	1-D8	64	91305 - 422 - 000	1-C5	35	92900-08028-3B	1-D10		94002-06080	1-E6	85	94201-25300	1-E12	97
0453-704-000	1-C5	35	91016-MB4-771	1-08	64		1-C11	47	93401-06025-00	1-B8	16	94002-06080-05	1-E6	85	94201-29220	1-E2	77
0454-428-000	1-C5	35	91016-371-000	1-D8	64	91306-P.14-000	1-D2	52	93404-06012-00	1-F7	111	94002-06080-00	1-E6	85	94251-06000	1-B5	11
0456-MBU-770	1-C5	35		1 88	16		1-D10	68	93491-06025-00	1~B8	16	94002-06080-05	1-E6	85	94251-08000	1-B5	11
0459-MB0-000	1-B7	14		1-B8	16	91307-MB0-003	1-C7	39	93494-06012-00	1-F7	111	94002-06200	1-C6	37	94251-10000	1-E2	77
0459-422-000	1-05	35		1-C5	35		1-011	47	93500-04006-1H	1-E6	85	94002-08000-05	1-E1	75	94301-08140	1-82	4
0461-190-770	1-B7	14		1-B7	14	91307-PH7-660	1-F7	111	93500-04010-0A	1-010		94002-10070-05	1-E12	97	34301-08140	1-B3	7
0461-MB2-000	1-05	35		1-87	14	91307-611-000	1-F7	111	93500-04010-0H	1-88	16	94021-06000-05	1-E6	85			12
461-357-000	1-01	26		1-C6	37	91308-MB0-003	1-B10	20	93500-04012-0A	1-010		54021-00000-03		88		1-86	
462-MB0-770	1-B7	14		1~E1	99	131308-mb0-003	1-011	4?				0.001 00000	1-£8			1-B10	20
462-MB2-000	1-05	35				91308-MC7-003			93500-05008-0G	1-B2	4	94021-06020	1-E6	85	1	1-812	24
485-MB2-000	1-C3	99	1 - · · · · · · · · · · · · · · · · · ·	1-F1	99 99	191308-MC7-003	1-0.0	68		1-B3	7		1-E8	88		1-01	27
				1 · F1	-		1-D:1	71	93500-05010-0A	1-D10		94021-06020-05	1-E6	85	94301-12200	1-B2	5
485-286-000	1-B5	11		1-C6	37	91308-283-000	1-812	24	93500-05010-1A	1-D10		1.	1-E8	88		1-83	7
486-MB0-000	1-85	11		1-88	16	91309-MA6-000	1-B11	22	93500-05012-0H	1-F1	99	94022-06020	!-E6	85	94520-40000	1 - F 1	99
487-MB0-000	:-B12	-		1-F1	99	91309-MB0-003	1-B12	24	93500-05016-0G	1-D6	61		1-E8	88	9452062000	1-E3	79
	1-C6	37		1-B10	20		1-011	47	93500-05025-0G	1-82	4	94030-08000	1-D10	69	94601~15000	1-87	14
)488-MB0-000	1-B12			1-B10	20	91310-KE8-003	1-B4	9		1-B3	7	94050-06000	1-D4	57	94601-18000	1-C4	33
	1-C6	37		1-01	27		1-C11	46	93500-05028-0G	1-B2	4]	1-D5	59	95001-35070-40	1-C8	4 1
489-MB0-000	1-C6	37	91206-MB2-000	1-810	20	91310-MC7-003	1-D2	52		1-B3	7		1-E10	93	95001-35080-40	1-C8	4 1
501-MA6-000	1-F7	111	91206-MB2-003	1-B10	20		1-010	68	93500-05035-0G	1-D6	61		1-E12	97	95001-35180-40	1-C8	4 1
501-310-000	1-E1	75	91206MB2-004	1-810	20	91311-MB0-003	1-B12	24	93500-06008-4J	1-E10	93	94050-06080	1-D1	50	95001-35210-40	1-C8	4 1
501-671-003	1-F7	111	91207-MB2-003	1·B10	20		1-011	47	93500-06012-04	1-88	17		1-D2	53	950C1-55350-20	1-E8	88
503-425-000	1-D6	61		1-B10	20	91311-PH7-033	1-D10	68	93500-06025-0H	1-F3	103		1-E4	81	95001-55380-20	1-E8	88
506-425-830	1-D8	64		1-810	20		1-011	71	93510-05010-0A	1-D10			1-E12	97	95002-01120	1-E8	88
506-634-000	1-E8	88		1-01	27	91313-NB0-003	1-B12	24	93600-04012-1G	1-D4	57		1-E12	105	95002-02070		42
507-MB2-003	1-D3	55		1-01	27	51313 MDC 003	1-011	47	33000 04012 10	1-D4	59	94050-08000			95002-02070	1-09	
510-107-720	i-87	15		1-E1	75	91313-MG7-004			03600 00016 01				1-E10	93		1-F12	121
511-MB2-000	1-D6	61			-	91313-MG7-004	1-B12	24	93600-06016-0A	1-C5	35	94050-10000	•-F9	115	95002-02100	1-09	42
		-	1	1-F9	114		1-011	47		1-C6	37	94101-06000	·-C7	39		1-E8	88
522-170-700	1-F3	103		1-F1	99	91313-393-003	1-B12	24	93600-06040-0G	1-D7	63		1-F11	119	95002-02120	1-C9	42
0525-001-000	1-01	26		1 F1	99	91314-MB0-003	1-C1	27	93700-04012-1G	1 - F 4	105	94101-06080	1 – C 7	39		1-E8	89
0541-MB0-000	1 B1	2		1-F1	99		1-012	48	93700-05020-0G	1-D2	52		1-F12	120	95002-40800-08	1 - F 1 2	121
0542-MB0-000	1 81	2		1-51	99	91315-MB0-013.	1-C7	39	93891-04010-07.	1-F7	111	94101-06800	1-C7	39	95002-41000-08	1 - E 8	89
0543-273-000	1-D10			1-D12	73		1-C12	48	93891-04010-08	1-F7	111	1	1-E10	93	95002-70000	1 - F B	112
0544-283-000	1-D10			1-E3	79	91318-ME5-003	1-F2	101	93891-05012-0A	1-F9	115		1-F12	120	95002-80000	1-E9	91
0545-300-000	1-B2	4	91254-MA1-731	1-F2	101	91320-M90-000	1-B11	22	93891-05020-07	1-D3	55	94101-08000	1-010	69	95003-55007-10	1-E12	97
	1-C11	46	91254-463-003	1-D10	68	31335-567-000	1-C7	39	93891-0502507	1-D3	55	94102-08000	1-E12	96	95005-35050-20	1-F12	121
	1-D4	57	91257-MC7-003	1-F2	101	91352-MG5-671	1-D10	68	93892-04008-08	1-E4	81	94103-03000	1-D2	53	95005-35075-20	1-F12	121
	1-D5	59	91258-410-013	1-D12	73	91353-MG5-671	1-D10		93892-04010-00	1-C8	41	94109-12000	1-B12		95005-35250-20	1-G1	122
	1 - E 1	75	91258-438-711	1-E3	79	91356-MA3-661	1-D10		93892-04014-00	1-08	41		1-012		95005-35350-20	1-G1	122
0556-044-000	1 - F 1	99		1 - F 2	101	91399-MB0-003	1-D10		93892-04016-00	1-010		94111-03800	1-D2	40 53	95005-35600-20	1-G1	122
557 MB0-000	1-E10			1-C7	39	91455-MB0-000	1-D10		93892-05012-00	1-08	44	94111-04800	1-B8	16	95005-80650-20	1-G1	122
558-M80-000	1 05	35		1-C11	47	92000-06008-04	1-D10		93892-05020-07		55	94111-05000					93
600-MB2-008	1 - D2	52	1	1-D2	52	92000-06012	1-E12			1-D3		1	1-811	22	95011-61000	1-E10	
6C1-MB0-771	1 B7	14		1-02	39	1			93892-05028-07	1-D3	55	94111-06000	1-E10		95014-61200	1-F6	109
601-MB4-00C	1 · B7	14			39 47	92030-06012-0A	1-E12		93892-05045-07	1-D3	55	1	1-F12		95700-06010-07	1-D11	7
601-M84-010	1-B7	14	1	1-011		92100-06012	1-E12		93893-04008-00	1-E5	83	94111-06800	1-E7	86		1-E2	71
				1 86	12	92101-06008-0A	1-D10		93893-04012-17	1-D4	57	94111-08000	1-D10		95700 06010-03	1-E9	9
601-300-000	1 C5	35		1-C11	47	92101-06012	1-E12			1-D5	59	94201-16150	1-E1	75		1-F3	10
601-422-000	1 · C5		91301-469-003	1 - F 2	101	92700-06045	1-B2	4	93893-04012-18	1-E1	75	1	1-E12	96	95700-06012-00	1-C1	2
602-MG5-670	1 - D10		91302-MA3-661	1-D10		ł	1-B3	7	93894-04012-07	1-F11	119	94201-16250	1-E1	75		1 - E 2	7
634-PA0-000	1 612			1-B10	20	92700-06045 08	1-P2	4	93894-05025-17	1-F1	99		1-E12	96	95700-06012-07	1-D11	7
651-MA5-671	' D4	57	1	1 611	47		1-B3	7	93901-22180	1-F7	111	94201-20180	1-E2	77	5700-06014-00	1-E1	1
651-377-003	1 - D5	59	91303 MB2-003	1-810	20	92700 06045-0E	1 92	4	93901-35200	1-E9	91	94201-20200	1-E2	77		1 - F5	10
701-M64-000	1-B12	24		1 - C 1 1	47		1-B3	7	93903-24310	1-D2	53	94201-20220	1-E2	77	95700-06014-08	1-B12	2
702-MB0-000	1-B7	15	91303-MB2-004	1-B10		92700-08050-3B	1-D10		93903-24320	1-D2	53	94201-20250	1-B12			1-E5	8
704-MB0-000	1-B5	11		1 C11		92716-12055-0E	1-E3	79	93903-44380	1-F11		2-201 20250	1-E2	77		1-F6	109
0741-4:3-000	1-C4		91303-MG7-003	1-F9	114	92800-12000	1-812		94001-03000-05			94201-20220			95700-05016 00		
0753-MG5-\$70	1 E 3		91303-377-000	1-F9	114	92900-06032-0B				1-02	53	94201-20320	1-B12		+	1-B5	1
		13	51505 577-000	1-53	114	37500-00035-0B	1 - B 2	4	94001-05080-05	1-F8	112		1-E_	77	95700-06018-07	1 – F 1	99

GRID 1-H 5

....

PART NUMBER GRID 95700-36018-0d 1-E1 95700-06020-00 1-E1 1-F8 95700-06020-07 1-F8 95700-06020-08 1-E1 95700-06020-08 1-E1 95700-06022-07 1-F1 95700-06022-07 1-F1 95700-06022-07 1-F1 95700-06022-08 1-F1 95700-06025-07 1-D4 957C0-06025-08 1-E5	10 9 11 9 8 11 7 8 12 12 11 11 4 5 5 8 6 10	GE P 93 9 94 9 12 9 12 9 86 9 19 9	PART NUMBER 95701-06022-07 95701-06022-08 95701-06025-07 95701-06025-08 95701-06028-00	GRID 1-F12 1-F11 1-D4 1-E5 1-26	PAGE 120 119 57	PART NUMBER 96000-06060-07 96000-06065-07	GRID 1-B10	PAGE 21	PART NUMBER 99003-50000	GRID	PAGE 116	PART NUMBER IN	AGE PART NUMBER	GRID	PAGE
95700-06020-00 1-E1 1-F8 95700-06020-07 1-F8 95700-06020-08 1-E7 95700-06022-07 1-F1 95700-06022-07 1-F1 95700-06022-07 1-F1 95700-06022-08 1-F1 95700-06025-07 1-D4 95700-06025-08 1-E5	11 9 B 11 B 11 7 8 12 12 11 11 4 5 5 8 6 10	94 9 12 9 12 9 86 20 9 19 9	95701-06022-08 95701-06025-07 95701-06025-08 95701-06028-00	1-F11 1-D4 1-E5 1-76	119 57	96000-06065-07						Citiz I	AL FANT NOMBEN	GHID	PAUE
1-F8 95700-06020-07 1-F8 95700-06020-08 1-E7 95700-06022-07 1-F1 95700-06022-08 1-F1 95700-06025-07 1-D4 957C0-06025-08 1-E5	8 :1 8 11 7 8 12 12 11 11 4 5 5 8 6 10	12 9 12 9 86 20 9 19 9	95701-06025-07 95701-06025-08 95701-06028-00	1-D4 1-E5 1-76	57	1									
95700-06020-07 1-F8 95700-06020-08 1-E7 95700-06022-07 1-F1 95700-06022-08 1-F1 95700-06025-07 1-D4 95700-06025-08 1-E5	8 11 7 8 12 12 11 11 4 5 5 8 6 10	12 9 86 20 9 19 9	95701-06025-08	1-E5 1-76			1-B10	21	99006-12000	1-F10	116				
95700-06020-08 1-E7 95700-06022-07 1-F1 95700-06022-08 1-F1 95700-06025-07 1-D4 95700-06025-08 1-E5	7 8 12 12 11 11 4 5 5 8 6 10	86 20 9 19 9	95701-06028-00	1-76		96001-06012-00	1-89	18	99006-22000	1 - F 10	116				
95700-06022-07 1-F1 95700-06022-08 1-F1 95700-06025-07 1-D4 95700-06025-08 1-E5	12 12 11 11 4 5 5 8 6 10	20 9 19 9			83		1-01	27	99006-27000	1-F10	117				
95700-06022-08 1-F1 95700-06025-07 1-D4 957C0-06025-08 1-E5	11 11 4 5 5 8 6 10	19 9			109	96001-06014-00	1-85	11	99008-02000	i - 5 10	116				
95700-06025-07 1-D4 95700-06025-08 1-E5	4 5 5 8 6 10			1-C1	27		1-C7	39	99101-393-1100	1-C10	45				
957C0-06025-08 1-E5	58 610	2/ 3	95701-06032-00	1-01	27		1-D8	65	99101-393-1120	1-C10	45				
1	6 10	<u></u>	35701-06040-00	1-C1	27	96001-06016-00	1-C5	35	99101-393-1280	1-C10	44				
			95701-06040-08	1-E8	89		1-C6	37		1 C 10	45				
1-F6 95700-06028-00 1-C1				1-E12	97		1-07	39	99102-393-1100	1 - C 10	45				
Janana anana a			95701-06045-00	1-B12	24		1-E4	81	99103-437-0380	1 - C 10	45				
95700-06032-00 1-C1 95700-06032-08 1-E8		27 89 9	5701 06045 07	1-01	27	96001-06018-07	1-89	18							
95700-06040-00 1-01		27	95701-06045-07	1-B12	25	96001-06020-00	1-89	18							
95700-0604C-08 1-E8			35701-06050-00	1-C1 1-C1	27	96001-06020-02	1-E4	81							
1-E1			95701-06060-00	1-01	27	96001-06022-07	1-C7	39							
95700-06045-00 1-B1		. 1	95701-06070-00	1-B12	27 25	96001-06025-00	1-811	22							
1-C1		1	95701-06090-00	1-C1		96001-06028-00	1-B10	2 1							
95700-06045-07 1-01			95701-08014-07	1-D8	27 64	06001 06019 07	1-B12	25							
95700-06050-00 1-01			95701-08016-08	1-D8	103	96001-06028-07	1-B6	12							
95700-06060-00 1-C1			95701-08020-00	1-B10	20	96001-06032-07	1-B6	12							
95700-06070-00 1-B1			95701-08022-00	1-E4	81	96001-06035-00	1-B10	21							
95700-06090-00 1-C1			35701-08032-07	1-E10	93	96001-06035-00	1-B9	18							
95700-06100-07 1-C1		(95701-08035-00	1-E10	93	30001-00033-07	1-B6	12							
95700-08014-07 1-D8			95701-08035-08	1-810	20		1-B10 1-C7	21 39							
95700-08014-08 1-88			5701-08045-00	1-C1	27	96001-06040-00	1-B10	21							
95700-08016-08 1-F3	3 10		5701-08050-00	1-C1	27	96001-06045-00	1-B10	21							
95700-08019-07 1-F1			35800-08032-00	1-C6	37	96001-06060-07	1-810	2							
95700-08020-00 1-B1	10 2		5800-10040-07	1-D11	71	96001-06065-07	1-B')	21							
95700-08020-07 1-E5	58	83 9	5900-08016-0B	1-F3	103	96100-62030-10	1-F1	99							
95700-08022-00 1-E4	1 8	81 9	95900-08016-08	1-F3	103	96100-63040-00	1-01	27							
95700-08028-08 1-05	53	35 9	95900-08065-00	1-F1	99	96100-63050-00	1-C5	35							
95700-08032-07 1 E1	10 9	93 9	6000-06012-00	1-89	18	96140-63020-10	1-D12	73							
95700-08035-00 1 E1	10 9	93		1 - C 1	27	96140-63050-10	1-E3	79							
95700-08035-07 1-E1	10 9	93 9	6000-06014-00	1-85	11	96150-63020-10	1-D12	73							
95700-08035-08 1-B1		20		1-07	35	96150-63040-10	1~E3	79							
95700-08045-00 1-C1		27		1-D8	65	96211-05000	1-D10	69							
95700-080°0-00 1-C1			6000-06016-00	1-C5	35	96220-60150	1-88	16							
95700-08068-08 1-B1		20		1-C6	37	96500-08016-08	1-F3	103							
95700-08070-08 1-B1		20		1-C7	39	98069-57916	1-B2	5							
95700-08080-00 1-C1		27		1-E4	81		1-B3	7							
95700-10032-00 1-E1 95701-06010-07 1-D1			06000-06018-07	1-B9	18	98059-57926	1-B2	5							
195701-06010-07 1-D1 1-E2		1	6000-06020-00	1-B9	18		1-B3	7							
95701-06010-08 1-E9		1	6000-06020-02	1-E4	81	98069~58915	1-B2	5							
1-F3			96000-06022-07 96000-06025-00	1-C7	39		1-B3	7							
95701-06012-00 1-C1			6000-06025-07	1-811	22	98069-58926	1-B2	5							
1-E2		77	0000-00023-07	1-810	20	00000 50010	1-83	7	1						
95701 6012-07 1-D1				1-C7 1-E12	39 97	98069-59916	1-B2	5							
95701-060'4-00 1-E1		1	6000-06028-00	1-B10	21	98069-59926	1-B3	7							
1-F5		1		1-812	25	30003-33320	1-B2	5							
95701-06014-08 1-B1			6000-06028-07	1-B6	12	98200-21000	1-83	100							
1-E5		1	6000-06032-07	1 B6	12	98200-21500	1-F6	109							
1-F6				1-B10	21	38200-53000	1-D7 1-E7	63 86							
95701-06016-00 1-85		1	6000-06035-00	1-B9	18	99001-08000	1-F10	116							
95701-06018-07 1-F1			6000-06035-07	1-86	12	99001-10120	1-F10								
95701-06020-00 1-E1		1		1-B10	21	99001-14170	1-F10								
1-F8				1-07	39	99002-13500	1-F10								
95701-06020-07 1-F8			6000-06040-00	1-810	21	99003-10000	1-F10								i
95701-06020-08 1-E7	8		6000-06045-00	1-B10	21	99003-30000	1-F10								
138						L			L			L			
. 20								1-н 6							139

GRID 1-H 6

DESCRIPTION				ION INDEX	GRID	PAGE	REE	DESCRIPTION		CRIP	TION INDEX			
(A)				BEARING NEEDLE 35×42×30	1-B7	14	25	(C)	GHID	FAUE REF		<u>JR10</u>		E REI
				BEARING RADIA BALL 16003	- B7	• 4	24	(0)			CASE COMP METER LOWER CASE COMP METER UPPER	1-D1 1-D2	51 52	-
DJUSTER, DRIVE CHAIN	1-E3	78	:	BEARING RADIAL BALL 6203	1 – F 1	99	31	CABLE ASSY SPEEDOMETER	1-D2	52 13	CASE COMP R LOWER	1-D2	66	
LTERNATOR ASSY	1 - 88	17	5	BEARING RADIEL BALL 63020	1-D12	73	17	CABLE COMP A THROTTLE	1-D3	54 1	CASE AIR CLEANER	1-E9	90	
RM ASSY SHOCK	1 ~ F 2	100	13	BEARING, RADIAL BALL 630200	1-012	73	17	CABLE COMP B THROTTLE	1-D3	54 2	CASE DRIVE CHAIN	1-F1	98	
RM COMP CAM CHAIN TENSIONE		i 1	15	BEARING RADIAL BALL 6304	1-01	27	3 !	CABLE COMP CHOKE	1-03	54 3	CASE FUSE	1~F6	109	
RM COMP GEARSHIFT	1-E11	94	3	BEARING RAD AL BALL 630400	1 - E 3	79	27	CABLE BATTERY GROUND	1-E6	84 9	CASE GUIDE	1-F2	101	14
RM COMP NEUTRAL STOPPER	1-06	36	10	BEARING RAE.AL BALL 6305	1 -C5	35	36	CABLE BATTERY STARTER	1-E6	84 4	CASE THERMOSTAT	1-07	38	
RM COMP SHIFT DRUM STOPPER		37	11	BEARING RATIAL BALL 63050	1 E 3	79	26	CABLE SPEEDOMETER INNEH	1-D2	52 14	CENTER B CLUTCH	1-86	; 3	
RM RR BRAKE MIDDLE RM. VALVE ROCKER	1-E11	94	9	BEARING SY NGARM PIVOT	1 – F 1	94	22	CABLE STARTER MOTOR	1-E6	84 5	CENTER CLUTCH	1 - B6	• 3	
RM. VALVE ROCKER XLE FR WHEEL	1-B4	8	6	BEANING 1: 05	1-06	37	25	CALIPER ASSY _ FR	1-D11	70 5	CHAIN SET DRIVE	1 - F 1	98	2
XLE RR WHEEL	1-D12		3	BLOCK SET LYLINDER	' - C '	26	1	CALIPER ASSY R FR	1-D11	71 17	CHAIN CAM	1 - 85	10	2
ALL HA WHICL	1 - E 3	78	4	BODY COMP FRAME		113	4	CALIPER ASSY AR	1-E2	76 1	CHAIN OIL PUMP	1-811	23	5
				BOOT B	1-D11		15	CALIPER COMP	1-D11	70 6	CHAMBER COMP EX	1-E10	92	3
(B)				BOOT COMP	1-E2	77	:7	CALIPER COMP R	1-D11	71 18	CHAMBER SET FLOAT	1-C9	43	4
				850. COM -	1-D4	56	7	CALIPER COMP RP	1-E2	76 2	CIRCLIP	1 - D4	57	22
AG. OWNERS MANUAL	1 - E5	83	18		1-D5	58 74	7	CAMSHAFT COMP FR EX	1-84	84		1 - E 1	74	
AG TOOL	1-510		2	BOGT COMF RR SHOCK	1-E1 1-F2	101	4 18	CAMSHAFT COMP FR IN	1-84	8 2	CIRCLIP INTERNAL	29	67	-
ALL STEEL #5	1-010		76	BOOT MASTER CYLINDER	1-D4	57	13	CAMSHAFT COMP RR EX CAMSHAFT COMP RR IN	1-B4	8 5	CIRCLIP INTERNAL 18MM	1-55	59	-
AND A2. WIRE	1 F6	:09	18	- Ser Master Greinden	1-04	58	13	CANISTER COMP RE IN	1-B4 1-F12	8 3 121 2	CIRCLIP INTERNAL 40MM	1-F1	39	-
AND B1 CABLE	1-63	54	5	BOOT PIN	1-011		16	CAP	-		CIRCLIP INTERNAL 62MM	1-E3	79	
ND. BOOT	1-F2	101	19		1-E2	77	•8	CAP A CONNECTING PIPE	1-F2 1-C7	100 3 38 8	CIRCLIP INTERNAL 95 CIRCLIP 25MM	1-87	14	-
AND INSULATOR	1-81	3	Э	BOOT PISTON CASE	1-D9	67	3:	CAP B CONNECTING PIPE	1-07	38 9	CIRCLIP 25MM CIRCLIP 28MM	1-C5	35	
	1-83	6	8	BOSS CIL FILTER	r-Bti		12	CAP COMP 1 COIL	1-F6	108 8	CLAMP A WATER PIPE	1-05	35	
NND L EX PIPE	1-E10	92	8	BCX ASSY , SPEEDOMETER GEAR	1-D12	72	9	CAP COMP 2 COIL	1-F6	108 9	CLAMP B RR BRAKE HOSE	1-07	38 77	
ND L MUFFLER	1-610	92	10	BOX COMP BATTERY	1 - E 6	84	14	CAP COMP 3 COIL	1-F6	108 10	CLAMP B WATER HOSE	1-E2 1-F7	111	-
NO R EX PIPE	1-E10	S2	7	BRACKET ASSY CAM CHAIN				CAP COMP 4 COIL	1-F6	108 11	CLAMP D8 TUBE	1-F12	121	
ND R MUFFLER	1-E10	92	9	TENSIONEH	1-85	10	3	CAP COMP FUEL FILLER	1 - E 4	81 8	CLAMP ALTERNATOR WIRE	1-B8	17	10
AR ASSY SIDE STAND	1-E12		4	BRACKET C MP CAM CHAIN				CAP COMP OIL CUP	- E *	74 5	CLAMP BREATHER TUBE	1 - E 7	87	,
AR COMP L STEP	1-E12		13	TENSIONER HOLDER	1-85	11	16	CAP COMP RADIATOR		110 13	CLAMP COIL WIRE	1-F6		17
AR COMP R STEP	1-E11	95	8	BRACKET COMP L FR	1 - D 1 1	70	10	CAP ADJUSTING PLATE	1-09	67 39	CLAMP L FR BRAKE HOSE	1 D8	65	3
AR SEAT LOCK	1-E5	82	2	BRACKET COMP P FR	1 – D 1 1	71	20 '	CAP AIR VALVE	1-D9	67 38	CLAMP MASTER CYLINDER DIL		00	
ASE COMP	1-F5	106	7	BRACKET COME RR	1-E2	76	7		1-F2	100 4	HOSE	1-E1	74	8
ASE COMP. CONTACT	1-D6	61	4	BRACKET L JTEP	'-E12	96	12	CAP BLEEDER	1-89	19 16	CLAMP. PULSER WIRE	1-B6	12	4
ASE COMP TAILLIGHT	1-F5	106	3	BRACKET LICENSE PLATE	1-F5	107	19		1-07	39 19	CLAMP R FR PRAKE HOSE	1-D8	65	2
ASE, AIR CLEANER ASE, FUEL VALVE	1-C8	41	2.6	BRACKET, NUMBER PLATE	1-F5	107	19		1-D11	70 3	CLAMP RESERVE TANK TUBE	1 - F 6	108	1
ASE L REFLECTOR	1-E4	80	3	BRACKET R STEP	1-E11	95	6		1-E2	76 11	CLAMP SPEEDOMETER CABLE	1-D11	70	4
ASE, LICENSE LIGHT	1-F3 1-F5	102	13	BRACKET REFLEX REFLECTOR	:-F7	111	39	CAP ENGINE HANGER	1-F8	113 5	CLAMP, SWITCH WIRE	1-B6	12	5
ASE, R REFLECTOR	1-F5 1-F3	107 102	20 11	BRACKET SIDE STAND RUBBER	1-E12		8	CAP MAIN GALLERY	1 - C 1	26 4	CLAMP TUBE	1-E8	89	33
ASE REFLEX REFLECTOR	1-F3 1-F7	111	38	BRIDGE CALIPER BRACKET	1-D11	71	13	CAP MASTER CYLINDER	1-D4	56 9	CLAMP. WATER HOSE	1-C7	38	6
ASE TURN SIGNAL	1-F4	104	30 2	BRIDGE FORK TOP	1-D6	61	11		1-D4	57 5		1-C7	38	10
St Four Stone	1-F4	104	10	BULB HEADLIGHT BULB LICENSE LIGHT	1-D1	50	11		1-D5	58 9		1-C7	39	20
ATTERY	1-E6	84	2	DOLD LICENSE LIGHT	1-F5	106	13		1-D5	59 14		1-F7	111	41
ARING A CONNECTING ROD	1-C3	31	8	BULB STOP & TAILLIGHT	1-F5	107	13	CAP. PIPE END		119 16	CLAMP WIRE	1-B9	19	14
ARING A CRANKSHAFT	1-C4	33	10	BULB TAILLIGHT	1-F5 1-F5	107	14 14	CAP RESERVE TANK	1-F7	.11 22	CLAMPER B WATER PIPE	1-C7	38	15
ARING B CONNECTING RGD	1-03	31	. 8	BULB TURN SIGNAL	1-54	107 104	15	CAP SCREW	1-F6	108 2	CLIP A12 TUBE	1-E8	88	30
	1-C4	33	8	BUED TONN STONKE	1-F4	104	16	CAP SEALING		121 13	CLIP BIO TUBE	1-09	42	
ARING B. CRANKSHAFT	1-C4	33	10	BULB WEDGE BASE	1-D1	51	1	CAP SOCKET BOLT BMM CAP SPEED ALARM CORD	1-D10	68 69		1-E8	88	
ARING C CONNECTING ROD	1-C4	33	8	BUSH	1-F7	1'0	•	CAP SPEED ALARM CORD CAP STARTER CLUTCH ROLLER	1 - D 1	51 11	CLIP B12 TUBE	1-C9	42	
ARING C CRANKSHAFT	1-C4	33	10	BUSH DAMPER	1-F2		17	SPRING				1-E8		
ARING D CONNECTING ROD	1-C4	33	8	BUSH PIVCT	1-D9	67	1	CARBURETOR ASSY	1-87	15 7	CLIP B7 TUBE	1-09	42	
ARING D CRANKSHAFT	1-C4	33	10	BUSH SHOCK PIPE	1 D9	6é	13	UNIDUREIDR ADDT	1-C8 1-C8	40 16		1-F12	121	
ARING E. CONNECTING ROD	1-C4	33	8	BUSH. SLIDER	1-09	66	14	CARBURETOR ASSY 1			CLIP C11 TUBE		112	
ARING E. CRANKSHAFT	1-C4	33	10	BUSHING	1-D'5	58	3	CARBURETOR ASSY 1	1-C8 1-C8	41 17	CLIP C12, TUBE	1-E9	91	
ARING, HEAD PIPE LOWER	1-D8	64	12	-	1-F7			CARBURETOR ASSY 3	1-08	41 18 41 19	CLIP, BREATHER TUBE	1-89	19	
ARING, HEAD PIPE UPPER	1-D8		11				•	CARBURETOR ASSY 4	1-08	41 19		1-01	26	
ARING NEEDLE. 20MM	1-C5	35						CASE COMP . L LOWER	1-08	67 44		1-E9	91	
EAHING NEEDLE 30X35X17	1-B8	16						CASE COMP L PISTON	1-D9	67 44 57 45		1-F12		
								JOHUL COMP. L FISION	1-09	5/ 45	CLIP FUEL HOSE	1-E7	87	10

1-I 1

GRID

DESCRIPTION	DES		IPT REF.	ION INDEX	GRID	PAGE	REF.	DESCR
CLIP HARNESS	1-F6	109	15	COVER COMP R SIDE	1-E6	85	21	DUST
CLIP PISTON PIN 15MM	1-87	14	26	COVER AIR CLEANER CASE	-E9	90	4	P1V01
CLIP PISTON PIN. 18MM	1-C4	33	12	COVER ALTERNATOR	1-69	17	1	DUST
CLIP PULSER WIRE	1-B7	15	9	COVER, BATTERY TERMINAL	1-F6	84	6	
CLIP SCREEN MOULDING	1-F11	119	7	COVER DUST	1-E11	94	5	DUST
CLIP. SUB TANK HOSE	1-E9	91	19	COVER, FR	1-F9	114	15	DUST
CLIP TUBE	1-F12	121	6	COVER FUSE	1-E6	84	11	DUST
CLIP WIRE HARNESS	1 - F 6	109	! 6	COVER FUSE PLATE	1-D6	61	7	DUST
CLUTCH ONE WAY	1 - B6	:3	13	COVER, HEAD PIPE GUSSET	1-F9	114	14	DUST
COIL COMP IGNITION	1-F6	108	5	COVER INDICATOR SWITCH	1-B8	17	3	
COLLAR B ENGINE HANGER	1-F8	113	12	COVER, L CRANKCASE	1-B9	19	1	
COLLAR BUSH	1-F2	100	7	COVER L RADIATOR	1-F7	111	26	
COLLAR CHAIN CASE	1-F1	98	4	COVER R CRANKCASE	1-B6	12	1	
	1-F1	98	5	COVER R RADIATOR	1 - F 7	111	25	ELEME
COLLAR. CHAIN SLIDER	1-F1	98	8	COVER, RUBBER	1-D1	50	10	EMBLE
COLLAR. CONNECTING ROD	1 - F 2	100	11	COVER. STARTER MOTOR TERMINAL	1-E6	84	7	
COLLAR CONNECTING ROD LOWER	1-F2	100	9	COVER, THERMOSTAT	1-C7	38	3	EQUAL
COLLAR, ENGINE HANGER UPPER	1 - F 8	113	11	COVER WATER PUMP	1-89	19	8	
COLLAR FR FENDER	1-64	81	10	COWL COMP , FR	1-F11	118	5	
	1-E6	85	18		1-F11	119	5	
	1-F11	118	3		1-F11	118	5	
COLLAR FR WHEEL DISTANCE	1-D12	72	5	COWL COMP , RR SEAT	1-E5	82	3	FAN
COLLAR FR WHEEL SIDE	1-D-2	72	4	COWL COMP UNDER	1-F11	119	9	
COLLAR FUEL PUMP DISTANCE	1-E7	87	3	CRANKSHAFT COMP	1-C4	33	9	FENDE
COLLAR FUEL TANK SETTING	1 - E 4	81	16	CUP. MASTER CYLINDER DIL	1-E1	74	6	FENDE
COLLAR GEARSHIFT DRUM STOPPER	!-C6	37	12	CUP, PISTON	1-B9	19	13	FENDE
COLLAR GEARSHIFT LEVER				CUSHION BATTERY	1-E6	84	3	FILTE
MOUNT	1 F3	103	19		1-E6	84	16	FLANC
COLLAR & ENGINE HANGER UPPER	1 - F 8	113	6	CUSHION FUEL TANK RR	1-E4	81	7	FLANG
COLLAR LINK	1 – E 2	76	14	CYLINDER ASSY CLUTCH MASTER	1 - D5	58	1	FLCAT
COLLAR MUFFLER MOUNTING	1 - E 10	92	15	CYLINDER ASSY CLUTCH SLAVE	1-B9	19	10	FORK.
COLLAR PISTON	1 - D9	67	19	CYLINDER ASSY FR BRAKE				FORK
CULLAR & ENGINE HANGER UPPER		113	7	MASTER	1-D4	56	6	FORK.
COLLAR R ENGINE MOUNTING	1 - F 8	113	9	CYLINDER ASSY RR BRAKE				FUEL
COLLAR R FR ENGINE HANGER	1 - F 9	114	13	MASTER	1-E1	74	2	FUNNE
COLLAR RADIATOR MOUNTING	1-F7	110	17	LYLINDER SET MASTER	1-D4	57	14	FUSE
COLLAR RR AXLE DISTANCE	1-E3	78	10					
COLLAR AR BRAKE PANEL SIDE	1-E3	78	6					FUSE
COLLAR AR WHEEL SIDE	1 E 3	78	5	(D)				
COLLAR SETTING	1-E8	88	22					
COLLAR SPLINE 25X18 5	1-C5	35	14	D-RING, 66X3 6	1-E3	79	22	
COLLAR. SPLINE 28X15 5	1-C5	34	9	DAMPER RR WHEEL	1-E3	78	3	
COLLAR SPRING	1-D9	66	3	DIAGRAM VACUUM HOSE ROUTING	1-E4	81	12	GASKE
	1-E12	97	7	DIAPHRAGM	1-D4	57	12	GASKE
COLLAR SWINGARM PIVOT	1 - F 1	98	6		1-D5	58	12	GASKE
	1-F1	98	7		1-E1	74	11	GASKE
COLLAR TAILLIGHT MOUNTING	1 - F 5	107	21	DISK CLUTCH FRICTION	1-86	13	8	GASKE
COLLAR 22X13 6	1-05	34	5	DISK L FR BRAKE	1-D12	72	12	
COLLAR 25 2X7	1-B6	13	18	DISK P FR BRAKE	1-D12	72	11	GASKE
COLLAR 25X14	1-05	35	11	DISK RR BRAKE	1-E3	79	15	GASKE
COLLAR, 6 5X11X3	1-E11			DRIVER. 2. PHILLIPS SCR_W	1-F10		13	
CONNECTOR MASTER CYLINDER	1 - E 1	74	3	DRIVER, 2 STRAIGHT SLOT SCREW	1 1-F10	116	14	GASKE
COTTER VALVE	1-84	8	15	DRUM ASSY GEARSHIFT	- C 6	36	5	
COUNTERSHAFT COMP	!-C5	34	3	DRUM GEARSHIFT	i-C6	36	6	
COVER A CYLINDER HEAD	1 - B 1	2	1	DUCT L AIR CLEANER IN	1 - E 9	90	12	GASKE
COVER 4 MAGNETIC SWITCH	• E 6	84	8	DUCT R AIR CLEANER IN	1 - E 9	90	11	
COVER ASSY RADIATOR UPPER	1 - F 7	111	32	DUST SEAL	1-D10	68	61	GASKE
COVER COMP L INNER	1-89	19	2		1-D11	70	9	GASKE
COVER COMP L SIDE	1-E6	85	23		1-E2	76	6	
COVER COMP LICENSE LIGHT	1-F5	106	10		1-F2	101	26	GASKE
142							1-; 2	۱ ۱

ESCRIPTION			IPI REF.	ION INDEX DESCRIPTION	GRID	PAGE	REF
UST SEAL CONNECTING ROD				GASKET HEAD COVER	1-B1	2	2
IVOT	1-F2	101	28		1-011	46	3
UST SEAL STEERING HEAD	1-D8	64	4	GASKET INDICATOR SWITCH COVER		17	4
	1-D8	64	5	Contract Prioriton Shirt Chi Coren	1-011		4
UST SEAL 22X35X7	1-F1	99	24	CASKET I TABLED COVED			
				GASKET, L INNER COVER	1-89	19	4
UST SEAL, 22×42×7	1-D12		15		1-011	47	5
UST SEAL, 24X40X5 5	1-F1	99	25	GASKET LENS	1-F5	106	11
	1-63	79	21	GASKET MUFFLEP	1-E10	92	11
UST SEAL 40X50X5	1-D12	73	16		1-E10	92	12
				GASKET CIL PAN	1-B11	23	2
					1-011	47	1
(E)				GASKET OIL STRAINER	1-B11	23	8
1-1				GASKET R COVER	1-86	12	2
LEMENT AIR CLEANER	1-E9	20	5	CHORET IN COVEN			
				CARWER STA	1-011		2
MBLEM. SIDE COVER		125	8	GASKET SEAL	1-F4	104	8
		125	9		1-F5	106	7
QUALIZER COMP , FR SHOCK	1-D9	67	51	GASKET WATER PUMP COVER	1-89	19	9
				GAUGE FEELER O 7	1-F10	116	3
				GAUGE OIL LEVEL	1-B6	12	3
(F)					1-87	15	3
				GEAR COUNTERSHAFT FIFTH	1-C5	35	15
AN COOLING	1-F7	110	6	GEAR COUNTERSHAFT FOURTH	1-05		
	1-F7	-				35	12
		110	7	GEAR COUNTERSHAFT LOW	1-05	34	4
ENDER A. RR	1-F3	102	5	GEAR COUNTERSHAFT SECOND	1-C5	34	7
ENDE? B. RR	1-F3	102	7	GEAR. COUNTERSHAFT THIRD	1 - C 5	34	8
ENDER COMP FR	1-D8	65	4	GEAR, MAINSHAFT FIFTH	1-C5	35	13
ILTER, OIL	1-811	23	10	GEAR MAINSHAFT FOUTH	1-05	35	10
LANGE COMP FINAL DRIVEN	1-E3	78	9	GEAR MAINSHAFT SECOND & THIRD	1-05	34	6
LANGE STARTING CLUTCH	1-B7	15	4	GEAR PRIMARY DRIVE	1-B6	13	16
LCAT SET	1-09	43	3	GEAR STARTER REDUCTION	1-87	15	2
ORK CENTER GEARSHIET	1-06	36	2	1	-		
					1-87	15	8
ORK L GEARGHIET	1-06	36	3		1-F11	-	13
	1-06	36	1	1	1 - F 7	110	9
GEL UNIT	1-E4	81	9	CRIP DRIVER	1-F10	116	15
UNNEL AIR	1-08	41	21	GRIP L HANDLEBAR	1-D3	55	1 C
USE B	1-D7	63	22	GRIP, L RR	1-E5	83	16
	1-F6	109	21	GRIP. L SIDE	1-F3	102	12
USE F	1-E7	86	32	GRIP, R HANDLEBAR	1-D3	55	5
				GRIP, R RF	1-E5	83	10
				1			
				GRIP R SIDE	1-F3	102	10
(G)				GROMMET	1-E6	84	17
				GROMMET, AIR CLEANER CASE	1-E5	83	17
	1-E4	80	4]	1-E6	85	20
	1-011	46	1	1	1-F3	102	8
ASKET KIT B	1-011	47	1	GROMMET, RADIATOR	1-F7	111	18
ASKET SET	1-C9	43	1	GROMMET WIRE	1-F5	107	16
	1- B 8	17	2	GUARD, WIRE	1-F5	107	17
	1-011	47	3			11	8
ASKET, BASE	1-F5	106			1-85		
			5		1-85	11	14
ASKET CONNECTING CAP	1-07	39	21	GUIDE COMP A CAM CHAIN	1-85	11	6
	1-011		7	GUIDE CABLE	1-D6	61	1
ASKET CYLINDER HEAD	1-B1	3	7	GUIDE, CLUTCH OUTEP	1-B6	13	3
	1-B3	6	6	GUIDE DRIVE CHAIN	1~B9	19	3
	1-011	46	2	GUIDE FR FENDER CABLE	1-08	65	1
ASKET, DRAIN PLUG	1-B12		20	GUIDE RING	1-05	35	17
	1-012	48	20	GUIDE VALVE			
ASKET, DRAIN VALVE				INTE THE	1-81	3	1
	1-F7	110	2		1-83	6	1
ASKET, EX PIPE	1-011	46	4				
ASKET, FR. SHOCK DRAIN VALVE	1-E10	92 68	2 58				

GRID

1-I 2

COCD TOT TON	DEG	JUR.	141	ION INDEX								ION INDEX			
ESCRIPTION	GRID	PAGE	REF	DESCRIPTION	GRID	PAGE	REF	DESCRIPTION	GRID		REF.	DESCRIPTION	GRID	PAGE	E RE
(H)				(L)				LEVER SET A. LINK	1-08	4 C	1	PACKING AIR CLEANER CASE	1-E9	90) 8
								LEVER CHOKE	1-D3	54	4	PACKING ELEMENT	1-E9	90	6
ANDLE EYE WRENCH 12MM	1-F10			JET MAIN	1-010			LEVER, FUEL VALVE	1-E4	80	2	PACKING. PISTON CASE	1-D9	66	16
ARNESS WIRE	1-F6	108	13	JET MAIN #112	1-010		22	LIGHT ASSY LICENSE	1-F5	106	6	PAD COMP FR	1-D11	70	1
	1-F8	109	13	JET MAIN #128	1-610			LINK SET A. STARTER	1-C8	40	2	PAD COMP RR	1-E2	76	
EAD COMP FR CYLINDER	1 - B 1	3	2		1-010		22	LINK SET B STARTER	1-C8	40	5	PAN, OIL	1-B11	23	
EAD COMP RR CYLINDER	1-B3	6	4		1-010		23	LINK SET C STARTER	1-C8	40	9	PANEL ELECTRIC	1-E8	88	20
EADLIGHT ASSY	1 - D 1	50	1	JET SECONDARY MAIN	1-010		23	LINK TORQUE	1 – E 2	76	12	PEDAL ASSY GEARSHIFT	1-E11	94	
EADLIGHT UNIT	1 - D 1	50	3	JET SLOW #38	1-010	45	24	LOCK ASSY SEAT	1-E5	83	9	PEDAL COMP GEARSHIFT	1-E11	94	4
OLDER A CAMSHAFT	1-81	3	3	TNIOL	1-C8	41	24					PEDAL COMP RE BRAKE	1-E11	94	
	1-83	6	2		1 - C8	41	25					PIECE CLUTCH JOINT	1-B6	13	12
GLDER ASSY A CAM CHAIN				JOINT SET A FUEL	1-C8	40	6	(M)				PIECE DIL LOCK	1-D9	67	20
ENSIONER	1-B5	11	11	JOINT SET B FUEL	·-C8	40	:3						1-D9	67	2
OLDER ASSY B CAM CHAIN				JOINT SET C FUEL	1-08	40	4	MAINSHAFT	1-C5	34	1	PIN A, TINSIONER ARM	1-B5		1
ENSIONER	1-B5	11	-	JOINT SET D FUEL	1-08	40	12	METAL, BUSH	1-F2	100	6	PIN BRAKE ROD	1-E1	74	14
OLDER ASSY HELMET		102	9	JOINT SET E FUEL	1-C8	40	7	METER ASSY COMBINATION	1-D1	51	2	PIN DOWEL 12X20	1-B2		23
OLDER B CANSHAFT	1-81	3	4	JOINT BRAKE ROD	1-E1	74	15	METER ASSY FUEL	1-D1	51	7		1-83		19
	1-B3	6	3	JOINT EX PIPE	1-E10	92	1	METER ASSY . TEMPERATURE	1-D1	51	8	PIN DOWEL 8X14	1-82	4	-
OLDER SET BRUSH	1-811	22	5	JOINT FUEL TUBE	1-E7	87	8	MIRROR L	1-D3	55	13		1-83	7	
OLDER BOOT	1-D9	67	33	JOINT L AIR	1-D9	67	52	MIRROR R	1-D3				1-86	12	
OLDER FR LET NEEDLE	1-C10	44	17	JOINT RR GRIP	1-E5	83	15	MOTER ASSY FAN	1-F7	110	8		1-810		2
OLDER FR SHOCK AXLE	1-D9	67	48	JOINT THREE WAY	1-F12		12		1-F7	-	10		1-812		
OLDER GREASE	1-D8	64	7	JOINT TUBE	1-F1	98	1	MOTOR ASSY STARTER	1-811		1		1-012	24	
	1-D9	67	27		1-F7	111		MOULDING WIND SCREEN	1-61 1-F11		9	PIN DOWEL 8X8	1-87	15	
OLDER L STEP	1-211	95	4	COINT TWO WAY	1-D4	56	5	MUFFLER COMP L	1-E10						
OLDE' MASTER CYLINDER	1-D4	57	10			00		MUFFLER COMP R	1-E10			PIN, HANGER	1-D11		2
	1-D5	58	10						1-610	92	5		1-E2	77	
OLDER R STEP	1-E11	95	1	(K)								PIN KNOCK	1 - C 8	41	
OLDER RR JET HEEDLE	1-010		18	(R)								PIN KNOCK 8X14	1-B12		
OLDER STRAINER	1-E8	88	2:	FT SET	1 06	C 1	2	(N)				PIN LOCK 10MM	1-E2	77	-
OOK FUEL HOSE	1-E7	87	2.	KEY BLANK	1-D6	61	2					PIN LOCK 6MM	1-B5		2
DOK SEAT CATCH	1-65	82	-		1-D6	61		NEEDLE FR JET	1-010			PIN LOCK 8MM	1-85	11	2
IORN COMP	1-D8		8	KEY WOODRUFF	1 C4	33	11		1-C10			PIN. PARALLEL	1-D9	67	3
USE A. RADIATOR		64 111	2	KNOB TRIP METER	1-D1	51	4	NEEDLE JET	1-010		15	PIN PISTON	1-B7	15	
IOSE A WATER			27					NEEDLE RR JET	1-010			1	1-C3	31	:
OSE B. FR. BRAKE	1-C7	38	13					NET COMP. AIR CLEANER BASE	1-E9	90	10	PIN, PISTON 10X33	1-B7	15	
	-D4	56	4	(L)								PIN. SCREEN SETTING	1-F11	119	12
OSE B. RADIATOR	1-F7		28									PIN, SHIFT RETURN SPRING	1-C6	37	19
DSE B WATER	1-07	38	16	LABEL ALCESSORIES & LOADING				(0)				PIN, SPECIAL LOCK, 6MM	1-B5	11	2
OSE COMP , RR SHOCK	1-F2	100	5	CAUTION	1-F3							PIN SPLIT, 1 6X15	1-E1	75	2:
OSE CONNECTING	1 - C 7	38	4	LABEL BATTERY CAUTION	1-E6	85	24	O RING 13X2 5	1-C7	39	25		1-E12	96	19
OSE DRAIN	1-51	98	9	LABEL, BREAK-IN CAUTION	1-D2	52	17	OIL SFAL, 12 5X25X8	1-01	27	13	PIN, SPLIT, 1 6X25	1-E1	75	23
OSE FUEL 5 3X350	1-E8	88	28	LABEL, DRIVE CAUTION	1-E4	81	14	OIL SEAL 14X24X6	1-C1	27	14		1-E12		
OSE FUEL 5 3X380	1-E8	58	29	LABEL, DRIVE CHAIN CAUTION	1-F1	99	15	DIL SEAL, 34X62 2X7	1-E3		20	PIN SPLIT, 2 0X18	1-E2		25
OSE L FR BRAKE	1-D4	56	2	LABEL, FR FORK CAUTION	1-E4	81	13	DIL SEAL 40X58X9	1-B10			PIN. SPLIT. 2 0X20	1-E2	77	
OSE. MASTER CYLINDER OIL	1 - E 1	74	7	LABEL FR SHOCK	1-D9	67	41	DIL SEAL, 40X62X6	1-B10		22	PIN, SPLIT, 2 0X22	1-E2	77	
OSE R FR BRAKE	1-D4	56	3	LABEL, HELMET HOLDER	1-F3	103	14	OIL SEAL 65X80X10 5	1-F2		-	PIN, SPLIT, 2 0X25	1-B12		2
OSE RADIATOR	1-F7	111	29	LABEL, L FUEL TANK	1-62	125	3	OIL SEAL, 8X18X5	1-B10		23		1-E2	77	
OSE RA BRAKE	1 - E 1	74	1	LABEL R FUEL TANK	1-G2	125	2	OIL SEAL 8X25X8	1-B10			PIN. SPLIT, 2.0X32	1-B12		
•				LABEL, RADIATOR CAUTION	1-E6	85	25	OIL-SEAL, 24X34X5 5	1-F1	99	23	1. 1. 1. 1. 1. 1. 1. 1. 1. 1. 1. 1. 1. 1	1-E2	77	
				LABEL RESERVE TANK	1-F7		42	OPEN END WRENCH. 10X12	1-F10		-	PIN, SPLIT, 2 0X35	1-B12		
(1)				LABEL RR COWL	1-G2			OPEN END WRENCH, 14X17	1-F10			1.14, 01011, 2.0430			-
				LABEL RR CUSHIGN CAUTION	1-F9			ORIFICE, OIL CONTROL	1-89			DIN COLIT O EVOE	1-E2		
NNER ONE WAY CLUTCH	1-B6	13	6	LABEL TIRE CAUTION	1-F1		14	ORIFICE, PLATE				PIN SPLIT 2 5X25	1-E12		
NSULATOR B CARBURETOR	1-B1	3	Ŗ	LABEL UNDER COWL	1-G2			OUTER COMP CLUTCH	1-05	35		PIN SPLIT 2 5X30	1-E12		
	1-B3	6	7	LABEL WIND SCREEN	1-62		5 4		1-86	13		PIN, STEP BAR JOINT	1-E11		1
NSULATOR CARBURETOR	1-81	3	8	LABEL, WIND SCREEN CAUTION				OUTER COMP . STARTING CLUTCH	1-81	15	5	PIN. 8X43.2	. 1-85		1
	1-B3	6	7	LENS COMP , TURN SIGNAL	1-F11							PIPE A, OIL PATH	1-B1	3	
		U	1	LENS LICENSE	1-F4								1-83	6	
					. 1-F5			(P)				PIPE A, WATER	1-C7		1
				LEVER COMP , L HANDLEBAR	1-D5	59						PIPE ASSY _ CLUTCH.	1 - D5	58	1
					1-D4		16	PACKING, AIR CLEANER BASE	1-E9			PIPE B. OIL PATH			

GRID

1-I 3

				ION INDEX								ION INDEX			
DESCRIPTION	GRID	PAGE	REF.	DESCRIPTION	GRID	PAGE	REF.	DESCRIPTION	GRID	PAGE	REF.	DESCRIPTION	GRID	PAGE	REF
PIPE B WATER	1-07		14	PROTECTOR RR EX PIPE	1-E10		4	RUBBER, AIR CLEANER CASE				SHAFT COMP _ GEARSHIFT FORK	1-C6	36	4
PIPE COMP L FR SHOCK	1-D9	67		PUMP ASSY FUEL	1-E7		1		-E6			SHAFT, SHIFT DRUM STOPPER			
PIPE COMP , R FR SHOCK	1-D9	66		PUMP ASSY OIL	1-B11		3		1-F)1		Ì	PIVOT	1-C6	37	13
PIPE COMP SEAT	1~D9	67		PUMP COMP WATER	1-89	19	7		1-E6	85		SHAFT, SHOCK ARM UPPER	1-F2	100	8
PIPE CONNECTING	1-07	38	7						1-E6	-	15	SHAFT, VALVE ROCKER ARM	1-B4	8	7
PIPE L HANDLEBAR	1-D6	61	10						1-F7		12	SHIM, DAMPING	1-D12	72	10
PIPELL RR FX	1-E10			(R)					1-F12	121	5	SHOCK ABSORBER ASSY L FR	1 · D9	67	42
PIPE MAIN STAND PIVOT	1-E12		3						1-E5	82	4	SHOCK ABSORBER ASSY R FH	1-D9	66	1
PIPE OIL	1-811	23	11	RADIATOR COMP	1 F 7	110	1		1-02	52	16	SHOCK ABSORBER ASSY RR	1-F2	100	2
PIPE, OIL STRAINER	1-811	23	6		1 - F 7	110	14	RUBBER FR FENDER MOLTING	1-F5	107	15	SHROUD COMP L	1-F7	110	5
PIPE R HANDLEBAP	1-D6	61	8	RECTIFIER ASSY	1-F6	108	2	RUBBER, FUEL PUMP MOUNTING	1-E7	87	2	SHROUD COMP P	1-F7	110	4
PIPE R RR EX	1-E10	92	6	RECTIFIER ASSY REGULATE	1-E7	87	14	RUBBER, FUEL TANK FR	1-F11	118	2	SLEEVE	1-D9	67	43
PIPE SEAT	1-D9	67	47	REFLECTOR FR REFLEX	1-F7	111	37	RUBBER FUEL TANK RR	1-E4	81	7		1-D11	70	11
PIPE, THROTTLE GRIP	1-D3	55	8	REFLECTOR REFLEX	1-F3	102	3	RUBBER, FUEL TANK SIDE	1-E4	80	6		1-E2	27	15
PIPE WATER OUTLET CONNECTING	1-C7	38	5	REFLECTOR, RR REFLEX	1-F5	106	12		1-F8	113	2	SLEEVE FR CALIPER BRACKET	1-D11		23
PISTON	1-03	31	2	RELAY COMP MAIN	1-E7	87	15		1-E5		12	SLEEVE RR AXLE	1-E3	78	8
	1-D9	67	25	RELAY COMP , TURN SIGNAL	1-E7	87	16		1-E5		14	SLEEVE AR WHEEL HUB	1-E3	78	7
	1-D11	70	- 1		1-E7	87	17	1	1-E6	84		SLEEVE, SHOCK PIPE	1-D9	66	15
	1-E2	76	4	RELAY. FUEL CUT	1-E7	87	13		1-01		5	SLIDER, CHAIN	1-F1	98	12
PISTON COMP VACUUM	1-010			RETAINER, BRACKET	1-011		12	1	1-81	2	5	SEIDEN, CHAIN	1-F1	98	13
PISTON SET. CLUTCH MASTER	1 010		1.4	RETAINER, GEAR BOX	1-D12		7					SOCKET COMP COMBINATION	1-D1	51	9
CYLINDER	1-D5	5.2	4	RETAINER RR BRACKET	1-E2		8	RUBBER NUMBER BRACKET CUSHION							3
PISTON SET MASTER CYLINDER	1-E1			RETAINER, VALVE SPRING	1-84	8	12			107		SOCKET COMP TURN SIGNAL	1-F4	104	-
PISTON SLAVE CYLINDER	1-89			RING B. STOPPER	1-84 1-F2			1 -	1-F8	113	3		1-F4	104	7
PLATE					. –		10	RUBSER PROTECTOR UNDER					1-F4	104	11
CATE	1-D11			RING SET PISTON	1-C2	29	1		1-F11					104	13
	1-E2				1-C3	31	1		1-E5	-	11	SPACER, FR SHOCK	1-D6	61	9
PLATE A DRUM SETTING	1-C6	36	8	RING BACK UP	1-09	66	12		1-E5	83		SPANNER 8	1-F10		9
PLATE A THRUST 1 45MM	1-C5	35	19		1 - F 2	101	15		1-F7			SPARK UNIT	1-F3		1
PLATE ASSY FUJE	1-D6	61	6	RING DAMPER	1-05	35	18		1-F7		16		1-F3	102	2
PLATE B. CLUTCH	1-B6	13	9	RING. MOUNTING	1-D1	50	8	RUBBER, RADIATOR UPPER COVER			31	SPEEDOMETER ASSY	1-D1	51	3
PLATE B DRUM SETTING	1-C6	36	9		1-D1	50	9		1-F11		6	SPINDLE COMP GEARSHIFT	1-C6	37	16
PLATE B STEP	1 2 1		9	RING PISTON	1-D9	67	26		1-F11	119	11	SPRING	1-C9	43	11
PLATE SET STAY	1-C8	40		RING, RETAINING	1-D1	50	2	RUBPER, SEAT STOPPER	1-E5	82	6		1-09	43	12
PLATE SET VALVE	1-C9	43	7	FING SEAL	1-811	22	6	RUBBER. SHIFT PEDAL	1-E:1	94	2	SPRING ADJUSTING	1-D1	50	6
PLATE, BEARING SETTING	1 C5	34	2	RING, STOPPER	1-09	66	8	RUBBER, STAND	1-E12	97	6	SPRING ADJUSTING SPRING, BRAKE PEDAL	1-E11	94	10
PLATE, CLUTCH LIFTER .	1-B6	13	11		1-D9	66	9	RUBBER STEP	1-E11	95	7	SPRING BRUSH		22	3
PLATE CLUTCH PRESSURE	1-86	13	10		1-D10	68	60	RUBBER, STOPPER	1-D9	67	30	SPRING, CLICK		67	23
PLATE, DIAPHRAGM	1-D4	57	11	ROD ASSY A CONNECTING	1-C3	31	4	RUBSER. TAILLIGHT CUSHION.	1-F5	107	18	SPRING, CLUTCH		13	14
	1-D5	58	11		1-C3	31	6	RUBBER, TAILLIGHT MOUNTING	1-E4	81	11	SPRING, ELEMENT SETTING		90	7
	1-E1	74	12	ROD ASSY B, CONNECTING	1 C3	31	4					SPRING FR. SHOCK		66	2
PLATE, DRUM CAM.	1-C6	36	7		1-C3	31	6					SPRING, FR VACUUM PISTON		43	_
PLATE, ENGINE HANGER CENTER	1-F8	113	10	ROD ASSY C. CONNECTING	1-C3	31	4	(\$)				SPRING, FUEL TUBE COVER		87	4
PLATE HEAT GUARD	1-F8	113	1		1-C3	31	6					SPRING, GEARSHIFT ARM		37	
PLATE DIL SEPARATE	1-01	26	3	ROD ASSY D CONNECTING	1-C3	31	4	SCREEN, WIND	1-F11	119	10	SPRING, GEARSHIFT RETURN		37	
PLATE, SEAT LOCK	1-E5	82	5		1-C3	31	6		1-09	67	•	SPRING, LOCK KEY SETTING		82	
PLATE SETTING	1-C8	40		ROD ASSY E. CONNECTING	1-C3	31	4		1-E9	90	8	SPRING, MAIN STAND		97	2
PLATE SPRING JOINT	1-D9	66	5		1-C3	31	6		1-D11		19	SPRING, NEUTRAL STOPPER		37	-
PLATE, SPRING SETTING	1-B6	13		ROD ASSY . SHOCK CONNECTING	1-F2		16	1	1-E2	76	9	SPRING, OIL LOCK VALVE		66	-
PLATE, TOOL SETTING	1-F3		6	ROD COMP . PUSH.	1-E1		10	ſ	1-F6	108	3	SPRING, PAD	1-D11		
PLIERS 135MM	1-F10			ROD SET A. STARTER LINK	1-C8	40	3	4	1-B4		-	SPRING, PAD			
	1-E9			ROD SET B. STARTER LINK	1-C8	-				8	1		1-E2	76	
PLUG SPARK	1-B2		24	ROD ADJUSTING					1-011		1	SPRING PISTON	. 1-D9	66	
					1-D9		22		1-07	39		SPRING REBOUND			11
PROTECTOR	1-B3		20	ROD CLUTCH LIFTER	1-B6		15		1-012	-		SPRING, RR. VACUUM PISTON	1-09		10
NUTERIUN	1-D4	56		ROD, PUSH	1-05	58	2		1-E5	82	1	SPRING, SHIFT DRUM STOPPER	1-C6		14
	1-D5	58		ROLLER, 15X13	1-88	6			1-D9		7	SPRING, SIDE STAND	1-E12	97	
PROTECTOR COMP HEAT	1-E9	90		ROLLER, 4X13 8	1-C6	37			1-84		13	SPRING, SLAVE CYLINDER.	1~89	19	12
PROTECTOR, RADIATOR		119		ROLLER, 6X15	1-B8		21	SEAT, VALVE SPRING INNER.	1-B4	8	14	SPRING, STARTER CLUTCH ROLLER		15	6
PROTECTOR, RADIATOR HOSE A		111			1-88	17	6	SENDING UNIT, WATER				SPRING, STEP RETURN	. 1-E11	95	2
PROTECTOR, RADIATOR HOSE B.	1-F7			ROTOR, NEUTRAL SWITCH	1-88	17	10	TEMPERATURE	1-C7	38	17	SPRING, STOP SWITCH			7
PROTECTOR, RADIATOR HOSE C.	1-F7	111	35	RUBBER A. STAND STOPPER	. 1-E10	93	25	SENSOR STOP & TAILLIGHT				SPRING, TENSIONER		10	
								1							

GRID 1-I 4

DESCRIPTION	DESCRIPT GRID PAGE REF.	ION INDEX	GRID PAGE REF.	DESCRIPTION	DESCRIPTION INDEX	GRID PAGE REF.
SPRING VALVE INNER	1-B4 8 11	(T)		(V)		
SPRING, VALVE OUTER	1-B4 8 10					
SPROCKET COMP FINAL DRIVEN	1-E3 78 2	TACHOMETER ASSY	1-01 51 6	VALVE ASSY . FUEL	1-E4 80 1	
SPROCKET, CAM	1-B5 10 1	TAILLIGHT UNIT	1-F5 106 2	VALVE ASSY RELIEF	'-B11 23 9	
SPROCKET, DRIVE	1 C5 35 16		1-F5 106 3	VALVE COMP , AIR	1-F2 100 1	
SPROCKET, OIL PUMP DAIVE	1-86 13 1	TANK COMP FUEL	1-E4 80 5	VALVE COMP PURGE CONTRO	1-F12 121 9	
SPROCKET, OIL PUMP DRIVEN	1-B11 23 4	TANK SET FUEL	1-E4 80 5	VALVE SET FLOAT	'-C9 43 2	
STABILIZER FR SHOCK	1-D9 67 53	TANK RESERVE	I-F7 111 19	VALVE SET STARTER	1-C9 43 8	
STAND COMP MAIN	1-E12 97 1	TANK STORAGE	1-E9 90 16	VALVE DRAIN	1-F7 110 3	
STATOR COMP	1~88 17 7	TENSIONER CAM CHAIN	1-B5 10 5	VALVE EX	1-B4 8 9	
STAY A, IGNITION COLL	1-F6 108 6		1-B5 11 5	VALVE IN	1-B4 8 8	
STAY A PULSE GENERATOR	1 B7 15 10	TERMINAL SET BRUSH	1-B11 22 2	VALVE GIL LOCK	1-D9 66 4	
STAY B IGNITION COLL	1-F6 108 7	THE RMOSTAT	1-C7 38 1	VALVE ONE WAY	1-F12 121 7	
STAY B, PULSE GENERATOR STAY, FAIRING	1-B7 15 11 1-F11 118 (THERMOSWITCH ASSY	1-F7 111 40	VALVE RIM	1-D12 72 2	
STAT PATAING	1-D8 64 1	THREAD B STEERING HEAD UPPER THREAD COMP STEERING HEAD	1-D8 64 9		1-E3 78 14	
STAY RADIATOR LOWER	1-57 111 30	TOP	1-D8 64 6	VISOR, METER	1-D2 52 15	
STAY S ORAGE TANK	1-E9 91 17	TIRE ASSY FR	1-D12 72 8			
STAY, TURN SIGNAL	1-F4 104 14	TIRE ASSY RR	1-E3 78 13	(W)		
STEM COMP STEERING	1-D8 64 3	TOOL SET	1-F10 116 1	(")		
STEP ASS / L MAIN	1-E11 95 11	TOP COMP	1-C9 45 13	WEIGHT BALANCE	1-D12 72 1	
	1-E12 96 11		1-C10 44 13		1-E3 78 12	
STEP ASSY R MAIN	1-E11 95 5	TUBE	1-C8 41 22	WHEEL COMP FR	1-D12 72 6	
STOPPER, CHAIN ADJUSTER	1 F1 93 11		1 C8 41 27	WHEEL COMP RR	1-E3 78 11	
STRAINER COMP FUEL	1-E7 87 5	TUBE A BREATHER	1-C1 26 2	WIRE COMP LICENSE LIGHT	1-F5 106 9	
STRAINER, DIL	1-8:1 23 7	TUBE B BREATHER	1-B9 19 5	WIPE COMP TAILLIGHT	1-F5 106 4	
STRIPE FR COWL	1-51 127 16	TUBE AIR CLEANER BREATHER	1-E9 90 14	WRENCH EYE 10X12	1-F10 116 8	
	1-G3 127 17	TUBE, AIR VENT	1-C8 41 28	WRENCH EYE 22MM	1-F10 116 17	
STRIPE, FUEL TANK	1-G2 125 1	TUBE BATTERY	1-E6 84 13	WRENCH EYE 27MM	1-F10 117 18	
STRIPE L +R COWL	1-G3 127 17	TUBE BREATHER DRAIN	1-E9 90 13	WRENCH HEX 5MM	1-F10 116 6	
STRIPE L FR COWL INNER	1-G3 127 15	TUBE CHARGE	1-F12 121 4	WRENCH HEX 6MM	1-F10 116 5	
STRIPE L S'DE COVER	1-G3 127 12	TUBE DRAIN	1-F12 121 8	WRENCH HEX BMM	1-F10 116 7	
	1-G3 127 13	TUBE FUEL	1-E7 87 7	WRENCH PLUG	1-F10 116 4	
STRIPE R FR COWL	1-G3 127 16	TUBE FUEL 3 5X180	1-08 41 34			
STRIPE, R FR COWL INNER	1-33 127 17 1-63 127 14	TUBE, FUEL, 3 5X210 TUBE, FUEL 3 5X70	1-C8 41 35			
STRIPE, R SIDE COVER	1-62 125 10	TUBE, FUEL 3.5X80	1-C8 41 32 1-C8 41 33			
office, to office outen	1-G3 127 11	TUBE, FUEL, 7 3X235	1-E7 87 6			
STRIPE, RR COWL	1-G2 125 7	TUBE, JOINT	1-F12 121 3			
SUB FRAME COMP	1-F8 113 8	TUBE, LEVEL	1-F7 111 20			
SUSPENSION, FUEL CUT RELAY	1-E7 87 14	TUBE OUTER VENT	1-E9 90 1			
SUSPENSION, PURGE CONTROL		TUBE, OVER FLOW	1-F7 111 23			
VALVE	1-F12 121 11		1-F7 111 24			
SUSPENSION TURN SIGNAL RELAY	1-E7 87 18	TUBE . PURGE	1-F12 121 10			
	1-EB 88 19	TUBE, SCREW	1-D1 50 4			
SWINGARM ASSY RR	1-F1 98 10	TUBE TENSIONER SPRING	1-85 11 9			
SWITCH ASSY CLUTCH	1-D5 38 6	TUBE, VINYL. 17 5X.0 5X70	1-E12 97 13			
SWITCH ASSY COMBINATION &		TUBE, 3 5X250	1-G1 122 17			
LOCK	1-06 61 3	TUBE, 3 5X350	1-G1 122 18			
SWITCH ASSY FR STOP	1-D4 56 1	TUBE 3 5X50	1-F12 121 16			
SWITCH ASSY NEUTRAL	1-B8 17 9	TUBE, 3 5X600	1-G1 122 19			
SWITCH ASSY OIL PRESSURE	1-C1 26 6	TUBE 8X650	1-G1 122 20			
SWITCH ASSY RR STOP SWITCH ASSY STARTER MAGNETIC	1-E11 94 6	TURN SIGNAL ASSY L FR	1-F4 104 6			
-		TURN SIGNAL ASSY L RR	1-F4 104 12			
SWITCH ASSY STARTER KILL SWITCH ASSY FURN SIGNAL	1-D3 54 6 1-D3 54 7	TURN SIGNAL ASSY R FR	1-F4 104 1			
UNITED ADDI _ TORNE STONAL	1-D3 54 7 1-D3 55 7	TURN SIGNAL ASSY . P RR	1-F4 104 9			
	105 35 /					
1						
L				L		
148			1-15			14

¢\$

GRID 1-I 5